# **INVESTMENT'Z INSIGHT**

**Monthly Investment Update March 2018** 

# Index

EQUITY FUNDS	
. ,	
. ,	
• •	I
. ,	
. ,	
	8
	n Fund9
	10
	l
. ,	
. ,	
• •	
. ,	
. , .	Fund
. ,	
. ,	
Premier Equity Gain Fund	
Pure Equity Fund	
Pure Stock Fund II	
HYBRID FUNDS	
Asset Allocation Fund	
	nd
DEBT FUNDS	
· ·	
Premier Debt Fund	
LIQUID FUNDS	
Liquid Fund	
•	42
GUARANTEE FUNDS	
	45

# Index

GUARANTEE FUNDS	
Growth Plus Fund I	
Growth Plus Fund II	
Assured Return Fund	
Guaranteed Bond Fund	
Shield Plus Fund- IV	
Pension Builder Fund	
Balanced Equity Fund	
Builder Bond Fund	
DISCONTINUED FUNDS	
Discontinued Pension Policy	y Fund59
Discontinued Life Policy Fur	

**Bajaj Allianz Life Insurance Company Ltd** 

## **Fund Performance Summary**

Asset Class	Asset Allocation Funds	Cash Funds	Debt Funds	Equity Funds Large Cap	Equity Funds Mid Cap	Index Funds	Ethical Funds
Equity Shares	59.85%	0.00%	0.00%	85.78%	86.38%	97.51%	82.85%
Money Market Instruments	8.73%	100.00%	2.55%	6.90%	13.62%	2.39%	17.15%
Fixed Deposits	0.70%	0.00%	1.52%	0.15%	0.00%	0.09%	0.00%
Non Convertible Debentures	12.02%	0.00%	43.81%	0.00%	0.00%	0.00%	0.00%
Govt Securities	18.70%	0.00%	52.12%	0.00%	0.00%	0.00%	0.00%
Equity ETF	0.00%	0.00%	0.00%	7.17%	0.00%	0.00%	0.00%
Grand Total	100.00%	100.00%	100.00%	100.00%	100.00%	100.00%	100.00%

				Absolute	e Return				CAGR	Return	
Туре	FUND NAMES	SFIN Code	1 Month	3 month	6 month	1 Year	2 Year	3 Year	5 Year	Returns since Inception CAGR	Inception Date
Asset Allocation Fund	Asset Allocation Fund	ULIF04528/09/07ASSETALL0C116	-1.39%	-2.54%	2.48%	8.13%	12.20%	6.83%	13.60%	10.01%	01-0ct-07
Asset Allocation Fund	Asset Allocation Fund II	ULIF07205/12/13ASSETALL02116	-1.16%	-2.07%	2.91%	8.58%	12.55%	6.81%	-	11.68%	31-Mar-14
Asset Allocation Fund	Asset Allocation Pension Fund	ULIF04628/01/08ASALLOCPEN116	-1.28%	-2.34%	2.81%	8.45%	12.65%	7.08%	14.13%	10.01%	27-Jan-08
	Benchmark										
Cash Fund	Cash Fund	ULIF00215/01/04CASHFUNDLI116	0.33%	0.93%	1.84%	3.73%	4.46%	5.07%	5.75%	5.98%	15-Jan-04
Cash Fund	Cash Plus Fund	ULIF01023/07/04CASHPLUSFU116	0.49%	1.39%	2.78%	5.69%	6.57%	7.15%	7.79%	7.98%	23-Jul-04
Cash Fund	Cash Plus Pension Fund	ULIF01618/11/04CASHPLUPEN116	0.48%	1.36%	2.78%	5.60%	6.49%	7.03%	7.72%	8.22%	18-Nov-04
Cash Fund	Liquid Fund	ULIF02510/07/06LIQUIDFUND116	0.46%	1.31%	2.64%	5.35%	6.25%	6.82%	7.52%	8.17%	10-Jul-06
Cash Fund	Liquid Pension Fund	ULIF04124/07/06LIQPENFUND116	0.45%	1.28%	2.60%	5.27%	6.12%	6.69%	7.38%	8.20%	24-Jul-06
	Crisil Liquid Fund Index		0.72%	1.80%	3.43%	6.84%	6.98%	7.33%	8.10%		
Debt Fund	Debt Fund	ULIF00415/01/04DEBTFUNDLI116	1.51%	0.88%	0.00%	2.39%	5.36%	5.27%	6.47%	6.10%	15-Jan-04
Debt Fund	Debt Plus Fund	ULIF00923/07/04DEBTPLUSFU116	1.69%	1.54%	1.22%	5.06%	7.07%	6.76%	8.12%	8.00%	23-Jul-04
Debt Fund	Debt Plus Pension Fund	ULIF01518/11/04DEBTPLUPEN116	1.60%	1.27%	0.76%	4.59%	8.49%	7.91%	8.91%	8.81%	18-Nov-04
Debt Fund	Premier Debt Fund	ULIF02317/12/05PRERDEBTFU116	1.60%	0.91%	0.20%	2.50%	5.37%	5.35%	6.64%	7.22%	17-Dec-05
Debt Fund	Life Long Gain Fund	ULIF01123/07/04LIFELOGAIN116	1.31%	0.65%	-0.46%	2.16%	5.20%	5.32%	5.87%	5.21%	23-Jul-04
Debt Fund	Bond Fund	ULIF02610/07/06BONDFUNDLI116	1.77%	1.05%	0.59%	4.56%	7.74%	7.51%	8.54%	8.88%	10-Jul-06
Debt Fund	Premier Bond Fund	ULIF02821/07/06PREMIRBOND116	1.62%	0.72%	-0.05%	1.99%	4.68%	4.70%	5.93%	6.63%	21-Jul-06
Debt Fund	Bond Pension Fund	ULIF03524/07/06B0NDPENFUN116	1.76%	1.25%	0.88%	4.11%	6.25%	6.18%	7.86%	8.86%	24-Jul-06
	Crisil Composite Bond Fund Index		2.13%	1.17%	0.65%	5.11%	8.06%	8.11%	8.61%		
Large Cap Fund	Equity Gain Fund	ULIF00523/07/04EQGAINFUND116	-3.21%	-4.25%	3.77%	10.99%	16.05%	6.85%	16.62%	16.18%	23-Jul-04
Large Cap Fund	Equity Plus Fund	ULIF00723/07/04EQPLUSFUND116	-3.12%	-3.91%	4.80%	12.38%	17.80%	8.82%	16.83%	17.26%	23-Jul-04
Large Cap Fund	Equity Plus Pension Fund	ULIF01218/11/04EQUPLUSPEN116	-3.06%	-4.09%	4.44%	12.78%	17.88%	8.40%	16.80%	18.25%	18-Nov-04
Large Cap Fund	Premier Equity Gain Fund	ULIF02217/12/05PREREQGAIN116	-3.17%	-4.32%	4.00%	11.88%	17.00%	7.57%	15.84%	13.84%	17-Dec-05
Large Cap Fund	Equity Growth Fund	ULIF02924/07/06EQGROWFUND116	-3.12%	-3.66%	4.45%	12.19%	17.00%	8.01%	16.41%	12.29%	24-Jul-06
Large Cap Fund	Equity Growth Fund II	ULIF05106/01/10EQTYGROW02116	-3.18%	-3.26%	5.39%	13.29%	17.89%	8.97%	17.45%	14.52%	06-Jan-10
Large Cap Fund	Premier Equity Growth Fund	ULIF03824/07/06PREMEQGROW116	-2.93%	-4.95%	3.61%	10.81%	16.24%	6.99%	15.17%	11.80%	24-Jul-06
Large Cap Fund	Equity Growth Pension Fund	ULIF03624/07/06EQTYGROPEN116	-3.18%	-4.33%	4.47%	13.04%	18.30%	8.63%	17.04%	13.64%	24-Jul-06
	Nifty 50 Index		-3.61%	-3.96%	3.32%	10.25%	14.32%	6.00%	12.21%		
Mid Cap Fund	Equity Midcap Fund	ULIF01709/03/05EQUMIDFUND116	-4.11%	-7.04%	4.91%	14.59%	24.17%	13.20%	20.31%	15.95%	09-Mar-05
Mid Cap Fund	Equity Midcap Plus Fund	ULIF01809/03/05EQUMIDPLUS116	-3.97%	-7.16%	5.07%	15.52%	25.58%	14.66%	22.56%	19.06%	09-Mar-05
Mid Cap Fund	Equity Midcap Pension Fund	ULIF01909/03/05EQUMIDCPEN116	-4.23%	-7.44%	5.00%	15.22%	25.17%	14.33%	25.52%	21.19%	09-Mar-05
Mid Cap Fund	Accelerator Mid Cap Fund	ULIF03124/07/06ACCEMIDCAP116	-3.92%	-6.74%	5.10%	15.33%	26.91%	15.65%	24.78%	16.46%	24-Jul-06
Mid Cap Fund	Accelerator Mid Cap Fund II	ULIF05206/01/10ACCMIDCA02116	-3.80%	-6.50%	5.35%	16.16%	27.61%	16.25%	25.16%	16.03%	06-Jan-10
Mid Cap Fund	Accelerator Midcap Pension Fund	ULIF03324/07/06ACCEMIDPEN116	-4.22%	-7.33%	4.73%	15.06%	26.21%	15.03%	25.16%	17.18%	24-Jul-06
	NIfty Midcap 50 Index		-4.19%	-10.20%	6.14%	13.50%	24.68%	13.81%	20.80%		
Index Fund	Equity Fund	ULIF00315/01/04EQUITYFUND116	-3.85%	-5.34%	2.68%	7.97%	12.09%	4.29%	10.66%	10.69%	15-Jan-04
Index Fund	Equity Index Fund	ULIF00623/07/04EQINDEFUND116	-3.70%	-4.96%	3.47%	9.56%	13.72%	5.78%	12.18%	14.18%	23-Jul-04
Index Fund	Equity Index Pension Fund	ULIF01318/11/04EQINDEXPEN116	-3.69%	-4.88%	3.49%	9.53%	13.74%	5.87%	12.35%	13.55%	18-Nov-04
Index Fund	Premier Equity Fund	ULIF02117/12/05PRMREQFUND116	-3.88%	-5.34%	2.68%	7.90%	12.01%	4.24%	10.69%	9.72%	17-Dec-05
Index Fund	Equity Index Fund II	ULIF03024/07/06EQTYINDX02116	-3.87%	-4.81%	2.91%	8.69%	13.07%	5.05%	11.53%	10.26%	24-Jul-06
Index Fund	Premier Equity Index Fund	ULIF03924/07/06PREREQINDX116	-3.95%	-5.54%	2.31%	7.30%	11.35%	3.60%	9.88%	8.71%	24-Jul-06
Index Fund	Equity Index Pension Fund II	ULIF03724/07/06EQINDPEN02116	-3.78%	-4.99%	3.32%	9.21%	13.41%	5.51%	11.86%	10.35%	24-Jul-06
Index Fund	Blue Chip Equity Fund	ULIF06026/10/10BLUECHIPE0116	-3.66%	-4.93%	3.32%	9.21%	13.35%	5.46%	11.85%	7.56%	01-Nov-10
	Nifty 50 Index		-3.61%	-3.96%	3.32%	10.25%	14.32%	6.00%	12.21%		
Ethical Fund	Pure Equity Fund	ULIF02017/12/05PUREEQFUND116	-2.96%	-6.35%	4.50%	11.63%	16.69%	8.26%	19.69%	15.77%	17-Dec-05
Ethical Fund	Pure Stock Fund	ULIF02721/07/06PURESTKFUN116	-2.89%	-5.72%	5.58%	12.79%	17.21%	8.87%	20.32%	16.31%	21-Jul-06
Ethical Fund	Pure Stock Fund II	ULIF07709/01/2017PURSTKFUN2116	-2.81%	-5.33%	5.65%	-	-	-	-	6.91%	05-Jun-17
Ethical Fund	Pure Stock Pension Fund	ULIF04717/04/08PURESTKPEN116	-1.14%	-6.50%	2.86%	14.69%	16.00%	7.59%	19.29%	16.41%	17-Apr-08
	Nifty 50 Index		-3.61%	-3.96%	3.32%	10.25%	14.32%	6.00%	12.21%		
Others	Assured Return Fund	ULIF06127/01/11ASSRDRETRN116	1.28%	1.38%	1.40%	5.13%	7.07%	7.17%	7.64%	7.73%	28-Jan-11
Others	Balanced Equity Fund	ULIF07413/05/15BALEQTYFND116	0.27%	-0.34%	0.35%	3.57%	7.69%	-	-	7.84%	08-Mar-16
Others	Builder Bond Fund	ULIF07313/05/15BLDRBNDFND116	1.49%	0.90%	0.60%	3.29%	5.61%	-	-	6.01%	08-Mar-16
Others	i .		0.400/	1.050/	2.78%	5.63%	5.79%	4.13%	_	4.84%	09-Sep-15
Others	Discontinue Pension Policy Fund	ULIF07126/03/13DISCONPENS116	0.46%	1.35%	2.70/0	3.03/0	3.73/0	T. 13 /0		4.04/0	03-36h-13
	Discontinue Pension Policy Fund Discontinued Life Policy Fund	ULIF07126/03/13DISCONPENS116 ULIF07026/03/13DISCONLIFE116	0.46%	1.35%	2.80%	5.70%	6.07%	5.93%	-	5.80%	28-Jan-15

## **Fund Performance Summary**

				Absolute Return		CAGR Return					
Туре	FUND NAMES	SFIN Code	1 Month	3 month	6 month	1 Year	2 Year	3 Year	5 Year	Returns since Inception CAGR	Inception Date
Others	Growth Plus Fund II	ULIF05510/05/10GR0WPLUS02116	-3.71%	-5.00%	3.27%	8.93%	13.35%	5.48%	12.54%	7.04%	07-May-10
Others	Growth Plus Fund III	ULIF05926/10/10GR0WPLUS03116	-3.71%	-5.04%	3.25%	8.68%	13.43%	4.89%	17.86%	14.51%	01-Nov-10
Others	Guaranteed Bond Fund	ULIF06322/09/11GTEBONDFND116	1.14%	1.65%	2.24%	6.41%	7.92%	7.87%	8.27%	8.60%	05-Dec-11
Others	Max Gain Fund I	ULIF05017/12/09MAXGAINF01116	1.01%	1.14%	1.37%	4.06%	6.78%	3.48%	9.59%	7.68%	15-Dec-09
Others	Max Gain Fund II	ULIF05814/09/10MAXGAINF02116	-0.32%	-0.61%	3.55%	8.93%	10.20%	5.50%	10.47%	7.97%	14-Sep-10
Others	Pension Builder Fund	ULIF06908/02/13PENSIONBUI116	1.17%	0.97%	0.65%	3.67%	6.48%	6.62%	-	6.53%	01-Dec-14
Others	Shield Plus Fund I	ULIF05313/01/10SHIELDPL01116	0.72%	1.12%	2.45%	5.74%	8.28%	7.79%	9.01%	8.16%	12-Jan-10
Others	Shield Plus Fund II	ULIF05610/05/10SHIELDPL02116	0.65%	1.23%	2.80%	6.27%	8.45%	7.81%	9.39%	8.60%	07-May-10
Others	Shield Plus Fund III	ULIF05711/08/10SHIELDPL03116	0.98%	0.85%	1.45%	4.73%	7.87%	7.48%	9.03%	8.36%	09-Aug-10
Others	Shield Plus Fund IV	ULIF06220/04/11SHIELDPL04116	0.93%	1.03%	1.66%	5.15%	7.79%	7.19%	8.40%	8.38%	18-Apr-11
	Benchmark										

## **Accelerator Mid-Cap Fund**

#### **Fund Objective**

To achieve capital appreciation by investing in a diversified basket of mid cap stocks and large cap stocks.

#### **Portfolio Allocation**

	Stated (%)	Actual (%)
Equity*	60 - 100	91.13
-Large Cap Stocks		39.69
-Mid Cap Stocks		60.31
Bank deposits and money market instruments	0 - 40	9.02
Net Current Assets*		-0.15
Total		100.00

<sup>\*</sup>Net current asset represents net of receivables and payables for investments held. \* Minimum 50% allocation to mid cap stocks

#### **Portfolio**

Company/Issuer	Sector/Rating	Exposure (%)
Equity		91.13%
Yes Bank Limited	Financial and Insurance Activities	5.00%
MphasiS Limited	Computer Programming, Consultancy and Related Activities	4.28%
HCL Technologies Limited	Computer Programming, Consultancy and Related Activities	4.20%
Gayatri Projects Limited	Civil Engineering (Infra)	4.04%
MRF Limited	Manufacture of Rubber and Plastics Products	3.75%
L&T Finance Holdings Limited	Financial and Insurance Activities	3.01%
Sun TV Network Limited	Programming and Broadcasting Activities	2.63%
KSB Pumps Limited	Manufacture of Machinery and Equipment N.E.C.	2.52%
Johnson Controls - Hitachi Air Conditioning India Limited	Manufacture of Machinery and Equipment N.E.C.	2.46%
Jindal Steel & Power Limited	Manufacture of Basic Metals	2.44%
Others		56.80%
Money Market, Deposits & Other		8.87%
Total		100.00%

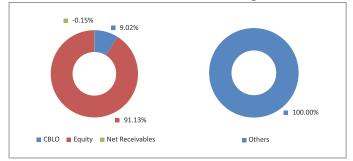
#### **Fund Details**

Description				
SFIN Number	ULIF03124/07/06ACCEMIDCAP116			
Launch Date	24-Jul-06			
Face Value	10			
Risk Profile	Very High			
Benchmark	NIFTY Midcap 50	Index		
Fund Manager Name	Sampath Reddy, Reshma Banda			
Number of funds managed by fund manager:	Sampath Reddy	Reshma Banda		
Equity	19	28		
Debt	-	-		
Hybrid	9	25		
NAV as on 31-March-18	59.4280			
AUM (Rs. Cr)	535.53			
Equity	91.13%			
Debt	9.02%			
Net current asset	-0.15%			

#### Growth of Rs. 100

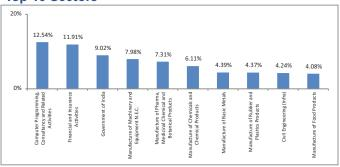


#### Asset Class Rating Profile



<sup>\*</sup>Others includes Equity, CBLO, Net receivable/payable and FD

#### **Top 10 Sectors**



Note: 'Financial & insurance activities' sector includes exposure to 'Fixed Deposits' & 'Certificate of Deposits'.

#### Performance

Period	1 Month	6 Months	1 Year	2 Years	3 Years	Inception
Fund	-3.92%	5.10%	15.33%	26.91%	15.65%	16.46%
Benchmark	-4.19%	6.14%	13.50%	24.68%	13.81%	10.45%

## **Equity Growth Fund**

#### **Fund Objective**

To provide capital appreciation through investment in select equity stocks those have the potential for capital appreciation.

#### **Portfolio Allocation**

	Stated (%)	Actual (%)
Equity	60 - 100	94.10
Bank deposits and money market instruments	0 - 40	6.44
Net Current Assets*		-0.54
Total		100.00

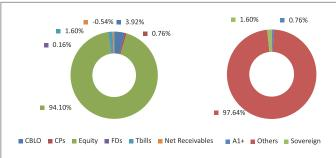
<sup>\*</sup>Net current asset represents net of receivables and payables for investments held.

#### **Portfolio**

Company/Issuer	Sector/Rating	Exposure (%)
Equity		94.10%
HDFC Bank Limited	Financial and Insurance Activities	8.41%
Infosys Limited	Computer Programming, Consultancy and Related Activities	7.49%
Kotak Mahindra Bank Limited	Financial and Insurance Activities	5.53%
Yes Bank Limited	Financial and Insurance Activities	4.73%
Kotak Mahindra MF - Kotak Banking ETF - Dividend Payout Option	Mutual Fund	4.52%
ITC Limited	Manufacture of Tobacco Products	4.19%
Hindalco Industries Limited	Manufacture of Basic Metals	4.00%
Reliance Industries Limited	Manufacture of Coke and Refined Petroleum Products	3.92%
Housing Development Finance Corporation Limited	Financial and Insurance Activities	3.56%
HCL Technologies Limited	Computer Programming, Consultancy and Related Activities	3.43%
Others		44.32%
Money Market, Deposits & Other		5.90%
Total		100.00%

#### **Asset Class**



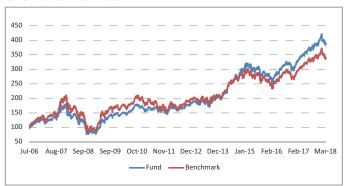


<sup>\*</sup>Others includes Equity, CBLO, Net receivable/payable and FD

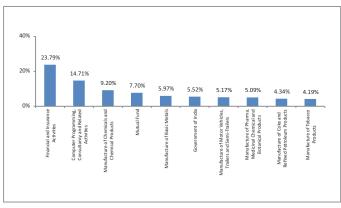
#### **Fund Details**

Description				
SFIN Number	ULIF02924/07/06EQGROWFUND116			
Launch Date	24-Jul-06			
Face Value	10			
Risk Profile	Very High			
Benchmark	Nifty 50 Index			
Fund Manager Name	Sampath Reddy, Reshma Banda			
Number of funds managed by fund manager:	Sampath Reddy	Reshma Banda		
Equity	19	28		
Debt	-	-		
Hybrid	9	25		
NAV as on 31-March-18	38.7812			
AUM (Rs. Cr)	2,977.37			
Equity	94.10%			
Debt	6.44%			
Net current asset	-0.54%			

#### **Growth of Rs. 100**



#### **Top 10 Sectors**



Note: 'Financial & insurance activities' sector includes exposure to 'Fixed Deposits' & 'Certificate of Deposits'.

#### **Performance**

Period	1 Month	6 Months	1 Year	2 Years	3 Years	Inception
Fund	-3.12%	4.45%	12.19%	17.00%	8.01%	12.29%
Benchmark	-3.61%	3.32%	10.25%	14.32%	6.00%	11.00%

## **Equity Index Fund II**

#### **Fund Objective**

To provide capital appreciation through investment in equities forming part of National Stock Exchange NIFTY.

#### **Portfolio Allocation**

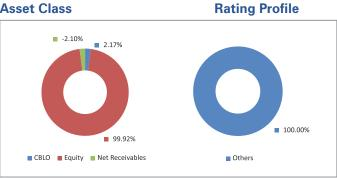
	Stated (%)	Actual (%)
Equity	60 - 100	99.92
Bank deposits and money market instruments	0 - 40	2.17
Net Current Assets*		-2.10
Total		100.00

<sup>&</sup>quot;Net current asset represents net of receivables and payables for investments held.

#### **Portfolio**

Company/Issuer	Sector/Rating	Exposure (%)
Equity		99.92%
HDFC Bank Limited	Financial and Insurance Activities	9.45%
Infosys Limited	Computer Programming, Consultancy and Related Activities	7.47%
ITC Limited	Manufacture of Tobacco Products	7.08%
Reliance Industries Limited	Manufacture of Coke and Refined Petroleum Products	5.64%
Maruti Suzuki India Limited	Manufacture of Motor Vehicles, Trailers and Semi-Trailers	4.92%
ICICI Bank Limited	Financial and Insurance Activities	4.60%
Housing Development Finance Corporation Limited	Financial and Insurance Activities	4.34%
Hindustan Unilever Limited	Manufacture of Chemicals and Chemical Products	4.21%
Larsen & Toubro Limited	Civil Engineering (Infra)	4.19%
Tata Steel Limited	Manufacture of Basic Metals	3.06%
Others		44.96%
Money Market, Deposits & Other		0.08%
Total		100.00%

#### **Asset Class**

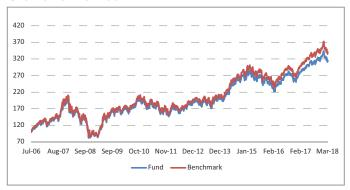


<sup>\*</sup>Others includes Equity, CBLO, Net receivable/payable and FD

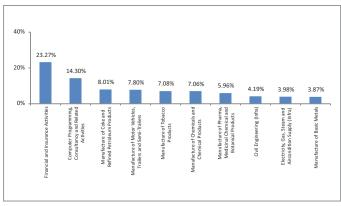
#### **Fund Details**

Description	
SFIN Number	ULIF03024/07/06EQTYINDX02116
Launch Date	24-Jul-06
Face Value	10
Risk Profile	High
Benchmark	Nifty 50 Index
Fund Manager Name	Reshma Banda
Number of funds managed by fund manager:	
Equity	28
Debt	-
Hybrid	25
NAV as on 31-March-18	31.3303
AUM (Rs. Cr)	2,491.53
Equity	99.92%
Debt	2.17%
Net current asset	-2.10%

#### **Growth of Rs. 100**



#### **Top 10 Sectors**



Note: 'Financial & insurance activities' sector includes exposure to 'Fixed Deposits' & 'Certificate of Deposits'.

#### **Performance**

Period	1 Month	6 Months	1 Year	2 Years	3 Years	Inception
Fund	-3.87%	2.91%	8.69%	13.07%	5.05%	10.26%
Benchmark	-3.61%	3.32%	10.25%	14.32%	6.00%	11.00%

#### **Pure Stock Fund**

#### **Fund Objective**

To specifically exclude companies dealing in gambling, contests, liquor, entertainment (films, TV etc.), hotels, banks and financial institutions.

#### **Portfolio Allocation**

	Stated (%)	Actual (%)
Equity	60 - 100	82.20
Government treasury bills (Non-interest bearing)	0 - 40	17.22
Net Current Assets*		0.59
Total		100.00

<sup>\*</sup>Net current asset represents net of receivables and payables for investments held.

#### **Portfolio**

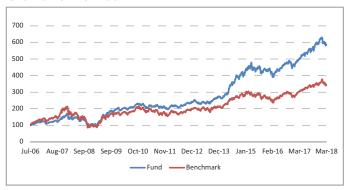
Company/Issuer	Sector/Rating	Exposure (%)
Equity		82.20%
Reliance Industries Limited	Manufacture of Coke and Refined Petroleum Products	6.85%
Infosys Limited	Computer Programming, Consultancy and Related Activities	5.14%
HCL Technologies Limited	Computer Programming, Consultancy and Related Activities	3.91%
Nestle India Limited	Manufacture of Food Products	3.67%
Hindalco Industries Limited	Manufacture of Basic Metals	3.51%
Larsen & Toubro Limited	Civil Engineering (Infra)	3.16%
Hindustan Unilever Limited	Manufacture of Chemicals and Chemical Products	3.02%
MphasiS Limited	Computer Programming, Consultancy and Related Activities	2.85%
Maruti Suzuki India Limited	Manufacture of Motor Vehicles, Trailers and Semi-Trailers	2.83%
Johnson Controls - Hitachi Air Conditioning India Limited	Manufacture of Machinery and Equipment N.E.C.	2.39%
Others		44.87%
Money Market, Deposits & Other		17.80%
Total		100.00%

# Asset Class Rating Profile 17.22% 1

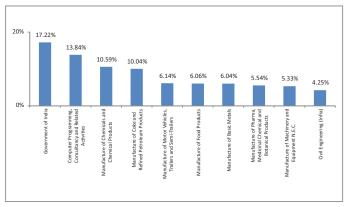
#### **Fund Details**

Description			
SFIN Number	ULIF02721/07/06PURESTKFUN116		
Launch Date	21-Jul-06		
Face Value	10		
Risk Profile	Very High		
Benchmark	Nifty 50 Index		
Fund Manager Name	Sampath Reddy, F	Reshma Banda	
Number of funds managed by fund manager:	Sampath Reddy	Reshma Banda	
Equity	19	28	
Debt	-	-	
Hybrid	9	25	
NAV as on 31-March-18	58.6157		
AUM (Rs. Cr)	991.84		
Equity	82.20%		
Debt	17.22%		
Net current asset	0.59%		

#### **Growth of Rs. 100**



#### **Top 10 Sectors**



Note: 'Financial & insurance activities' sector includes exposure to 'Fixed Deposits' & 'Certificate of Deposits'.

#### **Performance**

Period	1 Month	6 Months	1 Year	2 Years	3 Years	Inception
Fund	-2.89%	5.58%	12.79%	17.21%	8.87%	16.31%
Benchmark	-3.61%	3.32%	10.25%	14.32%	6.00%	11.12%

<sup>\*</sup>Others includes Equity, CBLO, Net receivable/payable and FD

## **Premier Equity Growth Fund**

#### **Fund Objective**

To provide capital appreciation through investment in selected equity stocks that have the potential for capital appreciation.

#### **Portfolio Allocation**

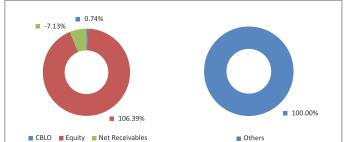
	Stated (%)	Actual (%)
Equity*	60 - 100	106.39
Bank deposits and money market instruments	0 - 40	0.74
Net Current Assets*		-7.13
Total		100.00

<sup>\*</sup>Net current asset represents net of receivables and payables for investments held.
\*Including Share Warrants

#### **Portfolio**

Company/Issuer	Sector/Rating	Exposure (%)
Equity		106.39%
HDFC Bank Limited	Financial and Insurance Activities	7.36%
Infosys Limited	Computer Programming, Consultancy and Related Activities	7.15%
Yes Bank Limited	Financial and Insurance Activities	6.61%
Kotak Mahindra MF - Kotak Banking ETF - Dividend Payout Option	Mutual Fund	4.97%
Housing Development Finance Corporation Limited	Financial and Insurance Activities	4.55%
R*Shares Bank BeES	Mutual Fund	4.53%
HCL Technologies Limited	Computer Programming, Consultancy and Related Activities	4.23%
Pfizer Limited	Manufacture of Pharma, Medicinal Chemical and Botanical Products	4.05%
Kotak Mahindra Bank Limited	Financial and Insurance Activities	3.55%
Nestle India Limited	Manufacture of Food Products	3.43%
Others		55.96%
Money Market, Deposits & Other		-6.39%
Total		100.00%

#### **Asset Class**



<sup>\*</sup>Others includes Equity, CBLO, Net receivable/payable and FD

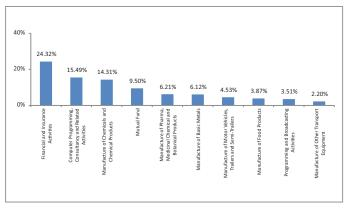
#### **Fund Details**

Description		
SFIN Number	ULIF03824/07/06PREMEQGROW116	
Launch Date	24-Jul-06	
Face Value	10	
Risk Profile	Very High	
Benchmark	Nifty 50 Index	
Fund Manager Name	Sampath Reddy, F	Reshma Banda
Number of funds managed by fund manager:	Sampath Reddy	Reshma Banda
Equity	19	28
Debt	-	-
Hybrid	9	25
NAV as on 31-March-18	36.8633	
AUM (Rs. Cr)	27.02	
Equity	106.39%	
Debt	0.74%	
Net current asset	-7.13%	

#### **Growth of Rs. 100**



#### **Top 10 Sectors**



Note: 'Financial & insurance activities' sector includes exposure to 'Fixed Deposits' & 'Certificate of Deposits'.

#### **Performance**

Period	1 Month	6 Months	1 Year	2 Years	3 Years	Inception
Fund	-2.93%	3.61%	10.81%	16.24%	6.99%	11.80%
Benchmark	-3.61%	3.32%	10.25%	14.32%	6.00%	11.00%

Returns less than or equal to 1 year are absolute. Returns greater than 1 year are compounded annualised growth rate (CAGR), Past performance is not indicative of future performance

**Rating Profile** 

## **Premier Equity Index Fund**

#### **Fund Objective**

To provide capital appreciation through investment in equities forming part of NSE NIFTY.

#### **Portfolio Allocation**

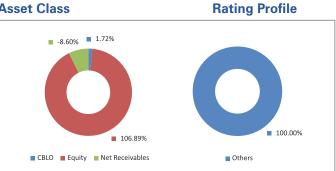
	Stated (%)	Actual (%)
Equity	60 - 100	106.89
Bank deposits and money market instruments	0 - 40	1.72
Net Current Assets*		-8.60
Total		100.00

<sup>&</sup>quot;Net current asset represents net of receivables and payables for investments held.

#### **Portfolio**

Company/Issuer	Sector/Rating	Exposure (%)
Equity		106.89%
HDFC Bank Limited	Financial and Insurance Activities	10.24%
Reliance Industries Limited	Manufacture of Coke and Refined Petroleum Products	9.40%
ITC Limited	Manufacture of Tobacco Products	7.22%
Infosys Limited	Computer Programming, Consultancy and Related Activities	6.91%
Housing Development Finance Corporation Limited	Financial and Insurance Activities	5.46%
Larsen & Toubro Limited	Civil Engineering (Infra)	5.20%
Hindustan Unilever Limited	Manufacture of Chemicals and Chemical Products	5.09%
ICICI Bank Limited	Financial and Insurance Activities	4.16%
Maruti Suzuki India Limited	Manufacture of Motor Vehicles, Trailers and Semi-Trailers	3.78%
Tata Motors Limited	Manufacture of Motor Vehicles, Trailers and Semi-Trailers	2.76%
Others		46.69%
Money Market, Deposits & Other		-6.89%
Total		100.00%

#### **Asset Class**

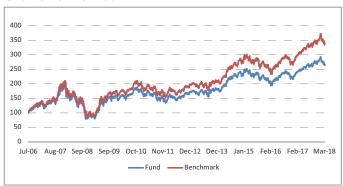


<sup>\*</sup>Others includes Equity, CBLO, Net receivable/payable and FD

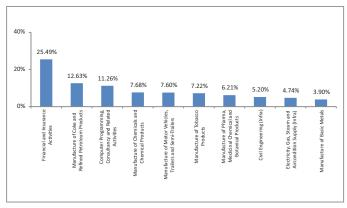
#### **Fund Details**

Description	
SFIN Number	ULIF03924/07/06PREREQINDX116
Launch Date	24-Jul-06
Face Value	10
Risk Profile	High
Benchmark	Nifty 50 Index
Fund Manager Name	Reshma Banda
Number of funds managed by fund manager:	
Equity	28
Debt	-
Hybrid	25
NAV as on 31-March-18	26.5564
AUM (Rs. Cr)	20.36
Equity	106.89%
Debt	1.72%
Net current asset	-8.60%

#### **Growth of Rs. 100**



#### **Top 10 Sectors**



Note: 'Financial & insurance activities' sector includes exposure to 'Fixed Deposits' & 'Certificate of Deposits'.

#### **Performance**

Period	1 Month	6 Months	1 Year	2 Years	3 Years	Inception
Fund	-3.95%	2.31%	7.30%	11.35%	3.60%	8.71%
Benchmark	-3.61%	3.32%	10.25%	14.32%	6.00%	11.00%

## **Equity Growth Fund II**

#### **Fund Objective**

To provide capital appreciation through investment in selected equity stocks that have the potential for capital appreciation.

#### **Portfolio Allocation**

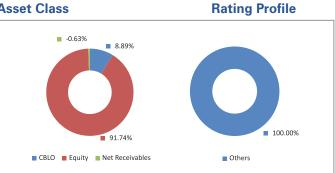
	Stated (%)	Actual (%)
Equity	60 - 100	91.74
Bank deposits and money market instruments	0 - 40	8.89
Net Current Assets*		-0.63
Total		100.00

<sup>&</sup>quot;Net current asset represents net of receivables and payables for investments held.

#### **Portfolio**

Company/Issuer	Sector/Rating	Exposure (%)
Equity		91.74%
Infosys Limited	Computer Programming, Consultancy and Related Activities	6.65%
HDFC Bank Limited	Financial and Insurance Activities	6.62%
Kotak Mahindra Bank Limited	Financial and Insurance Activities	4.69%
Yes Bank Limited	Financial and Insurance Activities	3.90%
Kotak Mahindra MF - Kotak Banking ETF - Dividend Payout Option	Mutual Fund	3.59%
Hindalco Industries Limited	Manufacture of Basic Metals	3.55%
ITC Limited	Manufacture of Tobacco Products	3.47%
Housing Development Finance Corporation Limited	Financial and Insurance Activities	3.45%
HCL Technologies Limited	Computer Programming, Consultancy and Related Activities	3.43%
Pfizer Limited	Manufacture of Pharma, Medicinal Chemical and Botanical Products	3.42%
Others		48.97%
Money Market, Deposits & Other		8.26%
Total		100.00%

#### **Asset Class**



<sup>\*</sup>Others includes Equity, CBLO, Net receivable/payable and FD

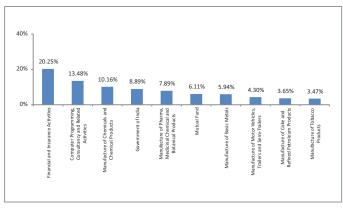
#### **Fund Details**

Description			
SFIN Number	ULIF05106/01/10EQTYGROW02116		
Launch Date	06-Jan-10		
Face Value	10		
Risk Profile	Very High		
Benchmark	Nifty 50 Index		
Fund Manager Name	Sampath Reddy, Reshma Banda		
Number of funds managed by fund manager:	Sampath Reddy	Reshma Banda	
Equity	19	28	
Debt	-	-	
Hybrid	9	25	
NAV as on 31-March-18	30.5547		
AUM (Rs. Cr)	1,471.32		
Equity	91.74%		
Debt	8.89%		
Net current asset	-0.63%		

#### Growth of Rs. 100



#### **Top 10 Sectors**



Note: 'Financial & insurance activities' sector includes exposure to 'Fixed Deposits' & 'Certificate of Deposits'.

#### **Performance**

Period	1 Month	6 Months	1 Year	2 Years	3 Years	Inception
Fund	-3.18%	5.39%	13.29%	17.89%	8.97%	14.52%
Benchmark	-3.61%	3.32%	10.25%	14.32%	6.00%	8.21%

## **Accelerator Mid-Cap Pension Fund**

#### **Fund Objective**

To achieve capital appreciation by investing in a diversified basket of mid cap stocks and large cap stocks.

#### **Portfolio Allocation**

	Stated (%)	Actual (%)
Equity*	60 - 100	90.68
-Large Cap Stocks		39.02
-Mid Cap Stocks		60.98
Bank deposits and money market instruments	0 - 40	8.94
Net Current Assets*		0.38
Total		100.00

<sup>\*</sup>Net current asset represents net of receivables and payables for investments held.

\* Minimum 50% allocation to mid cap stocks

#### **Portfolio**

Company/Issuer	Sector/Rating	Exposure (%)
Equity		90.68%
Yes Bank Limited	Financial and Insurance Activities	5.22%
MphasiS Limited	Computer Programming, Consultancy and Related Activities	4.76%
Gayatri Projects Limited	Civil Engineering (Infra)	4.46%
Jindal Steel & Power Limited	Manufacture of Basic Metals	3.86%
MRF Limited	Manufacture of Rubber and Plastics Products	3.67%
HCL Technologies Limited	Computer Programming, Consultancy and Related Activities	3.65%
L&T Finance Holdings Limited	Financial and Insurance Activities	3.37%
BASF India Limited	Manufacture of Chemicals and Chemical Products	3.13%
Sun TV Network Limited	Programming and Broadcasting Activities	2.71%
Johnson Controls - Hitachi Air Conditioning India Limited	Manufacture of Machinery and Equipment N.E.C.	2.70%
Others		53.15%
Money Market, Deposits & Other		9.32%
Total		100.00%

## **Asset Class Rating Profile 100.00%** 90.68% ■ CBLO ■ Equity ■ Net Receivables Others

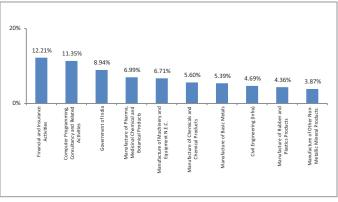
#### **Fund Details**

Description		
SFIN Number	ULIF03324/07/06ACCEMIDPEN116	
Launch Date	24-Jul-06	
Face Value	10	
Risk Profile	Very High	
Benchmark	NIFTY Midcap 50	Index
Fund Manager Name	Sampath Reddy, Reshma Banda	
Number of funds managed by fund manager:	Sampath Reddy	Reshma Banda
Equity	19	28
Debt	-	-
Hybrid	9	25
NAV as on 31-March-18	63.8295	
AUM (Rs. Cr)	59.52	
Equity	90.68%	
Debt	8.94%	
Net current asset	0.38%	

#### Growth of Rs. 100



#### **Top 10 Sectors**



Note: 'Financial & insurance activities' sector includes exposure to 'Fixed Deposits' & 'Certificate of Deposits'.

#### **Performance**

Period	1 Month	6 Months	1 Year	2 Years	3 Years	Inception
Fund	-4.22%	4.73%	15.06%	26.21%	15.03%	17.18%
Benchmark	-4.19%	6.14%	13.50%	24.68%	13.81%	10.45%

<sup>\*</sup>Others includes Equity, CBLO, Net receivable/payable and FD

## **Accelerator Mid-Cap Fund II**

#### **Fund Objective**

To achieve capital appreciation by investing in a diversified basket of mid cap stocks and large cap stocks.

#### **Portfolio Allocation**

	Stated (%)	Actual (%)
Equity*	60 - 100	84.34
-Large Cap Stocks		40.61
-Mid Cap Stocks		59.39
Bank deposits and money market instruments	0 - 40	15.40
Net Current Assets*		0.26
Total		100.00

<sup>\*</sup>Net current asset represents net of receivables and payables for investments held.

\* Minimum 50% allocation to mid cap stocks

#### **Portfolio**

Company/Issuer	Sector/Rating	Exposure (%)
Equity		84.34%
Yes Bank Limited	Financial and Insurance Activities	5.07%
MphasiS Limited	Computer Programming, Consultancy and Related Activities	3.81%
HCL Technologies Limited	Computer Programming, Consultancy and Related Activities	3.72%
Gayatri Projects Limited	Civil Engineering (Infra)	3.33%
MRF Limited	Manufacture of Rubber and Plastics Products	3.17%
Jindal Steel & Power Limited	Manufacture of Basic Metals	3.16%
Infosys Limited	Computer Programming, Consultancy and Related Activities	2.70%
L&T Finance Holdings Limited	Financial and Insurance Activities	2.55%
BASF India Limited	Manufacture of Chemicals and Chemical Products	2.34%
KSB Pumps Limited	Manufacture of Machinery and Equipment N.E.C.	2.23%
Others		52.25%
Money Market, Deposits & Other		15.66%
Total		100.00%

## **Asset Class Rating Profile 15.40% 84.34%** ■ CBLO ■ Equity ■ Net Receivables Others

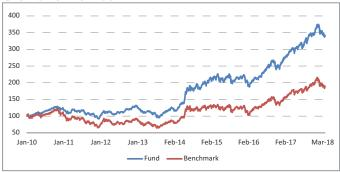
#### **Fund Details**

Description		
SFIN Number	ULIF05206/01/10A	CCMIDCA02116
Launch Date	06-Jan-10	
Face Value	10	
Risk Profile	Very High	
Benchmark	NIFTY Midcap 50	ndex
Fund Manager Name	Sampath Reddy, F	Reshma Banda
Number of funds managed by fund manager:	Sampath Reddy	Reshma Banda
Equity	19	28
Debt	-	-
Hybrid	9	25
NAV as on 31-March-18	34.0228	
AUM (Rs. Cr)	1,458.02	
Equity	84.34%	
Debt	15.40%	
Net current asset	0.26%	

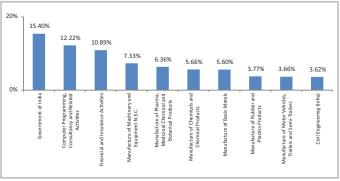
#### **Quantitative Indicators**

Modified Duration	0.00
-------------------	------

#### Growth of Rs. 100



#### **Top 10 Sectors**



Note: 'Financial & insurance activities' sector includes exposure to 'Fixed Deposits' & 'Certificate of Deposits'.

#### **Performance**

Period	1 Month	6 Months	1 Year	2 Years	3 Years	Inception
Fund	-3.80%	5.35%	16.16%	27.61%	16.25%	16.03%
Benchmark	-4.19%	6.14%	13.50%	24.68%	13.81%	7.42%

<sup>\*</sup>Others includes Equity, CBLO, Net receivable/payable and FD

## **Equity Growth Pension Fund**

#### **Fund Objective**

To provide capital appreciation through investment in selected equity stocks those have the potential for capital appreciation.

#### **Portfolio Allocation**

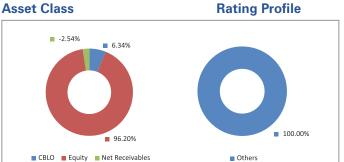
	Stated (%)	Actual (%)
Equity	60 - 100	96.20
Bank deposits and money market instruments	0 - 40	6.34
Net Current Assets*		-2.54
Total		100.00

<sup>&</sup>quot;Net current asset represents net of receivables and payables for investments held.

#### **Portfolio**

Company/Issuer	Sector/Rating	Exposure (%)
Equity		96.20%
HDFC Bank Limited	Financial and Insurance Activities	8.28%
Kotak Mahindra Bank Limited	Financial and Insurance Activities	5.40%
Yes Bank Limited	Financial and Insurance Activities	5.04%
Kotak Mahindra MF - Kotak Banking ETF - Dividend Payout Option	Mutual Fund	4.88%
Hindalco Industries Limited	Manufacture of Basic Metals	4.00%
Infosys Limited	Computer Programming, Consultancy and Related Activities	3.82%
ITC Limited	Manufacture of Tobacco Products	3.80%
R*Shares Bank BeES	Mutual Fund	3.44%
Housing Development Finance Corporation Limited	Financial and Insurance Activities	3.42%
HCL Technologies Limited	Computer Programming, Consultancy and Related Activities	3.07%
Others		51.05%
Money Market, Deposits & Other		3.80%
Total		100.00%

#### **Asset Class**



<sup>\*</sup>Others includes Equity, CBLO, Net receivable/payable and FD

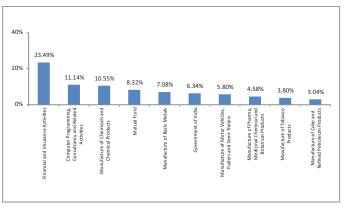
#### **Fund Details**

Description		
SFIN Number	ULIF03624/07/06E	QTYGROPEN116
Launch Date	24-Jul-06	
Face Value	10	
Risk Profile	Very High	
Benchmark	Nifty 50 Index	
Fund Manager Name	Sampath Reddy, F	Reshma Banda
Number of funds managed by fund manager:	Sampath Reddy	Reshma Banda
Equity	19	28
Debt	-	-
Hybrid	9	25
NAV as on 31-March-18	44.6017	
AUM (Rs. Cr)	99.19	
Equity	96.20%	
Debt	6.34%	
Net current asset	-2.54%	

#### Growth of Rs. 100



#### **Top 10 Sectors**



Note: 'Financial & insurance activities' sector includes exposure to 'Fixed Deposits' & 'Certificate of Deposits'.

#### **Performance**

Period	1 Month	6 Months	1 Year	2 Years	3 Years	Inception
Fund	-3.18%	4.47%	13.04%	18.30%	8.63%	13.64%
Benchmark	-3.61%	3.32%	10.25%	14.32%	6.00%	11.00%

## **Equity Index Pension Fund II**

#### **Fund Objective**

To provide capital appreciation through investment in equities forming part of NSE NIFTY.

#### **Portfolio Allocation**

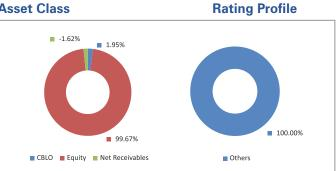
	Stated (%)	Actual (%)
Equity	60 - 100	99.67
Bank deposits and money market instruments	0 - 40	1.95
Net Current Assets*		-1.62
Total		100.00

<sup>\*</sup>Net current asset represents net of receivables and payables for investments held.

#### **Portfolio**

Company/Issuer	Sector/Rating	Exposure (%)
Equity		99.67%
HDFC Bank Limited	Financial and Insurance Activities	9.48%
Reliance Industries Limited	Manufacture of Coke and Refined Petroleum Products	9.30%
ITC Limited	Manufacture of Tobacco Products	6.75%
Infosys Limited	Computer Programming, Consultancy and Related Activities	6.51%
Housing Development Finance Corporation Limited	Financial and Insurance Activities	4.98%
Larsen & Toubro Limited	Civil Engineering (Infra)	4.75%
Hindustan Unilever Limited	Manufacture of Chemicals and Chemical Products	4.63%
ICICI Bank Limited	Financial and Insurance Activities	3.97%
Maruti Suzuki India Limited	Manufacture of Motor Vehicles, Trailers and Semi-Trailers	3.65%
Tata Motors Limited	Manufacture of Motor Vehicles, Trailers and Semi-Trailers	2.43%
Others		43.23%
Money Market, Deposits & Other		0.33%
Total		100.00%

#### **Asset Class**



<sup>\*</sup>Others includes Equity, CBLO, Net receivable/payable and FD

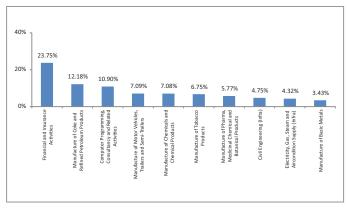
#### **Fund Details**

Description	
SFIN Number	ULIF03724/07/06EQINDPEN02116
Launch Date	24-Jul-06
Face Value	10
Risk Profile	High
Benchmark	Nifty 50 Index
Fund Manager Name	Reshma Banda
Number of funds managed by fund manager:	
Equity	28
Debt	-
Hybrid	25
NAV as on 31-March-18	31.6250
AUM (Rs. Cr)	155.02
Equity	99.67%
Debt	1.95%
Net current asset	-1.62%

#### Growth of Rs. 100



#### **Top 10 Sectors**



Note: 'Financial & insurance activities' sector includes exposure to 'Fixed Deposits' & 'Certificate of Deposits'.

#### **Performance**

Period	1 Month	6 Months	1 Year	2 Years	3 Years	Inception
Fund	-3.78%	3.32%	9.21%	13.41%	5.51%	10.35%
Benchmark	-3.61%	3.32%	10.25%	14.32%	6.00%	11.00%

## **Pure Stock Pension Fund**

#### **Fund Objective**

The investments in this fund will specifically exclude companies dealing in Gambling, Contests, Liquor, Entertainment (Films, TV etc.), Hotels, Banks and Financial Institutions.

#### **Portfolio Allocation**

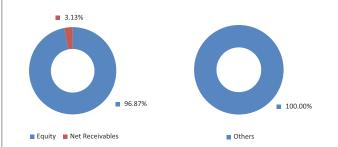
	Stated (%)	Actual (%)
Equity	60 - 100	96.87
Government treasury bills (Non-interest bearing)	0 - 40	-
Net Current Assets <sup>#</sup>		3.13
Total		100.00

<sup>&</sup>quot;Net current asset represents net of receivables and payables for investments held.

#### **Portfolio**

Company/Issuer	Sector/Rating	Exposure (%)
Equity		96.87%
Maruti Suzuki India Limited	Manufacture of Motor Vehicles, Trailers and Semi-Trailers	8.72%
Tech Mahindra Limited	Computer Programming, Consultancy and Related Activities	8.17%
Indraprastha Gas Limited	Electricity, Gas, Steam and Aircondition Supply (Infra)	6.91%
Nestle India Limited	Manufacture of Food Products	6.81%
Hero MotoCorp Limited	Manufacture of Other Transport Equipment	5.26%
KSB Pumps Limited	Manufacture of Machinery and Equipment N.E.C.	5.10%
MRF Limited	Manufacture of Rubber and Plastics Products	4.87%
Johnson Controls - Hitachi Air Conditioning India Limited	Manufacture of Machinery and Equipment N.E.C.	4.77%
Kansai Nerolac Paints Limited	Manufacture of Chemicals and Chemical Products	4.04%
Motherson Sumi Systems Limited	Manufacture of Motor Vehicles, Trailers and Semi-Trailers	3.88%
Others		38.33%
Money Market, Deposits & Other		3.13%
Total		100.00%

## Asset Class Rating Profile



<sup>\*</sup>Others includes Equity, CBLO, Net receivable/payable and FD

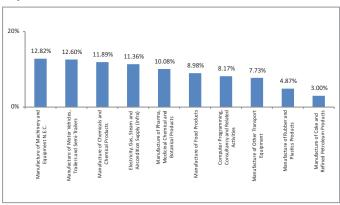
#### **Fund Details**

Description		
SFIN Number	ULIF04717/04/08PURESTKPEN116	
Launch Date	17-Apr-08	
Face Value	10	
Risk Profile	Very High	
Benchmark	Nifty 50 Index	
Fund Manager Name	Sampath Reddy, Reshma Banda	
Number of funds managed by fund manager:	Sampath Reddy	Reshma Banda
Equity	19	28
Debt	-	-
Hybrid	9	25
NAV as on 31-March-18	45.4165	
AUM (Rs. Cr)	15.03	
Equity	96.87	
Debt	-	
Net current asset	3.13%	

#### Growth of Rs. 100



#### **Top 10 Sectors**



Note: 'Financial & insurance activities' sector includes exposure to 'Fixed Deposits' & 'Certificate of Deposits'.

#### **Performance**

Period	1 Month	6 Months	1 Year	2 Years	3 Years	Inception
Fund	-1.14%	2.86%	14.69%	16.00%	7.59%	16.41%
Benchmark	-3.61%	3.32%	10.25%	14.32%	6.00%	7.42%

## **Equity Fund**

#### **Fund Objective**

To provide capital appreciation through investment in selected equities that have potential for capital appreciation.

#### **Portfolio Allocation**

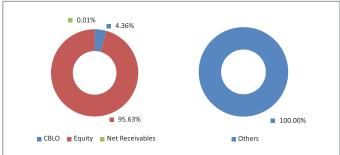
	Stated (%)	Actual (%)
Equity	60 - 100	95.63
Debt/Cash, Money Market Instruments	0 - 40	4.36
Net Current Assets		0.01
Total		100.00

<sup>\*</sup>Net current asset represents net of receivables and payables for investments held.

#### **Portfolio**

Company/Issuer	Sector/Rating	Exposure (%)
Equity		95.63%
HDFC Bank Limited	Financial and Insurance Activities	8.89%
Reliance Industries Limited	Manufacture of Coke and Refined Petroleum Products	8.88%
ITC Limited	Manufacture of Tobacco Products	6.53%
Infosys Limited	Computer Programming, Consultancy and Related Activities	6.32%
Housing Development Finance Corporation Limited	Financial and Insurance Activities	4.65%
Larsen & Toubro Limited	Civil Engineering (Infra)	4.58%
Hindustan Unilever Limited	Manufacture of Chemicals and Chemical Products	4.45%
ICICI Bank Limited	Financial and Insurance Activities	3.74%
Maruti Suzuki India Limited	Manufacture of Motor Vehicles, Trailers and Semi-Trailers	3.56%
Mahindra & Mahindra Limited	Manufacture of Machinery and Equipment N.E.C.	2.33%
Others		41.71%
Money Market, Deposits & Other		4.37%
Total		100.00%

## Asset Class Rating Profile



<sup>\*</sup>Others includes Equity, CBLO, Net receivable/payable and FD

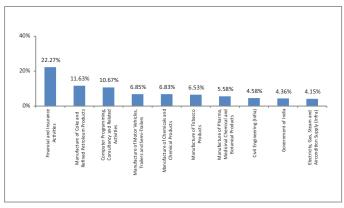
#### **Fund Details**

Description	
SFIN Number	ULIF00315/01/04EQUITYFUND116
Launch Date	15-Jan-04
Face Value	10
Risk Profile	Very High
Benchmark	Nifty 50 Index
Fund Manager Name	Reshma Banda
Number of funds managed by fund manager:	
Equity	28
Debt	-
Hybrid	25
NAV as on 31-March-18	42.3606
AUM (Rs. Cr)	171.47
Equity	95.63%
Debt	4.36%
Net current asset	0.01%

#### Growth of Rs. 100



#### **Top 10 Sectors**



Note : 'Financial & insurance activities' sector includes exposure to 'Fixed Deposits' & 'Certificate of Deposits'.

#### **Performance**

Period	1 Month	6 Months	1 Year	2 Years	3 Years	Inception
Fund	-3.85%	2.68%	7.97%	12.09%	4.29%	10.69%
Benchmark	-3.61%	3.32%	10.25%	14.32%	6.00%	12.30%

## **Equity Gain Fund**

#### **Fund Objective**

To provide capital appreciation through investment in selected equities those have potential for capital appreciation.

#### **Portfolio Allocation**

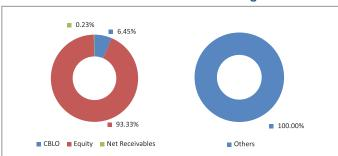
	Stated (%)	Actual (%)
Equity*	60 - 100	93.33
- Large Cap Stock		71.58
- Mid Cap Stocks		28.42
Bank deposits and money market instruments	0 - 40	6.45
Net Current Assets*		0.23
Total		100.00

#### **Portfolio**

Company/Issuer	Sector/Rating	Exposure (%)
Equity		93.33%
HDFC Bank Limited	Financial and Insurance Activities	7.88%
Infosys Limited	Computer Programming, Consultancy and Related Activities	7.42%
Kotak Mahindra Bank Limited	Financial and Insurance Activities	5.17%
Yes Bank Limited	Financial and Insurance Activities	4.74%
Hindalco Industries Limited	Manufacture of Basic Metals	4.25%
Kotak Mahindra MF - Kotak Banking ETF - Dividend Payout Option	Mutual Fund	4.23%
HCL Technologies Limited	Computer Programming, Consultancy and Related Activities	3.90%
ITC Limited	Manufacture of Tobacco Products	3.68%
Housing Development Finance Corporation Limited	Financial and Insurance Activities	3.64%
R*Shares Bank BeES	Mutual Fund	2.98%
Others		45.42%
Money Market, Deposits & Other		6.67%
Total		100.00%

#### **Asset Class**



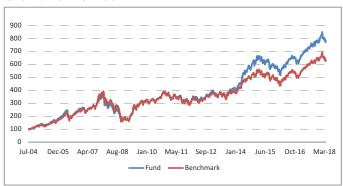


<sup>\*</sup>Others includes Equity, CBLO, Net receivable/payable and FD

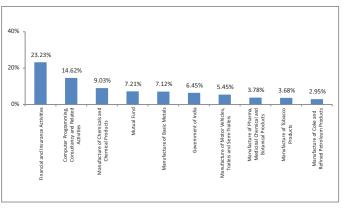
#### **Fund Details**

Description			
SFIN Number	ULIF00523/07/04EQGAINFUND116		
Launch Date	23-Jul-04		
Face Value	10		
Risk Profile	Very High		
Benchmark	Nifty 50 Index		
Fund Manager Name	Sampath Reddy, Reshma Banda		
Number of funds managed by fund manager:	Sampath Reddy	Reshma Banda	
Equity	19	28	
Debt	-	-	
Hybrid	9	25	
NAV as on 31-March-18	77.9846		
AUM (Rs. Cr)	431.44		
Equity	93.33%		
Debt	6.45%		
Net current asset	0.23%		

#### Growth of Rs. 100



#### **Top 10 Sectors**



Note: 'Financial & insurance activities' sector includes exposure to 'Fixed Deposits' & 'Certificate of Deposits'.

#### **Performance**

Period	1 Month	6 Months	1 Year	2 Years	3 Years	Inception
Fund	-3.21%	3.77%	10.99%	16.05%	6.85%	16.18%
Benchmark	-3.61%	3.32%	10.25%	14.32%	6.00%	14.40%

<sup>\*</sup>Net current asset represents net of receivables and payables for investments held.
\*At least 50 % portfolio in large cap stocks that are part of NSE 500. Balance can be invested in mid cap stocks

## **Equity Index Fund**

#### **Fund Objective**

The returns on this fund are expected to match the returns given by NIFTY Index of National Stock Exchange.

#### **Portfolio Allocation**

	Stated (%)	Actual (%)
Equity and equity related	60 - 100	94.90
Debt/Cash Money	0 - 40	5.05
Net Current Assets"		0.05
Total		100.00

<sup>\*</sup>Net current asset represents net of receivables and payables for investments held.

#### **Portfolio**

Company/Issuer	Sector/Rating	Exposure (%)
Equity		94.90%
HDFC Bank Limited	Financial and Insurance Activities	8.82%
Reliance Industries Limited	Manufacture of Coke and Refined Petroleum Products	8.81%
ITC Limited	Manufacture of Tobacco Products	6.48%
Infosys Limited	Computer Programming, Consultancy and Related Activities	6.27%
Housing Development Finance Corporation Limited	Financial and Insurance Activities	4.62%
Larsen & Toubro Limited	Civil Engineering (Infra)	4.54%
Hindustan Unilever Limited	Manufacture of Chemicals and Chemical Products	4.41%
ICICI Bank Limited	Financial and Insurance Activities	3.71%
Maruti Suzuki India Limited	Manufacture of Motor Vehicles, Trailers and Semi-Trailers	3.54%
Mahindra & Mahindra Limited	Manufacture of Machinery and Equipment N.E.C.	2.31%
Others		41.39%
Money Market, Deposits & Other		5.10%
Total		100.00%

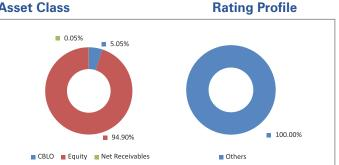
#### **Fund Details**

Description	
SFIN Number	ULIF00623/07/04EQINDEFUND116
Launch Date	23-Jul-04
Face Value	10
Risk Profile	High
Benchmark	Nifty 50 Index
Fund Manager Name	Reshma Banda
Number of funds managed by fund manager:	
Equity	28
Debt	-
Hybrid	25
NAV as on 31-March-18	61.4855
AUM (Rs. Cr)	85.52
Equity	94.90%
Debt	5.05%
Net current asset	0.05%

#### Growth of Rs. 100

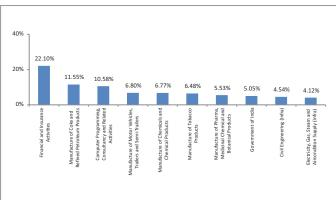


#### **Asset Class**



<sup>\*</sup>Others includes Equity, CBLO, Net receivable/payable and FD

#### **Top 10 Sectors**



Note: 'Financial & insurance activities' sector includes exposure to 'Fixed Deposits' & 'Certificate of Deposits'.

#### **Performance**

Period	1 Month	6 Months	1 Year	2 Years	3 Years	Inception
Fund	-3.70%	3.47%	9.56%	13.72%	5.78%	14.18%
Benchmark	-3.61%	3.32%	10.25%	14.32%	6.00%	14.40%

## **Equity Index Pension Fund**

#### **Fund Objective**

The returns on this fund are expected to match the returns given by NIFTY Index of National Stock Exchange.

#### **Portfolio Allocation**

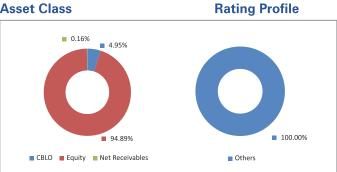
	Stated (%)	Actual (%)
Equity and equity related	60 - 100	94.89
Debt/Cash/Money Market instruments	0 - 40	4.95
Net Current Assets*		0.16
Total		100.00

<sup>&</sup>quot;Net current asset represents net of receivables and payables for investments held.

#### **Portfolio**

Company/Issuer	Sector/Rating	Exposure (%)
Equity		94.89%
HDFC Bank Limited	Financial and Insurance Activities	8.83%
Reliance Industries Limited	Manufacture of Coke and Refined Petroleum Products	8.82%
ITC Limited	Manufacture of Tobacco Products	6.48%
Infosys Limited	Computer Programming, Consultancy and Related Activities	6.28%
Housing Development Finance Corporation Limited	Financial and Insurance Activities	4.65%
Larsen & Toubro Limited	Civil Engineering (Infra)	4.54%
Hindustan Unilever Limited	Manufacture of Chemicals and Chemical Products	4.41%
ICICI Bank Limited	Financial and Insurance Activities	3.70%
Maruti Suzuki India Limited	Manufacture of Motor Vehicles, Trailers and Semi-Trailers	3.52%
Mahindra & Mahindra Limited	Manufacture of Machinery and Equipment N.E.C.	2.31%
Others		41.34%
Money Market, Deposits & Other		5.11%
Total		100.00%

#### **Asset Class**

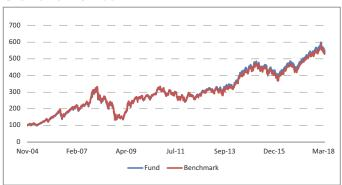


<sup>\*</sup>Others includes Equity, CBLO, Net receivable/payable and FD

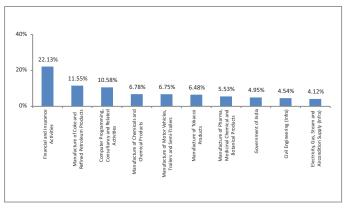
#### **Fund Details**

Description	
SFIN Number	ULIF01318/11/04EQINDEXPEN116
Launch Date	18-Nov-04
Face Value	10
Risk Profile	High
Benchmark	Nifty 50 Index
Fund Manager Name	Reshma Banda
Number of funds managed by fund manager:	
Equity	28
Debt	-
Hybrid	25
NAV as on 31-March-18	54.6730
AUM (Rs. Cr)	6.06
Equity	94.89%
Debt	4.95%
Net current asset	0.16%

#### Growth of Rs. 100



#### **Top 10 Sectors**



Note: 'Financial & insurance activities' sector includes exposure to 'Fixed Deposits' & 'Certificate of Deposits'.

#### **Performance**

Period	1 Month	6 Months	1 Year	2 Years	3 Years	Inception
Fund	-3.69%	3.49%	9.53%	13.74%	5.87%	13.55%
Benchmark	-3.61%	3.32%	10.25%	14.32%	6.00%	13.35%

## **Equity Mid-Cap Fund**

#### **Fund Objective**

To achieve capital appreciation by investing in a diversified basket of mid cap stocks and large cap stocks.

#### **Portfolio Allocation**

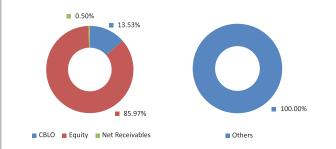
	Stated (%)	Actual (%)
Equity - Large & Mid Cap Stocks*	60 - 100	85.97
-Large Cap		38.84
-Equity Mid Cap Stocks		61.16
Debt/Cash/Money Market instruments	0 - 40	13.53
Net Current Assets*		0.50
Total		100.00

<sup>\*</sup>Net current asset represents net of receivables and payables for investments held.
\* Minimum 50% allocation to mid cap stocks

#### **Portfolio**

Company/Issuer	Sector/Rating	Exposure (%)
Equity		85.97%
Gayatri Projects Limited	Civil Engineering (Infra)	6.71%
Yes Bank Limited	Financial and Insurance Activities	4.71%
MphasiS Limited	Computer Programming, Consultancy and Related Activities	4.34%
Jindal Steel & Power Limited	Manufacture of Basic Metals	3.54%
MRF Limited	Manufacture of Rubber and Plastics Products	3.41%
HCL Technologies Limited	Computer Programming, Consultancy and Related Activities	3.25%
L&T Finance Holdings Limited	Financial and Insurance Activities	3.10%
BASF India Limited	Manufacture of Chemicals and Chemical Products	2.80%
Johnson Controls - Hitachi Air Conditioning India Limited	Manufacture of Machinery and Equipment N.E.C.	2.47%
Sun TV Network Limited	Programming and Broadcasting Activities	2.47%
Others		49.17%
Money Market, Deposits & Other		14.03%
Total		100.00%

## Asset Class Rating Profile



<sup>\*</sup>Others includes Equity, CBLO, Net receivable/payable and FD

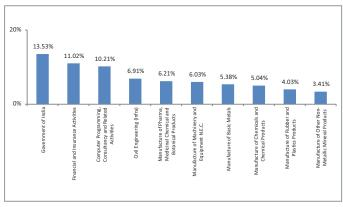
#### **Fund Details**

Description			
SFIN Number	ULIF01709/03/05EQUMIDFUND116		
Launch Date	09-Mar-05		
Face Value	10		
Risk Profile	Very High		
Benchmark	NIFTY Midcap 50 Index		
Fund Manager Name	Sampath Reddy, Reshma Banda		
Number of funds managed by fund manager:	Sampath Reddy	Reshma Banda	
Equity	19	28	
Debt	-	-	
Hybrid	9	25	
NAV as on 31-March-18	69.1879		
AUM (Rs. Cr)	76.74		
Equity	85.97%		
Debt	13.53%		
Net current asset	0.50%		

#### Growth of Rs. 100



#### **Top 10 Sectors**



Note: 'Financial & insurance activities' sector includes exposure to 'Fixed Deposits' & 'Certificate of Deposits'.

#### Performance

Period	1 Month	6 Months	1 Year	2 Years	3 Years	Inception
Fund	-4.11%	4.91%	14.59%	24.17%	13.20%	15.95%
Benchmark	-4.19%	6.14%	13.50%	24.68%	13.81%	10.37%

## **Equity Midcap Plus Pension Fund**

#### **Fund Objective**

To achieve capital appreciation by investing in a diversified basket of mid cap stocks and large cap stocks.

#### **Portfolio Allocation**

	Stated (%)	Actual (%)
Equity - Large & Mid Cap Stocks*	60 - 100	93.56
-Large Cap		38.37
-Equity Mid Cap Stocks		61.63
Debt/Cash/Money Market instruments	0 - 40	7.51
Net Current Assets*		-1.07
Total		100.00

<sup>\*</sup>Net current asset represents net of receivables and payables for investments held.

\* Minimum 50% allocation to mid cap stocks

#### **Portfolio**

Company/Issuer	Sector/Rating	Exposure (%)
Equity		93.56%
Yes Bank Limited	Financial and Insurance Activities	5.23%
MphasiS Limited	Computer Programming, Consultancy and Related Activities	4.65%
Gayatri Projects Limited	Civil Engineering (Infra)	4.44%
MRF Limited	Manufacture of Rubber and Plastics Products	3.95%
Jindal Steel & Power Limited	Manufacture of Basic Metals	3.82%
HCL Technologies Limited	Computer Programming, Consultancy and Related Activities	3.63%
L&T Finance Holdings Limited	Financial and Insurance Activities	3.29%
BASF India Limited	Manufacture of Chemicals and Chemical Products	2.96%
Sun TV Network Limited	Programming and Broadcasting Activities	2.68%
Johnson Controls - Hitachi Air Conditioning India Limited	Manufacture of Machinery and Equipment N.E.C.	2.66%
Others		56.25%
Money Market, Deposits & Other		6.44%
Total		100.00%

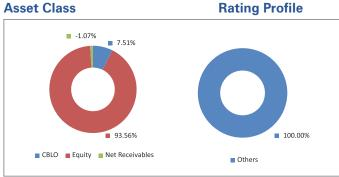
#### **Fund Details**

Description		
SFIN Number	ULIF01909/03/05EQUMIDCPEN116	
Launch Date	09-Mar-05	
Face Value	10	
Risk Profile	Very High	
Benchmark	NIFTY Midcap 50	ndex
Fund Manager Name	Sampath Reddy, Reshma Banda	
Number of funds managed by fund manager:	Sampath Reddy	Reshma Banda
Equity	19	28
Debt	-	-
Hybrid	9	25
NAV as on 31-March-18	123.3044	
AUM (Rs. Cr)	5.32	
Equity	93.56%	
Debt	7.51%	
Net current asset	-1.07%	

#### Growth of Rs. 100

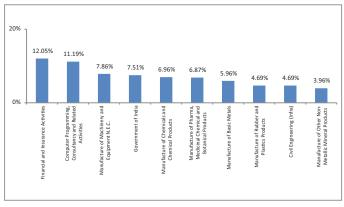


#### **Asset Class**



<sup>\*</sup>Others includes Equity, CBLO, Net receivable/payable and FD

#### **Top 10 Sectors**



Note: 'Financial & insurance activities' sector includes exposure to 'Fixed Deposits' & 'Certificate of Deposits'.

#### **Performance**

Period	1 Month	6 Months	1 Year	2 Years	3 Years	Inception
Fund	-4.23%	5.00%	15.22%	25.17%	14.33%	21.19%
Benchmark	-4.19%	6.14%	13.50%	24.68%	13.81%	10.37%

## **Equity Mid-Cap Plus Fund**

#### **Fund Objective**

To achieve capital appreciation by investing in a diversified basket of mid cap stocks and large cap stocks.

#### **Portfolio Allocation**

	Stated (%)	Actual (%)
Equity - Large & Mid Cap Stocks*	60 - 100	84.88
-Large Cap		39.87
-Equity Mid Cap Stocks		60.13
Debt/Cash/Money Market instruments	0 - 40	14.58
Net Current Assets*		0.54
Total		100.00

<sup>\*</sup>Net current asset represents net of receivables and payables for investments held.

\* Minimum 50% allocation to mid cap stocks

#### **Portfolio**

Company/Issuer	Sector/Rating	Exposure (%)
Equity		84.88%
Yes Bank Limited	Financial and Insurance Activities	4.79%
MphasiS Limited	Computer Programming, Consultancy and Related Activities	4.34%
Gayatri Projects Limited	Civil Engineering (Infra)	4.07%
MRF Limited	Manufacture of Rubber and Plastics Products	3.67%
Jindal Steel & Power Limited	Manufacture of Basic Metals	3.58%
HCL Technologies Limited	Computer Programming, Consultancy and Related Activities	3.32%
L&T Finance Holdings Limited	Financial and Insurance Activities	3.08%
BASF India Limited	Manufacture of Chemicals and Chemical Products	2.81%
Sun TV Network Limited	Programming and Broadcasting Activities	2.48%
Johnson Controls - Hitachi Air Conditioning India Limited	Manufacture of Machinery and Equipment N.E.C.	2.47%
Others		50.28%
Money Market, Deposits & Other		15.12%
Total		100.00%

#### **Fund Details**

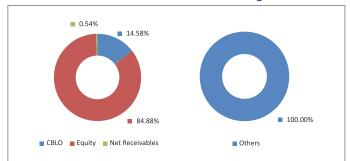
Description		
SFIN Number	ULIF01809/03/05EQUMIDPLUS116	
Launch Date	09-Mar-05	
Face Value	10	
Risk Profile	Very High	
Benchmark	NIFTY Midcap 50	Index
Fund Manager Name	Sampath Reddy, Reshma Banda	
Number of funds managed by fund manager:	Sampath Reddy	Reshma Banda
Equity	19	28
Debt	-	-
Hybrid	9	25
NAV as on 31-March-18	97.7234	
AUM (Rs. Cr)	142.08	
Equity	84.88%	
Debt	14.58%	
Net current asset	0.54%	

#### Growth of Rs. 100



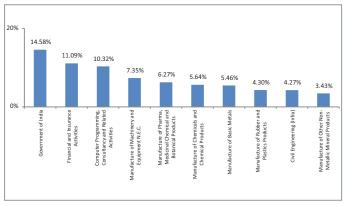
#### **Asset Class**





<sup>\*</sup>Others includes Equity, CBLO, Net receivable/payable and FD

#### **Top 10 Sectors**



Note: 'Financial & insurance activities' sector includes exposure to 'Fixed Deposits' & 'Certificate of Deposits'.

#### **Performance**

Period	1 Month	6 Months	1 Year	2 Years	3 Years	Inception
Fund	-3.97%	5.07%	15.52%	25.58%	14.66%	19.06%
Benchmark	-4.19%	6.14%	13.50%	24.68%	13.81%	10.37%

## **Equity Plus Fund**

#### **Fund Objective**

To provide capital appreciation through investment in selected equities those have potential for capital appreciation.

#### **Portfolio Allocation**

	Stated (%)	Actual (%)
Equity	60 - 100	92.79
Debt/Cash/Money Market instruments	0 - 40	6.72
Net Current Assets*		0.49
Total		100.00

<sup>\*</sup>Net current asset represents net of receivables and payables for investments held.

#### **Portfolio**

Company/Issuer	Sector/Rating	Exposure (%)
Equity		92.79%
HDFC Bank Limited	Financial and Insurance Activities	7.73%
Infosys Limited	Computer Programming, Consultancy and Related Activities	7.50%
Kotak Mahindra Bank Limited	Financial and Insurance Activities	5.07%
Yes Bank Limited	Financial and Insurance Activities	4.65%
Kotak Mahindra MF - Kotak Banking ETF - Dividend Payout Option	Mutual Fund	4.18%
Hindalco Industries Limited	Manufacture of Basic Metals	4.17%
ITC Limited	Manufacture of Tobacco Products	3.61%
Housing Development Finance Corporation Limited	Financial and Insurance Activities	3.46%
R*Shares Bank BeES	Mutual Fund	2.94%
HCL Technologies Limited	Computer Programming, Consultancy and Related Activities	2.72%
Others		46.76%
Money Market, Deposits & Other		7.21%
Total		100.00%

#### **Fund Details**

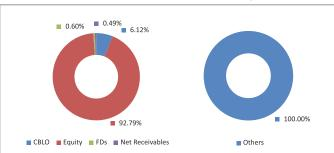
Description		
SFIN Number	ULIF00723/07/04EQPLUSFUND116	
Launch Date	23-Jul-04	
Face Value	10	
Risk Profile	Very High	
Benchmark	Nifty 50 Index	
Fund Manager Name	Sampath Reddy, F	Reshma Banda
Number of funds managed by fund manager:	Sampath Reddy	Reshma Banda
Equity	19	28
Debt	-	-
Hybrid	9	25
NAV as on 31-March-18	88.5419	
AUM (Rs. Cr)	582.64	
Equity	92.79%	
Debt	6.72%	
Net current asset	0.49%	

#### Growth of Rs. 100



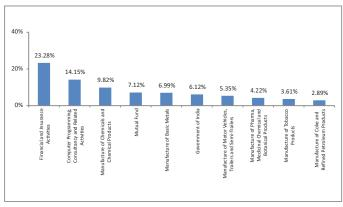
#### **Asset Class**

### **Rating Profile**



<sup>\*</sup>Others includes Equity, CBLO, Net receivable/payable and FD

#### **Top 10 Sectors**



Note: 'Financial & insurance activities' sector includes exposure to 'Fixed Deposits' & 'Certificate of Deposits'.

#### Performance

Period	1 Month	6 Months	1 Year	2 Years	3 Years	Inception
Fund	-3.12%	4.80%	12.38%	17.80%	8.82%	17.26%
Benchmark	-3.61%	3.32%	10.25%	14.32%	6.00%	14.40%

## **Equity Plus Pension Fund**

#### **Fund Objective**

To provide capital appreciation through investment in selected equities those have potential for capital appreciation.

#### **Portfolio Allocation**

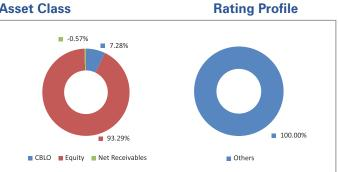
	Stated (%)	Actual (%)
Equity	60 - 100	93.29
Debt/Cash/Money Market instruments	0 - 40	7.28
Net Current Assets*		-0.57
Total		100.00

<sup>\*</sup>Net current asset represents net of receivables and payables for investments held.

#### **Portfolio**

Company/Issuer	Sector/Rating	Exposure (%)
Equity		93.29%
HDFC Bank Limited	Financial and Insurance Activities	7.75%
Infosys Limited	Computer Programming, Consultancy and Related Activities	7.00%
Kotak Mahindra Bank Limited	Financial and Insurance Activities	5.08%
Yes Bank Limited	Financial and Insurance Activities	4.66%
Kotak Mahindra MF - Kotak Banking ETF - Dividend Payout Option	Mutual Fund	4.19%
Hindalco Industries Limited	Manufacture of Basic Metals	4.18%
HCL Technologies Limited	Computer Programming, Consultancy and Related Activities	3.83%
ITC Limited	Manufacture of Tobacco Products	3.62%
Housing Development Finance Corporation Limited	Financial and Insurance Activities	3.16%
R*Shares Bank BeES	Mutual Fund	2.95%
Others		46.87%
Money Market, Deposits & Other		6.71%
Total		100.00%

#### **Asset Class**



<sup>\*</sup>Others includes Equity, CBLO, Net receivable/payable and FD

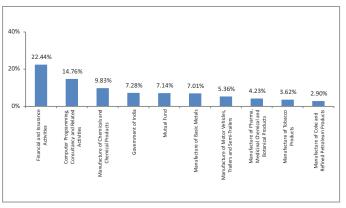
#### **Fund Details**

Description			
SFIN Number	ULIF01218/11/04EQUPLUSPEN116		
Launch Date	18-Nov-04		
Face Value	10		
Risk Profile	Very High		
Benchmark	Nifty 50 Index		
Fund Manager Name	Sampath Reddy, F	Reshma Banda	
Number of funds managed by fund manager:	Sampath Reddy	Reshma Banda	
Equity	19	28	
Debt	-	-	
Hybrid	9	25	
NAV as on 31-March-18	94.1199		
AUM (Rs. Cr)	32.39		
Equity	93.29%		
Debt	7.28%		
Net current asset	-0.57%		

#### Growth of Rs. 100



#### **Top 10 Sectors**



Note: 'Financial & insurance activities' sector includes exposure to 'Fixed Deposits' & 'Certificate of Deposits'.

#### **Performance**

Period	1 Month	6 Months	1 Year	2 Years	3 Years	Inception
Fund	-3.06%	4.44%	12.78%	17.88%	8.40%	18.25%
Benchmark	-3.61%	3.32%	10.25%	14.32%	6.00%	13.35%

## **Premier Equity Fund**

#### **Fund Objective**

To provide capital appreciation through investment in equities forming part of NSE NIFTY Index.

#### **Portfolio Allocation**

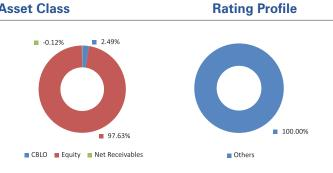
	Stated (%)	Actual (%)
Equity - NSE Nifty	60 - 100	97.63
Bank deposits and money market instruments	0 - 40	2.49
Net Current Assets*		-0.12
Total		100.00

<sup>&</sup>quot;Net current asset represents net of receivables and payables for investments held.

#### **Portfolio**

Company/Issuer	Sector/Rating	Exposure (%)
Equity		97.63%
Reliance Industries Limited	Manufacture of Coke and Refined Petroleum Products	9.09%
HDFC Bank Limited	Financial and Insurance Activities	9.04%
ITC Limited	Manufacture of Tobacco Products	6.62%
Infosys Limited	Computer Programming, Consultancy and Related Activities	6.43%
Housing Development Finance Corporation Limited	Financial and Insurance Activities	4.75%
Larsen & Toubro Limited	Civil Engineering (Infra)	4.67%
Hindustan Unilever Limited	Manufacture of Chemicals and Chemical Products	4.54%
ICICI Bank Limited	Financial and Insurance Activities	3.81%
Maruti Suzuki India Limited	Manufacture of Motor Vehicles, Trailers and Semi-Trailers	3.60%
Mahindra & Mahindra Limited	Manufacture of Machinery and Equipment N.E.C.	2.39%
Others		42.70%
Money Market, Deposits & Other		2.37%
Total		100.00%

#### **Asset Class**



<sup>\*</sup>Others includes Equity, CBLO, Net receivable/payable and FD

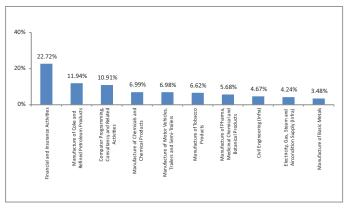
#### **Fund Details**

Description	
SFIN Number	ULIF02117/12/05PRMREQFUND116
Launch Date	17-Dec-05
Face Value	10
Risk Profile	Very High
Benchmark	Nifty 50 Index
Fund Manager Name	Reshma Banda
Number of funds managed by fund manager:	
Equity	28
Debt	-
Hybrid	25
NAV as on 31-March-18	31.2835
AUM (Rs. Cr)	11.66
Equity	97.63%
Debt	2.49%
Net current asset	-0.12%

#### Growth of Rs. 100



#### **Top 10 Sectors**



Note: 'Financial & insurance activities' sector includes exposure to 'Fixed Deposits' & 'Certificate of Deposits'.

#### **Performance**

Period	1 Month	6 Months	1 Year	2 Years	3 Years	Inception
Fund	-3.88%	2.68%	7.90%	12.01%	4.24%	9.72%
Benchmark	-3.61%	3.32%	10.25%	14.32%	6.00%	10.98%

## **Premier Equity Gain Fund**

#### **Fund Objective**

To provide capital appreciation through investment in selected equities that have potential for capital appreciation.

#### **Portfolio Allocation**

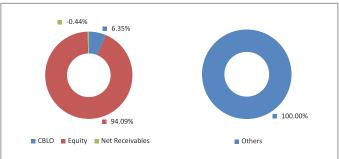
	Stated (%)	Actual (%)
Equity*	60 - 100	94.09
-Large cap stocks that are part of NSE 500		70.85
- Mid Cap Stocks		29.15
Bank deposits and money market instruments	0 - 40	6.35
Net Current Assets*		-0.44
Total		100.00

#### **Portfolio**

Company/Issuer	Sector/Rating	Exposure (%)
Equity		94.09%
HDFC Bank Limited	Financial and Insurance Activities	7.83%
Infosys Limited	Computer Programming, Consultancy and Related Activities	6.89%
Kotak Mahindra Bank Limited	Financial and Insurance Activities	5.14%
Yes Bank Limited	Financial and Insurance Activities	4.71%
Kotak Mahindra MF - Kotak Banking ETF - Dividend Payout Option	Mutual Fund	4.23%
Hindalco Industries Limited	Manufacture of Basic Metals	4.23%
HCL Technologies Limited	Computer Programming, Consultancy and Related Activities	3.88%
ITC Limited	Manufacture of Tobacco Products	3.66%
Housing Development Finance Corporation Limited	Financial and Insurance Activities	3.20%
R*Shares Bank BeES	Mutual Fund	2.98%
Others		47.34%
Money Market, Deposits & Other		5.91%
Total		100.00%

#### **Asset Class**





<sup>\*</sup>Others includes Equity, CBLO, Net receivable/payable and FD

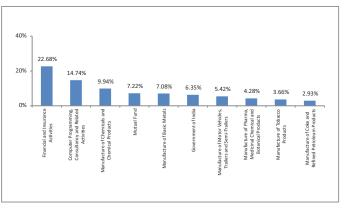
#### **Fund Details**

Description			
SFIN Number	ULIF02217/12/05PREREQGAIN116		
Launch Date	17-Dec-05		
Face Value	10		
Risk Profile	Very High		
Benchmark	Nifty 50 Index		
Fund Manager Name	Sampath Reddy, Reshma Banda		
Number of funds managed by fund manager:	Sampath Reddy	Reshma Banda	
Equity	19	28	
Debt	-	-	
Hybrid	9	25	
NAV as on 31-March-18	49.2155		
AUM (Rs. Cr)	26.77		
Equity	94.09%		
Debt	6.35%		
Net current asset	-0.44%		

#### Growth of Rs. 100



#### **Top 10 Sectors**



Note: 'Financial & insurance activities' sector includes exposure to 'Fixed Deposits' & 'Certificate of Deposits'.

#### **Performance**

Period	1 Month	6 Months	1 Year	2 Years	3 Years	Inception
Fund	-3.17%	4.00%	11.88%	17.00%	7.57%	13.84%
Benchmark	-3.61%	3.32%	10.25%	14.32%	6.00%	10.98%

<sup>\*</sup>Net current asset represents net of receivables and payables for investments held.
\*At least 50 % in large cap stocks that are part of NSE 500. Balance can be invested in mid cap stocks

## **Pure Equity Fund**

#### **Fund Objective**

The investments in this fund will specifically exclude companies dealing in Gambling, Contests, Liquor, Entertainment (Films, TV etc.), Hotels, Banks and Financial Institutions.

#### **Portfolio Allocation**

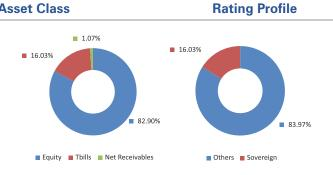
	Stated (%)	Actual (%)
Equity	60 - 100	82.90
Bank deposits and money market instruments	0 - 40	16.03
Net Current Assets*		1.07
Total		100.00

<sup>&</sup>quot;Net current asset represents net of receivables and payables for investments held.

#### **Portfolio**

Company/Issuer	Sector/Rating	Exposure (%)
Equity		82.90%
Reliance Industries Limited	Manufacture of Coke and Refined Petroleum Products	6.91%
Infosys Limited	Computer Programming, Consultancy and Related Activities	5.14%
HCL Technologies Limited	Computer Programming, Consultancy and Related Activities	3.95%
Nestle India Limited	Manufacture of Food Products	3.70%
Hindalco Industries Limited	Manufacture of Basic Metals	3.55%
Larsen & Toubro Limited	Civil Engineering (Infra)	3.19%
Hindustan Unilever Limited	Manufacture of Chemicals and Chemical Products	3.04%
MphasiS Limited	Computer Programming, Consultancy and Related Activities	2.88%
Maruti Suzuki India Limited	Manufacture of Motor Vehicles, Trailers and Semi-Trailers	2.86%
Johnson Controls - Hitachi Air Conditioning India Limited	Manufacture of Machinery and Equipment N.E.C.	2.41%
Others		45.27%
Money Market, Deposits & Other		17.10%
Total		100.00%

#### **Asset Class**



<sup>\*</sup>Others includes Equity, CBLO, Net receivable/payable and FD

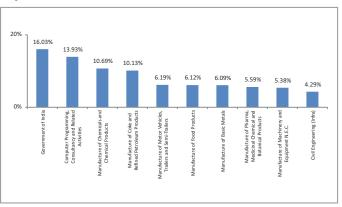
#### **Fund Details**

Description			
SFIN Number ULIF02017/12/05PUREEQFUND116			
Launch Date	17-Dec-05		
Face Value	10		
Risk Profile	Very High		
Benchmark	Nifty 50 Index		
Fund Manager Name	Sampath Reddy, Reshma Banda		
Number of funds managed by fund manager:	Sampath Reddy	Reshma Banda	
Equity	19	28	
Debt	-	-	
Hybrid	9	25	
NAV as on 31-March-18	60.5109		
AUM (Rs. Cr)	42.49		
Equity	82.90%		
Debt	16.03%		
Net current asset	1.07%		

#### Growth of Rs. 100



#### **Top 10 Sectors**



Note: 'Financial & insurance activities' sector includes exposure to 'Fixed Deposits' & 'Certificate of Deposits'.

#### **Performance**

Period	1 Month	6 Months	1 Year	2 Years	3 Years	Inception
Fund	-2.96%	4.50%	11.63%	16.69%	8.26%	15.77%
Benchmark	-3.61%	3.32%	10.25%	14.32%	6.00%	10.98%

## **Blue Chip Equity Fund**

#### **Fund Objective**

To provide capital appreciation through investment in equities forming part of the National Stock Exchange NIFTY.

#### **Portfolio Allocation**

	Stated (%)	Actual (%)
Equity*	60 -100	94.75
Bank deposits and money market instruments	0 - 40	3.95
Net Current Assets*		1.30
Total		100.00

<sup>\*</sup>Net current asset represents net of receivables and payables for investments held.

#### **Portfolio**

Company/Issuer	Sector/Rating	Exposure (%)
Equity		94.75%
HDFC Bank Limited	Financial and Insurance Activities	8.35%
Reliance Industries Limited	Manufacture of Coke and Refined Petroleum Products	8.28%
ITC Limited	Manufacture of Tobacco Products	6.13%
Infosys Limited	Computer Programming, Consultancy and Related Activities	5.94%
Housing Development Finance Corporation Limited	Financial and Insurance Activities	4.91%
Larsen & Toubro Limited	Civil Engineering (Infra)	4.29%
Hindustan Unilever Limited	Manufacture of Chemicals and Chemical Products	4.16%
ICICI Bank Limited	Financial and Insurance Activities	4.14%
Maruti Suzuki India Limited	Manufacture of Motor Vehicles, Trailers and Semi-Trailers	3.35%
Tata Consultancy Services Limited	Computer Programming, Consultancy and Related Activities	3.08%
Others		42.14%
Money Market, Deposits & Other		5.25%
Total		100.00%

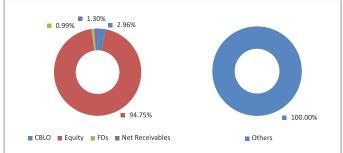
#### **Fund Details**

Description	
SFIN Number	ULIF06026/10/10BLUECHIPEQ116
Launch Date	01-Nov-10
Face Value	10
Risk Profile	High
Benchmark	Nifty 50 Index
Fund Manager Name	Reshma Banda
Number of funds managed by fund manager:	
Equity	28
Debt	-
Hybrid	25
NAV as on 31-March-18	17.1728
AUM (Rs. Cr)	315.47
Equity	94.75%
Debt	3.95%
Net current asset	1.30%

#### **Growth of Rs. 100**

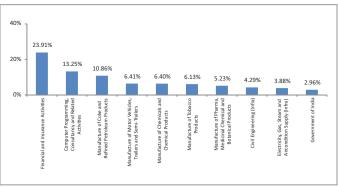


## Asset Class Rating Profile



\*Others includes Equity, CBLO, Net receivable/payable and FD

#### **Top 10 Sectors**



Note: 'Financial & insurance activities' sector includes exposure to 'Fixed Deposits' & 'Certificate of Deposits'.

#### **Performance**

Period	1 Month	6 Months	1 Year	2 Years	3 Years	Inception
Fund	-3.66%	3.32%	9.21%	13.35%	5.46%	7.56%
Benchmark	-3.61%	3.32%	10.25%	14.32%	6.00%	7.01%

## **Pure Stock Fund II**

#### **Fund Objective**

The investment objective of this fund is to specifically exclude companies dealing in Gambling, Contests, Liquor, Entertainment (Films, TV etc.), Hotels, Tobacco and Tobacco related Institutions.

#### **Portfolio Allocation**

	Stated (%)	Actual (%)
Equity*	75 -100	81.86
Bank deposits and money market instruments	0 - 25	17.52
Net Current Assets*		0.62
Total		100.00

<sup>\*</sup>Net current asset represents net of receivables and payables for investments held.

#### **Portfolio**

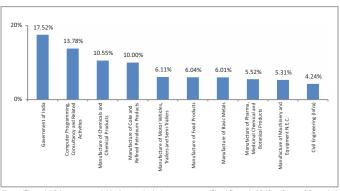
Company/Issuer	Sector/Rating	Exposure (%)
Equity		81.86%
Reliance Industries Limited	Manufacture of Coke and Refined Petroleum Products	6.82%
Infosys Limited	Computer Programming, Consultancy and Related Activities	5.12%
HCL Technologies Limited	Computer Programming, Consultancy and Related Activities	3.90%
Nestle India Limited	Manufacture of Food Products	3.66%
Hindalco Industries Limited	Manufacture of Basic Metals	3.50%
Larsen & Toubro Limited	Civil Engineering (Infra)	3.15%
Hindustan Unilever Limited	Manufacture of Chemicals and Chemical Products	3.00%
MphasiS Limited	Computer Programming, Consultancy and Related Activities	2.84%
Maruti Suzuki India Limited	Manufacture of Motor Vehicles, Trailers and Semi-Trailers	2.82%
Johnson Controls - Hitachi Air Conditioning India Limited	Manufacture of Machinery and Equipment N.E.C.	2.38%
Others		44.68%
Money Market, Deposits & Other		18.14%
Total		100.00%

# Asset Class Rating Profile 17.52% 181.86% CBLO Equity Net Receivables Rating Profile

#### **Fund Details**

Description			
SFIN Number	ULIF07709/01/2017PURSTKFUN2116		
Launch Date	05-June-17		
Face Value	10		
Risk Profile	Very High		
Benchmark	Nifty 50 Index		
Fund Manager Name	Sampath Reddy, Reshma Banda		
Number of funds managed by fund manager:	Sampath Reddy	Reshma Banda	
Equity	19	28	
Debt	-	-	
Hybrid	9	25	
NAV as on 31-March-18	10.6913		
AUM (Rs. Cr)	256.36		
Equity	81.86%		
Debt	17.52%		
Net current asset	0.62%		

#### **Top 10 Sectors**



Note: 'Financial & insurance activities' sector includes exposure to 'Fixed Deposits' & 'Certificate of Deposits'.

#### **Performance**

Period	1 Month	6 Months	1 Year	2 Years	3 Years	Inception
Fund	-2.81%	5.65%	-	-	-	6.91%
Benchmark	-3.61%	3.32%	-	-	-	4.53%

<sup>\*</sup>Others includes Equity, CBLO, Net receivable/payable and FD

## **Asset Allocation Fund**

#### **Fund Objective**

To realize a level of total income, including current income and capital appreciation, which is consistent with reasonable investment risk. The investment strategy will involve a flexible policy for allocating assets among equities, bonds and cash.

#### **Portfolio Allocation**

	Stated (%)	Actual (%)
Equity	0 - 100	61.33
Debt and Money market instruments	0 - 100	40.63
Net Current Assets*		-1.96
Total		100.00

<sup>&</sup>quot;Net current asset represents net of receivables and payables for investments held.

#### **Portfolio**

Company/Issuer	Sector/Rating	Exposure (%)
Equity		61.33%
HDFC Bank Limited	Financial and Insurance Activities	6.81%
Infosys Limited	Computer Programming, Consultancy and Related Activities	4.91%
ITC Limited	Manufacture of Tobacco Products	4.31%
Reliance Industries Limited	Manufacture of Coke and Refined Petroleum Products	4.04%
HCL Technologies Limited	Computer Programming, Consultancy and Related Activities	3.64%
Yes Bank Limited	Financial and Insurance Activities	3.18%
Hindalco Industries Limited	Manufacture of Basic Metals	2.67%
Housing Development Finance Corporation Limited	Financial and Insurance Activities	2.65%
MphasiS Limited	Computer Programming, Consultancy and Related Activities	2.48%
Nestle India Limited	Manufacture of Food Products	1.99%
Others		24.64%
Corporate Bond		13.56%
7.83% LIC Housing Finance Ltd NCD (MD 25/09/2026) (Put Date 26/11/2020)	AAA	2.26%
7.39% LIC Housing Finance Ltd NCD (MD 30/08/2022)	AAA	1.85%
8.65% HDFC Ltd NCD (MD 18/09/2020)	AAA	0.86%
NOVO X Trust - Locomotive Series Q (MD 15/04/2019)	AAA	0.81%
10.63 IOT NCD Series IV-STRIP-6 (MD 20/09/2028)	AAA	0.74%
9.39% LICHFL NCD (MD 23/08/2024) (Put Date 26/08/2015)	AAA	0.60%
NOVO X Trust - Locomotive Series T (MD 15/10/2020)	AAA	0.59%
8.5935% IDFC Bank Ltd (Compounded Annually) (MD 21/10/2021)	AAA	0.54%
9.75% IL&FS Ltd (MD 11/08/2018)	AAA	0.48%
9.4554% Sundaram Finance Ltd. (MD 28/08/2019) (Put Option 28/12/2015)	AAA	0.40%
Others		4.45%

Company/Issuer	Sector/Rating	Exposure (%)
Sovereign		18.53%
7.35% GOI ( MD 22/06/2024)	SOV	6.28%
8.15% GOI (MD 24/11/2026)	SOV	4.53%
6.84% GOI (MD 19/12/2022)	SOV	3.17%
7.17% GOI (MD 08/01/2028)	SOV	2.28%
7.68% GOI (MD 15/12/2023)	SOV	1.01%
8.28% GOI (MD 21/09/2027)	SOV	0.40%
8.53% Tamil Nadu SDL (MD 09/03/2026)	sov	0.37%
8.26% MAHARASHTRA SDL (MD 12/08/2025)	SOV	0.15%
8.69% Tamilnadu SDL (MD 24/02/2026)	SOV	0.15%
7.80% GOI (MD 11/04/2021)	SOV	0.12%
Others		0.08%
Money Market, Deposits & Other		6.58%
Total		100.00%

#### **Fund Details**

Description				
SFIN Number	ULIF04528/09/07ASSETALLOC116			
Launch Date	01-Oct-07			
Face Value	10			
Risk Profile	High			
Benchmark	-			
Fund Manager Name	Sampath Reddy, Reshma Banda, Durgadutt Dhar			
Number of funds managed by fund manager:	Sampath Reddy	Reshma Banda	Durgadutt Dhar	
Equity	19	28	-	
Debt	-	-	28	
Hybrid	9	25	25	
NAV as on 31-March-18	27.2480			
AUM (Rs. Cr)	1,306.66			
Equity	61.33%			
Debt	40.63%			
Net current asset	-1.96%			
-				

#### **Quantitative Indicators**

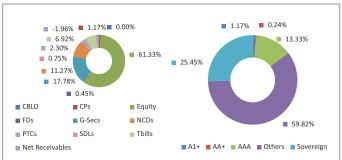
Modified Duration	3 47	

#### Growth of Rs. 100



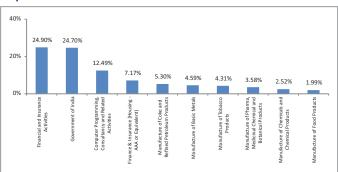
#### **Asset Class**

#### **Rating Profile**



<sup>\*</sup>Others includes Equity, CBLO, Net receivable/payable and FD

#### **Top 10 Sectors**



Note : 'Financial & insurance activities' sector includes exposure to 'Fixed Deposits' & 'Certificate of Deposits'.

#### **Performance**

Period	1 Month	6 Months	1 Year	2 Years	3 Years	Inception
Fund	-1.39%	2.48%	8.13%	12.20%	6.83%	10.01%
Benchmark	-	-	-	-	-	-

## **Asset Allocation Pension Fund**

#### **Fund Objective**

To realize a level of total income, including current income and capital appreciation, which is consistent with reasonable investment risk. The investment strategy will involve a flexible policy for allocating assets among equities, bonds and cash. The fund strategy will be to adjust the mix between these asset classes to capitalize on the changing financial markets and economic conditions.

#### **Portfolio Allocation**

	Stated (%)	Actual (%)
Equity	0 - 100	60.30
Debt and Money market instruments	0 - 100	40.18
Net Current Assets"		-0.48
Total		100.00

<sup>&</sup>quot;Net current asset represents net of receivables and payables for investments held."

#### **Portfolio**

Company/Issuer	Sector/Rating	Exposure (%)
Equity		60.30%
HDFC Bank Limited	Financial and Insurance Activities	6.65%
Infosys Limited	Computer Programming, Consultancy and Related Activities	4.80%
ITC Limited	Manufacture of Tobacco Products	4.21%
Reliance Industries Limited	Manufacture of Coke and Refined Petroleum Products	4.05%
HCL Technologies Limited	Computer Programming, Consultancy and Related Activities	3.92%
Yes Bank Limited	Financial and Insurance Activities	3.10%
Hindalco Industries Limited	Manufacture of Basic Metals	2.60%
Housing Development Finance Corporation Limited	Financial and Insurance Activities	2.59%
MphasiS Limited	Computer Programming, Consultancy and Related Activities	2.42%
Nestle India Limited	Manufacture of Food Products	1.95%
Others		24.02%
Corporate Bond		5.50%
9.30% Sundaram BNP Paribas Home Finance Ltd. (MD 08/05/2018)	AA+	2.47%
9.75% IL&FS Ltd (MD 11/08/2018)	AAA	1.66%
9.25% Bajaj Finance Limited (MD 03/05/2018)	AAA	1.11%
8.75% Indiabulls Housing Finance LTD NCD (MD 26/09/2021)	AAA	0.26%
Sovereign		20.96%
7.17% GOI (MD 08/01/2028)	SOV	11.15%
7.35% GOI ( MD 22/06/2024)	SOV	9.81%
Money Market, Deposits & Other		13.24%
Total		100.00%

#### **Fund Details**

Description					
SFIN Number	ULIF04628/01	ULIF04628/01/08ASALLOCPEN116			
Launch Date	27-Jan-08				
Face Value	10				
Risk Profile	High				
Benchmark	-				
Fund Manager Name	Sampath Reddy, Reshma Banda, Durgadutt Dhar				
Number of funds managed by fund manager:	Sampath Reddy	Reshma Banda	Durgadutt Dhar		
Equity	19	28	-		
Debt	-	-	28		
Hybrid	9	25	25		
NAV as on 31-March-18	26.4015				
AUM (Rs. Cr)	81.13				
Equity	60.30%				
Debt	40.18%				
Net current asset	-0.48%				

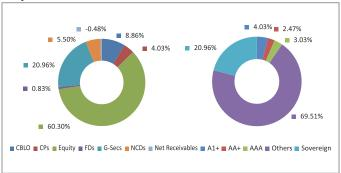
#### **Quantitative Indicators**

Modified Duration 3.21

#### Growth of Rs. 100



#### **Top 10 Sectors**



Note: 'Financial & insurance activities' sector includes exposure to 'Fixed Deposits' & 'Certificate of Deposits'.

## **Asset Class Rating Profile** 9.25% 3.50%

#### \*Others includes Equity CRLO, Net receivable/navable and ED

Performance			*Others inc	cludes Equity, CBLO, Net receival	ble/payable and FD	
Period	1 Month	6 Months	1 Year	2 Years	3 Years	Inception
Fund	-1.28%	2.81%	8.45%	12.65%	7.08%	10.01%
Benchmark	-	-	_	-	-	-

#### **Asset Allocation Fund II**

#### **Fund Objective**

The investment objective of this fund will be to realize a level of total income, including current income and capital appreciation, which is consistent with reasonable investment risk. The investment strategy will involve a flexible policy forallocating assets among equities, bonds and cash.

#### **Portfolio Allocation**

	Stated (%)	Actual (%)
Equity	40 - 90	54.88
Debt , Bank deposits & Fixed Income Securities	0 - 60	28.21
Money Market instrument	0 - 50	12.82
Net Current Assets*		4.08
Total		100.00

<sup>&</sup>quot;Net current asset represents net of receivables and payables for investments held.

#### Company/Issuer Sector/Rating Exposure (%) 7.35% GOI ( MD 22/06/2024) SOV 7.83% 7.68% GOI (MD 15/12/2023) sov 5.33% 7.17% GOI (MD 08/01/2028) SOV 5.07% 6.79% GOI (MD 15/05/2027) SOV 1.62% 8.89% Maharastra SDL (MD 05/10/2021) SOV 1.26% Money Market, Deposits & 19.61% Total 100.00%

#### **Portfolio**

Company/Issuer	Sector/Rating	Exposure (%)
Equity		54.88%
HDFC Bank Limited	Financial and Insurance Activities	6.03%
Infosys Limited	Computer Programming, Consultancy and Related Activities	4.37%
ITC Limited	Manufacture of Tobacco Products	3.81%
Reliance Industries Limited	Manufacture of Coke and Refined Petroleum Products	3.71%
HCL Technologies Limited	Computer Programming, Consultancy and Related Activities	3.55%
Yes Bank Limited	Financial and Insurance Activities	2.82%
Hindalco Industries Limited	Manufacture of Basic Metals	2.37%
Housing Development Finance Corporation Limited	Financial and Insurance Activities	2.35%
MphasiS Limited	Computer Programming, Consultancy and Related Activities	2.19%
Nestle India Limited	Manufacture of Food Products	1.76%
Others		21.92%
Corporate Bond		4.39%
9.30% Sundaram BNP Paribas Home Finance Ltd. (MD 08/05/2018)	AA+	2.25%
7.27% NHAI Taxable Bonds 17-18 Trache-1 (MD 06/06/2022)	AAA	0.59%
8.70% Power Finance Corporation Ltd NCD (MD 15/01/2020)	AAA	0.56%
8.44% RECL NCD (MD 04/12/2021)	AAA	0.37%
9.57% IRFC Ltd (MD 31/05/2021)	AAA	0.13%
8.58% LIC Housing Finance Ltd NCD (MD 01/08/2025) (Put Date 03/05/2019)	AAA	0.12%
8.50% IRFC Ltd (MD 22/06/2020)	AAA	0.12%
8.69% LIC Housing Finance Ltd NCD (MD 17/05/2019)	AAA	0.12%
8.60% LIC Housing Finance Ltd NCD Option I (MD 26/02/2021)	AAA	0.06%
8.68% LIC Housing Finance Ltd (MD 30/03/2020)	AAA	0.06%
Sovereign		21.11%

#### **Fund Details**

Description				
SFIN Number	ULIF07205/12/13ASSETALL02116			
Launch Date	31-Mar-14			
Face Value	10			
Risk Profile	High			
Benchmark	-			
Fund Manager Name	Sampath Reddy, Reshma Banda, Durgadutt Dhar			
Number of funds managed by fund manager:	Sampath Reddy	Reshma Banda	Durgadutt Dhar	
Equity	19	28	-	
Debt	-	-	28	
Hybrid	9	25	25	
NAV as on 31-March-18	15.5581			
AUM (Rs. Cr)	165.09			
Equity	54.88%			
Debt	41.03%			
Net current asset	4.08%			

#### **Quantitative Indicators**

Modified Duration	3.04

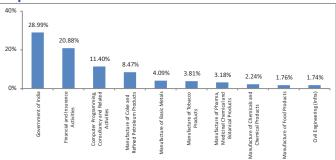
#### Growth of Rs. 100



#### **Rating Profile Asset Class** 3.68% 2.25% ■ 1.26% ■ 4.08% ■ 9.14% ■ 2.15% 21.11% ■ 3.68% **1**9.85% ■ 2.70% **54.88%** ■ CBLO ■ CPs ■ Equity **70.81%** ■ NCDs ■ FDs ■ G-Secs ■ A1+ ■ AA+ ■ AAA ■ Others ■ Sovereign ■ SDLs ■ Net Receivables

\*Others includes Equity, CBLO, Net receivable/payable and FD

#### **Top 10 Sectors**



Note: 'Financial & insurance activities' sector includes exposure to 'Fixed Deposits' & 'Certificate of Deposits'.

#### **Performance**

Period	1 Month	6 Months	1 Year	2 Years	3 Years	Inception
Fund	-1.16%	2.91%	8.58%	12.55%	6.81%	11.68%
Benchmark	-	-	-	-	-	-

# **Bond Fund**

## **Fund Objective**

To provide accumulation of income through investment in high quality fixed income securities like G-Secs, and corporate debt rated AA and above.

## **Portfolio Allocation**

	Stated (%)	Actual (%)
Debt and money market instruments	0 - 100	96.11
Net Current Assets*		3.89
Total		100.00

<sup>&</sup>quot;Net current asset represents net of receivables and payables for investments held

# **Portfolio**

Company/Issuer	Rating	Exposure (%)
Corporate Bond		45.04%
8.75% Indiabulls Housing Finance LTD NCD (MD 26/09/2021)	AAA	4.93%
7.15% IRFC NCD (MD 16/09/2018)	AAA	2.88%
8.25% Tata Sons Ltd NCD (MD 23/03/2022)	AAA	2.54%
7.49% GRUH Finance Limited NCD (MD 31/10/2022)	AAA	2.44%
8.57% India Bulls Housing Finance Ltd (MD 30/03/2022)	AAA	2.39%
8.72% Shriram Transport Finance Co Ltd NCD (MD 27/03/2023)	AA+	2.06%
8.90% Indiabulls Housing Finance LTD NCD (MD 26/09/2021)	AAA	2.05%
8.85% Bajaj Finance Limited NCD (MD 15/07/2026)	AAA	1.91%
7.90% HDFC Ltd NCD (MD 24/08/2026)	AAA	1.90%
9.95 % Food Corporation of India (MD 07/03/2022)	AAA	1.69%
Others		20.26%
Sovereign		47.39%
7.35% GOI ( MD 22/06/2024)	SOV	21.26%
7.17% GOI (MD 08/01/2028)	SOV	11.36%
8.15% GOI (MD 24/11/2026)	SOV	8.39%
8.28% GOI (MD 21/09/2027)	SOV	2.30%
8.24% GOI - 15-Feb-2027	SOV	2.29%
7.68% GOI (MD 15/12/2023)	SOV	1.79%
Money Market, Deposits & Other		7.56%
Total		100.00%

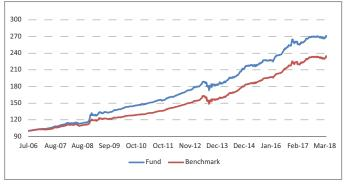
#### **Fund Details**

Description	
SFIN Number	ULIF02610/07/06BONDFUNDLI116
Launch Date	10-Jul-06
Face Value	10
Risk Profile	Moderate
Benchmark	CRISIL Composite Bond Fund Index
Fund Manager Name	Durgadutt Dhar
Number of funds managed by fund manager:	
Equity	-
Debt	28
Hybrid	25
NAV as on 31-March-18	27.1290
AUM (Rs. Cr)	1,040.15
Equity	-
Debt	96.11%
Net current asset	3.89%

#### **Quantitative Indicators**

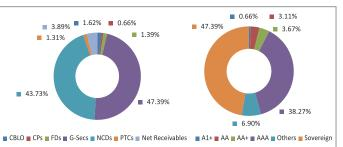
Modified Duration	4.20

#### Growth of Rs. 100



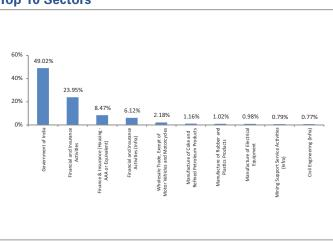
# **Asset Class**

# **Rating Profile**



<sup>\*</sup>Others includes Equity, CBLO, Net receivable/payable and FD

#### **Top 10 Sectors**



Note: 'Financial & insurance activities' sector includes exposure to 'Fixed Deposits' & 'Certificate of Deposits'.

Period	1 Month	6 Months	1 Year	2 Years	3 Years	Inception
Fund	1.77%	0.59%	4.56%	7.74%	7.51%	8.88%
Benchmark	2.13%	0.65%	5.11%	8.06%	8.11%	7.54%

# **Premier Bond Fund**

## **Fund Objective**

To provide accumulation of income through investment in high quality fixed income securities.

# **Portfolio Allocation**

	Stated (%)	Actual (%)
G-Secs, Bonds, Fixed Deposits and Money Market instruments*	0 - 100	97.69
Net Current Assets*		2.31
Total		100.00

<sup>\*</sup>Net current asset represents net of receivables and payables for investments held. \*including Loan

#### **Portfolio**

Company/Issuer	Rating	Exposure (%)
Corporate Bond		28.42%
9.10% Dewan Housing Finance Corporation Limited (MD 16/08/2019)	AAA	6.65%
10.09% MRF Limited (MD 27/05/2021)	AA+	5.81%
8.85% Axis Bank Ltd (MD 05/12/2024)	AAA	5.65%
8.75 HDFC Ltd NCD (MD 13/01/2020)	AAA	3.32%
9.25% Bajaj Finance Limited (MD 03/05/2018)	AAA	3.27%
9.10% Dewan Housing Finance Corporation Limited (MD 09/09/2019)	AAA	2.22%
9.39% LICHFL NCD (MD 23/08/2024) (Put Date 26/08/2015)	AAA	1.16%
8.75% Indiabulls Housing Finance LTD NCD (MD 26/09/2021)	AAA	0.34%
Sovereign		56.55%
7.17% GOI (MD 08/01/2028)	SOV	32.90%
7.35% GOI ( MD 22/06/2024)	sov	20.55%
7.80% GOI (MD 11/04/2021)	sov	3.09%
Money Market, Deposits & Other		15.04%
Total		100.00%

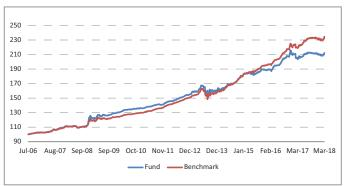
#### **Fund Details**

Description	
SFIN Number	ULIF02821/07/06PREMIRBOND116
Launch Date	21-Jul-06
Face Value	10
Risk Profile	Moderate
Benchmark	CRISIL Composite Bond Fund Index
Fund Manager Name	Durgadutt Dhar
Number of funds managed by fund manager:	
Equity	-
Debt	28
Hybrid	25
NAV as on 31-March-18	21.1870
AUM (Rs. Cr)	9.20
Equity	-
Debt	97.69%
Net current asset	2.31%

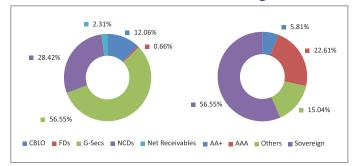
#### **Quantitative Indicators**

Modified Duration	4.05
Wodined Daration	4.03

#### **Growth of Rs. 100**

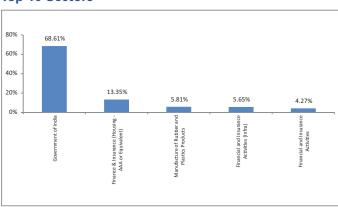


# Asset Class Rating Profile



\*Others includes Equity, CBLO, Net receivable/payable and FD

## **Top 10 Sectors**



Note : 'Financial & insurance activities' sector includes exposure to 'Fixed Deposits' & 'Certificate of Deposits'.

#### **Performance**

Period	1 Month	6 Months	1 Year	2 Years	3 Years	Inception
Fund	1.62%	-0.05%	1.99%	4.68%	4.70%	6.63%
Benchmark	2.13%	0.65%	5.11%	8.06%	8.11%	7.55%

# **Bond Pension Fund**

# **Fund Objective**

To provide accumulation of income through investment in high quality fixed income securities.

## **Portfolio Allocation**

	Stated (%)	Actual (%)
Debt and money market instruments	0 - 100	97.40
Net Current Assets*		2.60
Total		100.00

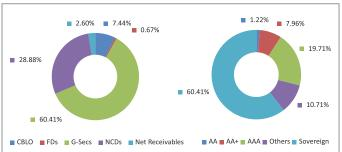
<sup>&</sup>quot;Net current asset represents net of receivables and payables for investments held.

# **Portfolio**

Company/Issuer	Rating	Exposure (%)
Corporate Bond		28.88%
8.75 HDFC Ltd NCD (MD 13/01/2020)	AAA	6.82%
9.10% Dewan Housing Finance Corporation Limited (MD 16/08/2019)	AAA	6.61%
10.00% Shriram Transport Finance Company Ltd (MD 15/07/2019)	AA+	4.16%
8.85% Axis Bank Ltd (MD 05/12/2024)	AAA	2.32%
10.09% MRF Limited (MD 27/05/2021)	AA+	2.17%
8.57% India Bulls Housing Finance Ltd (MD 30/03/2022)	AAA	2.09%
8.10% Shriram Transport Finance Company Ltd NCD (MD 29/05/2020)	AA+	1.63%
7.9612% Cholamandalam Investment & Finance Co. Ltd NCD (MD 26/02/2019)	AA	1.22%
9.10% Dewan Housing Finance Corporation Limited (MD 09/09/2019)	AAA	0.83%
11.95% HDFC Ltd (MD 26/11/2018)	AAA	0.63%
Others		0.41%
Sovereign		60.41%
7.17% GOI (MD 08/01/2028)	SOV	26.92%
7.35% GOI ( MD 22/06/2024)	SOV	19.67%
8.24% GOI - 15-Feb-2027	SOV	13.64%
7.80% GOI (MD 11/04/2021)	SOV	0.17%
7.68% GOI (MD 15/12/2023)	SOV	0.01%
Money Market, Deposits & Other		10.71%
Total		100.00%

# **Asset Class**





<sup>\*</sup>Others includes Equity, CBLO, Net receivable/payable and FD

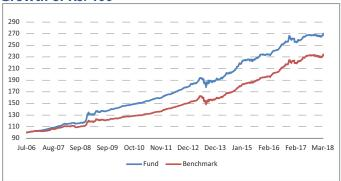
#### **Fund Details**

Description	
SFIN Number	ULIF03524/07/06BONDPENFUN116
Launch Date	24-Jul-06
Face Value	10
Risk Profile	Moderate
Benchmark	CRISIL Composite Bond Fund Index
Fund Manager Name	Durgadutt Dhar
Number of funds managed by fund manager:	
Equity	
Debt	28
Hybrid	25
NAV as on 31-March-18	26.9751
AUM (Rs. Cr)	49.32
Equity	-
Debt	97.40%
Net current asset	2.60%

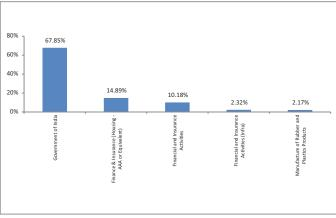
#### **Quantitative Indicators**

Modified Duration	4.29
Modified Duration	4.23

## Growth of Rs. 100



# **Top 10 Sectors**



Note: 'Financial & insurance activities' sector includes exposure to 'Fixed Deposits' & 'Certificate of Deposits'.

Period	1 Month	6 Months	1 Year	2 Years	3 Years	Inception
Fund	1.76%	0.88%	4.11%	6.25%	6.18%	8.86%
Benchmark	2.13%	0.65%	5.11%	8.06%	8.11%	7.55%

# **Debt Fund**

# **Fund Objective**

To provide accumulation of income through investment in high quality fixed income Securities.

#### **Portfolio Allocation**

	Stated (%)	Actual (%)
Debt Instruments, FDs & Money Market Instruments*	0 - 100	95.38
Net Current Assets*		4.62
Total		100.00

<sup>\*</sup>Net current asset represents net of receivables and payables for investments held. \*Including Loan

#### **Portfolio**

Company/Issuer	Rating	Exposure (%)
Corporate Bond		30.90%
8.57% India Bulls Housing Finance Ltd (MD 30/03/2022)	AAA	8.09%
8.75 HDFC Ltd NCD (MD 13/01/2020)	AAA	5.47%
8.85% Axis Bank Ltd (MD 05/12/2024)	AAA	4.29%
9.39% LICHFL NCD (MD 23/08/2024)(Put Date 26/08/2015)	AAA	3.30%
9.10% Dewan Housing Finance Corporation Limited (MD 16/08/2019)	AAA	2.95%
11.50% ICICI Bank Ltd (MD 05/01/2019)	AAA	2.13%
8.60% LIC Housing Finance Ltd NCD Option I (MD 26/02/2021)	AAA	1.69%
7.9612% Cholamandalam Investment & Finance Co. Ltd NCD (MD 26/02/2019)	AA	1.24%
10.09% MRF Limited (MD 27/05/2021)	AA+	1.10%
8.58% LIC Housing Finance Ltd NCD (MD 01/08/2025) (Put Date 03/05/2019)	AAA	0.64%
Sovereign		60.38%
7.35% GOI ( MD 22/06/2024)	SOV	17.46%
7.17% GOI (MD 08/01/2028)	SOV	14.65%
8.15% GOI (MD 24/11/2026)	SOV	11.70%
7.80% GOI (MD 11/04/2021)	SOV	10.24%
6.84% GOI (MD 19/12/2022)	SOV	5.26%
8.89% Maharastra SDL (MD 05/10/2021)	SOV	1.08%
Money Market, Deposits & Other		8.73%
Total		100.00%

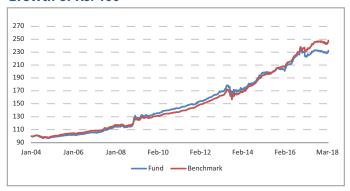
#### **Fund Details**

Description	
SFIN Number	ULIF00415/01/04DEBTFUNDLI116
Launch Date	15-Jan-04
Face Value	10
Risk Profile	Moderate
Benchmark	CRISIL Composite Bond Fund Index
Fund Manager Name	Durgadutt Dhar
Number of funds managed by fund manager:	
Equity	-
Debt	28
Hybrid	25
NAV as on 31-March-18	23.1931
AUM (Rs. Cr)	48.45
Equity	
Debt	95.38%
Net current asset	4.62%

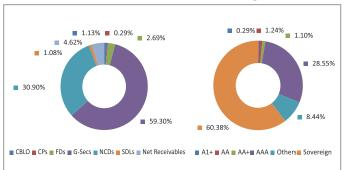
#### **Quantitative Indicators**

Modified Duration	4.20

#### Growth of Rs. 100

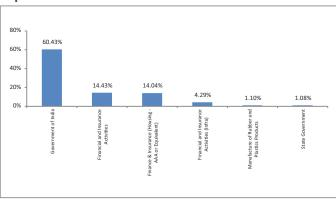


## Asset Class Rating Profile



<sup>\*</sup>Others includes Equity, CBLO, Net receivable/payable and FD

# **Top 10 Sectors**



 $Note: \textit{'Financial \& insurance activities' sector includes exposure to \textit{'Fixed Deposits'} \& \textit{'Certificate of Deposits'}.$ 

# **Performance**

Period	1 Month	6 Months	1 Year	2 Years	3 Years	Inception
Fund	1.51%	0.00%	2.39%	5.36%	5.27%	6.10%
Benchmark	2.13%	0.65%	5.11%	8.06%	8.11%	6.59%

March 2018

# **Debt Plus Fund**

# **Fund Objective**

To provide accumulation of income through investment in high quality fixed income Securities.

#### **Portfolio Allocation**

	Stated (%)	Actual (%)
Debt Instruments, FDs & Money Market Instruments*	0 - 100	94.51
Net Current Assets*		5.49
Total		100.00

<sup>\*</sup>Net current asset represents net of receivables and payables for investments held. \*Including Loan

#### **Portfolio**

Company/Issuer	Rating	Exposure (%)
Corporate Bond		25.47%
9.10% Dewan Housing Finance Corporation Limited (MD 09/09/2019)	AAA	6.30%
8.10% Shriram Transport Finance Company Ltd NCD (MD 29/05/2020)	AA+	5.03%
8.53% PFC Ltd NCD (MD 24/07/2020)	AAA	4.17%
9.39% LICHFL NCD (MD 23/08/2024)(Put Date 26/08/2015)	AAA	2.42%
8.57% India Bulls Housing Finance Ltd (MD 30/03/2022)	AAA	2.03%
8.60% LIC Housing Finance Ltd NCD Option I (MD 26/02/2021)	AAA	1.71%
7.9612% Cholamandalam Investment & Finance Co. Ltd NCD (MD 26/02/2019)	AA	1.36%
9.25% Bajaj Finance Limited (MD 03/05/2018)	AAA	0.91%
8.37% LIC Housing Finance Ltd NCD (MD 21/05/2023)	AAA	0.77%
8.6585% IDFC Bank Ltd NCD (Compounded Annually) (MD 24/12/2018)	AAA	0.77%
Sovereign		65.13%
7.35% GOI ( MD 22/06/2024)	sov	23.35%
7.17% GOI (MD 08/01/2028)	SOV	16.73%
8.15% GOI (MD 24/11/2026)	SOV	14.05%
8.89% Maharastra SDL (MD 05/10/2021)	SOV	9.47%
6.84% GOI (MD 19/12/2022)	SOV	1.53%
7.80% GOI (MD 11/04/2021)	SOV	0.01%
Money Market, Deposits & Other		9.40%
Total		100.00%

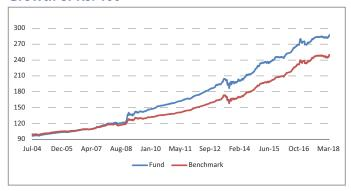
#### **Fund Details**

Description	
SFIN Number	ULIF00923/07/04DEBTPLUSFU116
Launch Date	23-Jul-04
Face Value	10
Risk Profile	Moderate
Benchmark	CRISIL Composite Bond Fund Index
Fund Manager Name	Durgadutt Dhar
Number of funds managed by fund manager:	
Equity	-
Debt	28
Hybrid	25
NAV as on 31-March-18	28.6979
AUM (Rs. Cr)	66.06
Equity	-
Debt	94.51%
Net current asset	5.49%

#### **Quantitative Indicators**

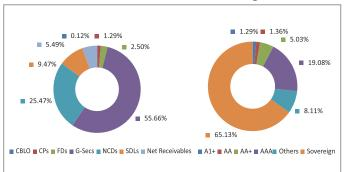
Modified Duration	4.25
Modified Duration	4.25

#### Growth of Rs. 100



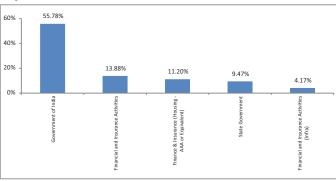
# **Asset Class**

# **Rating Profile**



<sup>\*</sup>Others includes Equity, CBLO, Net receivable/payable and FD

# **Top 10 Sectors**



Note: 'Financial & insurance activities' sector includes exposure to 'Fixed Deposits' & 'Certificate of Deposits'.

Period	1 Month	6 Months	1 Year	2 Years	3 Years	Inception	
Fund	1.69%	1.22%	5.06%	7.07%	6.76%	8.00%	
Benchmark	2.13%	0.65%	5.11%	8.06%	8.11%	6.91%	

# **Debt Plus Pension Fund**

## **Fund Objective**

To provide accumulation of income through investment in high quality fixed income Securities.

# **Portfolio Allocation**

	Stated (%)	Actual (%)
Debt Instruments, FDs & Money Market Instruments*	0 - 100	95.30
Net Current Assets <sup>e</sup>		4.70
Total		100.00

<sup>\*</sup>Net current asset represents net of receivables and payables for investments held. \*Including Loan

#### **Portfolio**

Company/Issuer	Rating	Exposure (%)
Corporate Bond		12.32%
9.10% Dewan Housing Finance Corporation Limited (MD 09/09/2019)	AAA	5.82%
9.25% Bajaj Finance Limited (MD 03/05/2018)	AAA	3.81%
7.9612% Cholamandalam Investment & Finance Co. Ltd NCD (MD 26/02/2019)	AA	1.90%
9.10% Dewan Housing Finance Corporation Limited (MD 16/08/2019)	AAA	0.78%
Sovereign		78.05%
7.17% GOI (MD 08/01/2028)	SOV	26.12%
7.68% GOI (MD 15/12/2023)	SOV	19.31%
7.35% GOI ( MD 22/06/2024)	SOV	15.52%
7.80% GOI (MD 11/04/2021)	SOV	13.38%
6.84% GOI (MD 19/12/2022)	sov	3.73%
Money Market, Deposits & Other		9.63%
Total		100.00%

#### **Fund Details**

Description	
SFIN Number	ULIF01518/11/04DEBTPLUPEN116
Launch Date	18-Nov-04
Face Value	10
Risk Profile	Moderate
Benchmark	CRISIL Composite Bond Fund Index
Fund Manager Name	Durgadutt Dhar
Number of funds managed by fund manager:	
Equity	-
Debt	28
Hybrid	25
NAV as on 31-March-18	30.9403
AUM (Rs. Cr)	5.26
Equity	-
Debt	95.30%
Net current asset	4.70%

#### **Quantitative Indicators**

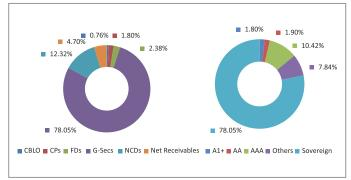
Modified Duration	4.21

# Growth of Rs. 100



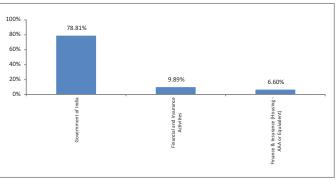
#### **Asset Class**

# **Rating Profile**



<sup>\*</sup>Others includes Equity, CBLO, Net receivable/payable and FD

# **Top 10 Sectors**



Note: 'Financial & insurance activities' sector includes exposure to 'Fixed Deposits' & 'Certificate of Deposits'.

#### **Performance**

Period	1 Month	6 Months	1 Year	2 Years	3 Years	Inception
Fund	1.60%	0.76%	4.59%	8.49%	7.91%	8.81%
Benchmark	2.13%	0.65%	5.11%	8.06%	8.11%	7.20%

March 2018

# **Life Long Gain Fund**

## **Fund Objective**

To provide accumulation of income through investment in high quality fixed income Securities.

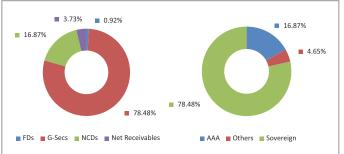
#### **Portfolio Allocation**

	Stated (%)	Actual (%)
Government Securities	25 - 100	78.48
Government Securities or Other Approved Securities (including above)	50 - 100	78.48
Approved Investments Infrastructure and Social Sector	15 - 100	16.87
Others*	0 - 35	0.92
Others Approved	0 - 15	-
Net Current Assets*		3.73
Total		100.00

#### **Portfolio**

Company/Issuer	Rating	Exposure (%)
Corporate Bond		16.87%
11.95% HDFC Ltd (MD 26/11/2018)	AAA	4.62%
9.64% Power Grid Corporation Ltd. F ( MD 31/05/2020)	AAA	3.65%
9.10% Dewan Housing Finance Corporation Limited (MD 09/09/2019)	AAA	3.44%
9.69% PFC Bond Series 113 (MD 02/03/2019)	AAA	3.44%
8.53% PFC Ltd NCD (MD 24/07/2020)	AAA	1.15%
8.60% LIC Housing Finance Ltd NCD (MD 28/12/2020)	AAA	0.58%
Sovereign		78.48%
7.16% GOI (MD 20/05/2023)	SOV	26.42%
7.17% GOI (MD 08/01/2028)	sov	19.77%
7.80% GOI (MD 11/04/2021)	sov	15.98%
7.35% GOI ( MD 22/06/2024)	sov	11.18%
6.79% GOI (MD 15/05/2027)	SOV	2.93%
8.28% GOI (MD 21/09/2027)	SOV	1.46%
6.84% GOI (MD 19/12/2022)	SOV	0.75%
Money Market, Deposits & Other		4.65%
Total		100.00%

#### **Asset Class Rating Profile**



<sup>\*</sup>Others includes Equity, CBLO, Net receivable/payable and FD

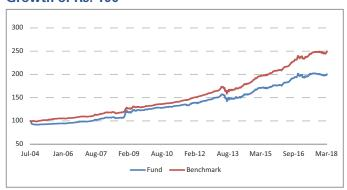
#### **Fund Details**

Description	
SFIN Number	ULIF01123/07/04LIFELOGAIN116
Launch Date	23-Jul-04
Face Value	10
Risk Profile	Moderate
Benchmark	CRISIL Composite Bond Fund Index
Fund Manager Name	Durgadutt Dhar
Number of funds managed by fund manager:	
Equity	-
Debt	28
Hybrid	25
NAV as on 31-March-18	20.0416
AUM (Rs. Cr)	17.80
Equity	-
Debt	96.27%
Net current asset	3.73%

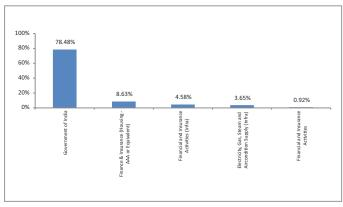
#### **Quantitative Indicators**

Modified Duration	4.05

#### Growth of Rs. 100



# **Top 10 Sectors**



Note: 'Financial & insurance activities' sector includes exposure to 'Fixed Deposits' & 'Certificate of Deposits'.

#### **Performance**

Period	1 Month	6 Months	1 Year	2 Years	3 Years	Inception
Fund	1.31%	-0.46%	2.16%	5.20%	5.32%	5.21%
Benchmark	2.13%	0.65%	5.11%	8.06%	8.11%	6.91%

<sup>\*</sup>Net current asset represents net of receivables and payables for investments held.
\*Out of the 35%, not more than 15% of investment in 'Other than Approved Investment

# **Premier Debt Fund**

# **Fund Objective**

To provide accumulation of income through investment in high quality fixed income Securities.

## **Portfolio Allocation**

	Stated (%)	Actual (%)
G-Secs, Bonds, Fixed Deposits and Money Market instruments	0 - 100	97.09
Net Current Assets <sup>e</sup>		2.91
Total		100.00

<sup>&</sup>quot;Net current asset represents net of receivables and payables for investments held.

#### **Portfolio**

Company/Issuer	Rating	Exposure (%)
Corporate Bond		25.91%
11.50% ICICI Bank Ltd (MD 05/01/2019)	AAA	9.14%
9.75% IL&FS Ltd (MD 11/08/2018)	AAA	7.73%
9.10% Dewan Housing Finance Corporation Limited (MD 16/08/2019)	AAA	6.02%
8.75 HDFC Ltd NCD (MD 13/01/2020)	AAA	3.01%
Sovereign		69.03%
7.17% GOI (MD 08/01/2028)	sov	38.15%
7.35% GOI ( MD 22/06/2024)	SOV	22.04%
6.84% GOI (MD 19/12/2022)	SOV	8.84%
Money Market, Deposits & Other		5.06%
Total		100.00%

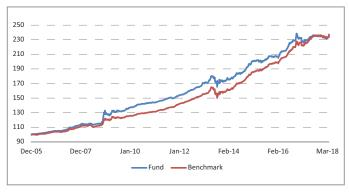
#### **Fund Details**

Description	
SFIN Number	ULIF02317/12/05PRERDEBTFU116
Launch Date	17-Dec-05
Face Value	10
Risk Profile	Moderate
Benchmark	CRISIL Composite Bond Fund Index
Fund Manager Name	Durgadutt Dhar
Number of funds managed by fund manager:	
Equity	-
Debt	28
Hybrid	25
NAV as on 31-March-18	23.5628
AUM (Rs. Cr)	3.38
Equity	-
Debt	97.09%
Net current asset	2.91%

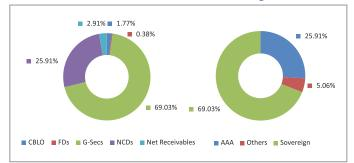
## **Quantitative Indicators**

Modified Duration	4.31

#### **Growth of Rs. 100**

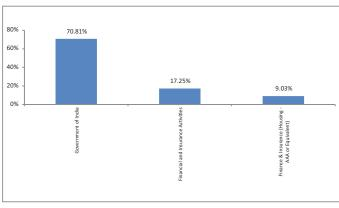


# Asset Class Rating Profile



<sup>\*</sup>Others includes Equity, CBLO, Net receivable/payable and FD

## **Top 10 Sectors**



Note: 'Financial & insurance activities' sector includes exposure to 'Fixed Deposits' & 'Certificate of Deposits'.

# **Performance**

Period	1 Month	6 Months	1 Year	2 Years	3 Years	Inception
Fund	1.60%	0.20%	2.50%	5.37%	5.35%	7.22%
Benchmark	2.13%	0.65%	5.11%	8.06%	8.11%	7.27%

# **Liquid Fund**

# **Fund Objective**

To have a Fund that protects the invested capital through investments in liquid money market and short-term instruments like commercial papers, certificate of deposits, money market mutual funds, and bank FDs etc.

#### **Portfolio Allocation**

	Stated (%)	Actual (%)
Bank deposits and money Market Instruments	0 - 100	99.89
Net Current Assets*		0.11
Total		100.00

<sup>&</sup>quot;Net current asset represents net of receivables and payables for investments held.

#### **Portfolio**

Company/Issuer	Rating	Exposure (%)
Money Market, Deposits & Other		100.00%
Total		100.00%

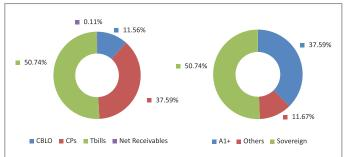
#### **Fund Details**

Description	
SFIN Number	ULIF02510/07/06LIQUIDFUND116
Launch Date	10-Jul-06
Face Value	10
Risk Profile	Low
Benchmark	CRISIL Liquid Fund Index
Fund Manager Name	Durgadutt Dhar
Number of funds managed by fund manager:	
Equity	-
Debt	28
Hybrid	25
NAV as on 31-March-18	25.1190
AUM (Rs. Cr)	226.32
Equity	-
Debt	99.89%
Net current asset	0.11%

#### **Quantitative Indicators**

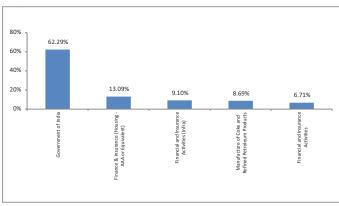
Modified Duration 0.32	0.32
------------------------	------

# Asset Class Rating Profile



<sup>\*</sup>Others includes Equity, CBLO, Net receivable/payable and FD

## **Top 10 Sectors**



Note: 'Financial & insurance activities' sector includes exposure to 'Fixed Deposits' & 'Certificate of Deposits'.

#### **Performance**

Period	1 Month	6 Months	1 Year	2 Years	3 Years	Inception
Fund	0.46%	2.64%	5.35%	6.25%	6.82%	8.17%
Benchmark	0.72%	3.43%	6.84%	6.98%	7.33%	7.49%

# **Liquid Pension Fund**

## **Fund Objective**

To have a fund that protects invested capital through investments in liquid money market and short-term instruments.

## **Portfolio Allocation**

	Stated (%)	Actual (%)
FD & Money market instruments*	0 - 100	101.07
Net Current Assets*		-1.07
Total		100.00

<sup>\*</sup>Net current asset represents net of receivables and payables for investments held. \*Including Fixed Deposits

#### **Portfolio**

Company/Issuer	Rating	Exposure (%)
Money Market, Deposits & Other		100.00%
Total		100.00%

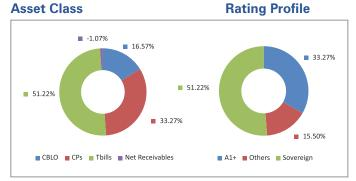
#### **Fund Details**

Description	
SFIN Number	ULIF04124/07/06LIQPENFUND116
Launch Date	24-Jul-06
Face Value	10
Risk Profile	Low
Benchmark	CRISIL Liquid Fund Index
Fund Manager Name	Durgadutt Dhar
Number of funds managed by fund manager:	
Equity	-
Debt	28
Hybrid	25
NAV as on 31-March-18	25.1209
AUM (Rs. Cr)	7.72
Equity	-
Debt	101.07%
Net current asset	-1.07%

## **Quantitative Indicators**

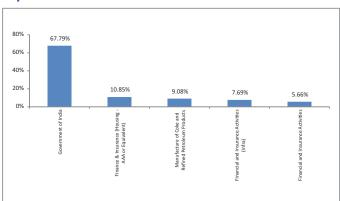
Modified Duration	0.24
Modified Duration	0.24

# **Rating Profile**



<sup>\*</sup>Others includes Equity, CBLO, Net receivable/payable and FD

# **Top 10 Sectors**



Note: 'Financial & insurance activities' sector includes exposure to 'Fixed Deposits' & 'Certificate of Deposits'.

#### **Performance**

Period	1 Month	6 Months	1 Year	2 Years	3 Years	Inception
Fund	0.45%	2.60%	5.27%	6.12%	6.69%	8.20%
Benchmark	0.72%	3.43%	6.84%	6.98%	7.33%	7.49%

# **Cash Fund**

# **Fund Objective**

To have a fund that protects invested capital through investments in liquid money market and short-term instruments.

## **Portfolio Allocation**

	Stated (%)	Actual (%)
Money market instruments and short term debt*	0 - 100	100.03
Net Current Assets*		-0.03
Total		100.00

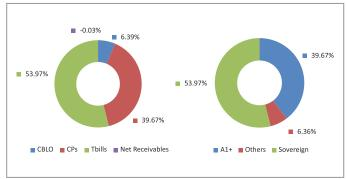
<sup>\*</sup>Net current asset represents net of receivables and payables for investments held.
\* Including Fixed Deposits

#### **Portfolio**

Company/Issuer	Rating	Exposure (%)
Money Market, Deposits & Other		100.00%
Total		100.00%

#### **Asset Class**

# **Rating Profile**



<sup>\*</sup>Others includes Equity, CBLO, Net receivable/payable and FD

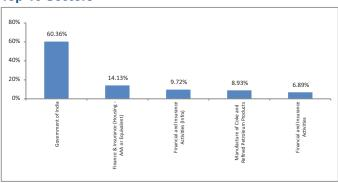
#### **Fund Details**

Description	
SFIN Number	ULIF00215/01/04CASHFUNDLI116
Launch Date	15-Jan-04
Face Value	10
Risk Profile	Low
Benchmark	CRISIL Liquid Fund Index
Fund Manager Name	Durgadutt Dhar
Number of funds managed by fund manager:	
Equity	-
Debt	28
Hybrid	25
NAV as on 31-March-18	22.8422
AUM (Rs. Cr)	36.62
Equity	-
Debt	100.03%
Net current asset	-0.03%

#### **Quantitative Indicators**

Modified Duration 0.26	
------------------------	--

# **Top 10 Sectors**



Note : 'Financial & insurance activities' sector includes exposure to 'Fixed Deposits' & 'Certificate of Deposits'.

#### **Performance**

Period	1 Month	6 Months	1 Year	2 Years	3 Years	Inception
Fund	0.33%	1.84%	3.73%	4.46%	5.07%	5.98%
Benchmark	0.72%	3.43%	6.84%	6.98%	7.33%	6.99%

# **Cash Plus Fund**

## **Fund Objective**

To have a fund that protects invested capital through investments in liquid money market and short-term instruments.

## **Portfolio Allocation**

	Stated (%)	Actual (%)
Money market instruments and short term debt*	0 - 100	100.00
Net Current Assets*		-
Total		100.00

<sup>\*</sup>Net current asset represents net of receivables and payables for investments held.
\* Including Fixed Deposits

#### **Portfolio**

Company/Issuer	Rating	Exposure (%)
Money Market, Deposits & Other		100.00%
Total		100.00%

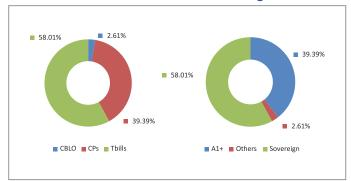
#### **Fund Details**

Description	
SFIN Number	ULIF01023/07/04CASHPLUSFU116
Launch Date	23-Jul-04
Face Value	10
Risk Profile	Low
Benchmark	CRISIL Liquid Fund Index
Fund Manager Name	Durgadutt Dhar
Number of funds managed by fund manager:	
Equity	-
Debt	28
Hybrid	25
NAV as on 31-March-18	28.6252
AUM (Rs. Cr)	54.41
Equity	-
Debt	100.00%
Net current asset	-

#### **Quantitative Indicators**

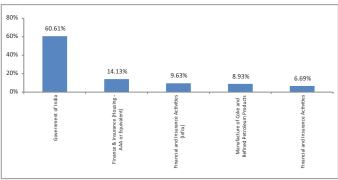
Modified Duration	0.32

#### **Asset Class Rating Profile**



<sup>\*</sup>Others includes Equity, CBLO, Net receivable/payable and FD

## **Top 10 Sectors**



Note: 'Financial & insurance activities' sector includes exposure to 'Fixed Deposits' & 'Certificate of Deposits'.

#### **Performance**

Period	1 Month	6 Months	1 Year	2 Years	3 Years	Inception
Fund	0.49%	2.78%	5.69%	6.57%	7.15%	7.98%
Benchmark	0.72%	3.43%	6.84%	6.98%	7.33%	7.11%

# **Cash Plus Pension Fund**

## **Fund Objective**

To have a fund that protects invested capital through investments in liquid money market and short-term instruments.

## **Portfolio Allocation**

	Stated (%)	Actual (%)
Money market instruments and short term debt*	0 - 100	104.80
Net Current Assets*		-4.80
Total		100.00

<sup>\*</sup>Net current asset represents net of receivables and payables for investments held.
\* Including Fixed Deposits

## **Portfolio**

Company/Issuer	Rating	Exposure (%)
Money Market, Deposits & Other		100.00%
Total		100.00%

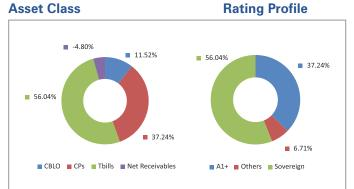
#### **Fund Details**

Description	
SFIN Number	ULIF01618/11/04CASHPLUPEN116
Launch Date	18-Nov-04
Face Value	10
Risk Profile	Low
Benchmark	CRISIL Liquid Fund Index
Fund Manager Name	Durgadutt Dhar
Number of funds managed by fund manager:	
Equity	-
Debt	28
Hybrid	25
NAV as on 31-March-18	28.7550
AUM (Rs. Cr)	2.34
Equity	-
Debt	104.80%
Net current asset	-4.80%

#### **Quantitative Indicators**

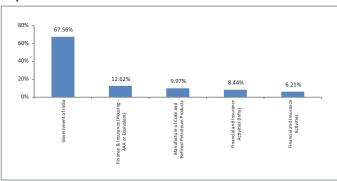
Modified Duration	0.25

#### **Asset Class**



#### \*Others includes Equity, CBLO, Net receivable/payable and FD

#### **Top 10 Sectors**



Note: 'Financial & insurance activities' sector includes exposure to 'Fixed Deposits' & 'Certificate of Deposits'.

# **Performance**

Period	1 Month	6 Months	1 Year	2 Years	3 Years	Inception
Fund	0.48%	2.78%	5.60%	6.49%	7.03%	8.22%
Benchmark	0.72%	3.43%	6.84%	6.98%	7.33%	7.20%

# Max Gain Fund I

## **Fund Objective**

To provide a participation in the upside of the equity market while ensuring highest unit price recorded during the policy term at maturity. The Investment strategy will include dynamic asset allocation between equities, debt and cash. It will also ensure that the gains of the fund are locked-in during the term to achieve the payment of highest unit price recorded during the policy term at maturity.

#### **Portfolio Allocation**

	Stated (%)	Actual (%)
Equity & Equity Derivatives	0 - 100	-
Debt and Debt Derivatives	0 - 100	88.16
Money market instruments, liquid Mutual Funds	0 - 100	4.13
Net Current Assets*		7.71
Total		100.00

<sup>&</sup>quot;Net current asset represents net of receivables and payables for investments held.

#### **Portfolio**

Ottiono		
Company/Issuer	Sector/Rating	Exposure (%)
Corporate Bond		47.01%
8.35% HDFC Ltd (MD 13/05/2026) (Put Date 13/11/2017)	AAA	3.72%
7.63% PNB Housing Finance Ltd NCD (MD 14/07/2020)	AAA	3.67%
7.45% RECL Ltd NCD (MD 30/11/2022)	AAA	3.61%
8.75% Indiabulls Housing Finance LTD NCD (MD 26/09/2021)	AAA	2.74%
9.29% PFC (MD 21/08/2022) Put/Call 21/08/2020	AAA	2.53%
8.61% Sundaram Finance Ltd. (MD 12/04/2019)	AAA	1.96%
8.35% Petronet LNG NCD (14/06/2018)	AA+	1.94%
8.70% Power Finance Corporation Ltd NCD (MD 15/01/2020)	AAA	1.83%
8.50% IRFC Ltd (MD 22/06/2020)	AAA	1.68%
7.83% LIC Housing Finance Ltd NCD (MD 25/09/2026) (Put Date 26/11/2020)	AAA	1.55%
Others		21.79%
Sovereign		33.41%
8.12% GOI (MD 10/12/2020)	SOV	10.75%
8.89% Maharastra SDL (MD 05/10/2021)	sov	5.75%
8.78% Gujarat SDL (MD 21/12/2021)	sov	3.81%
8.39% Rajasthan UDAY SDL (MD 15/03/2020)	SOV	3.68%
9.51% Maharashtra SDL (MD 11/09/2023)	SOV	3.31%
8.08% GOI (MD 02/08/2022)	SOV	3.01%
7.80% GOI (MD 11/04/2021)	SOV	0.74%
8.27% Rajasthan SPL SDL (MD 23/06/2023)	SOV	0.73%
8.69% Tamilnadu SDL (MD 24/02/2026)	SOV	0.48%
8.26% MAHARASHTRA SDL (MD 12/08/2025)	SOV	0.46%
Others		0.68%
Money Market, Deposits & Other		19.58%
Total		100.00%

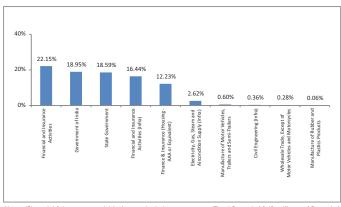
#### **Fund Details**

Description		
SFIN Number	ULIF05017/12/09N	1AXGAINF01116
Launch Date	15-Dec-09	
Face Value	10	
Risk Profile	High	
Benchmark	-	
Fund Manager Name	Reshma Banda, Durgadutt Dhar	
Number of funds managed by fund manager:	Reshma Banda	Durgadutt Dhar
Equity	28	-
Debt	-	28
Hybrid	25	25
NAV as on 31-March-18	18.4683	
AUM (Rs. Cr)	682.87	
Equity	-	
Debt	92.29%	
Net current asset	7.71%	

#### **Quantitative Indicators**

Modified Duration 2.39	Modified Duration	2.39
------------------------	-------------------	------

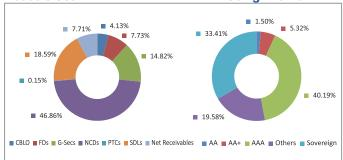
# **Top 10 Sectors**



Note : 'Financial & insurance activities' sector includes exposure to 'Fixed Deposits' & 'Certificate of Deposits'.

# **Asset Class**

# **Rating Profile**



<sup>\*</sup>Others includes Equity, CBLO, Net receivable/payable and FD

Period	1 Month	6 Months	1 Year	2 Years	3 Years	Inception
Fund	1.01%	1.37%	4.06%	6.78%	3.48%	7.68%
Benchmark	-	-	-	-	-	-

March 2018

# Max Gain Fund II

# **Fund Objective**

To provide a participation in the upside of the equity market while guaranteeing the highest unit price recorded during the policy term at maturity. The Investment strategy consists of dynamic asset allocation between equities, debt and cash. It ensures that the gains of the fund are locked-in so as to guarantee the highest unit price recorded during the policy term at maturity.

#### **Portfolio Allocation**

	Stated (%)	Actual (%)
Equity & Equity Derivatives*	0 - 100	24.93
Debt & Debt Derivatives*	0 - 100	59.50
Mutual Funds and Money market instruments	0 - 100	8.34
Net Current Assets*		7.23
Total		100.00

<sup>\*</sup>Net current asset represents net of receivables and payables for investments held. \*as and when allowed by IRDA

#### **Portfolio**

Company/Issuer	Sector/Rating	Exposure (%)
Equity		24.93%
Hindalco Industries Limited	Manufacture of Basic Metals	2.45%
HDFC Bank Limited	Financial and Insurance Activities	2.34%
Reliance Industries Limited	Manufacture of Coke and Refined Petroleum Products	2.21%
Housing Development Finance Corporation Limited	Financial and Insurance Activities	1.97%
Infosys Limited	Computer Programming, Consultancy and Related Activities	1.74%
ITC Limited	Manufacture of Tobacco Products	1.59%
Larsen & Toubro Limited	Civil Engineering (Infra)	1.21%
Tata Consultancy Services Limited	Computer Programming, Consultancy and Related Activities	0.92%
Maruti Suzuki India Limited	Manufacture of Motor Vehicles, Trailers and Semi-Trailers	0.88%
Hindustan Unilever Limited	Manufacture of Chemicals and Chemical Products	0.71%
Others		8.91%
Corporate Bond		34.14%
8.28% POWER FINANCE CORPORATION LTD NCD (MD 04/09/2018)	AAA	6.53%
8.60% LIC Housing Finance Ltd NCD Option I (MD 26/02/2021)	AAA	4.57%
8.57% India Bulls Housing Finance Ltd (MD 30/03/2022)	AAA	3.85%
7.83% LIC Housing Finance Ltd NCD (MD 25/09/2026) (Put Date 26/11/2020)	AAA	3.36%
9.95 % Food Corporation of India (MD 07/03/2022)	AAA	2.89%
8.75% Indiabulls Housing Finance LTD NCD (MD 26/09/2021)	AAA	2.71%
7.60% NHAI Taxable Bond Series - V - (MD 18/03/2022)	AAA	2.61%
9.18% Tata Sons Ltd (MD 23/11/2020)	AAA	1.07%
7.27% NHAI Taxable Bonds 17-18 Trache-1 (MD 06/06/2022)	AAA	0.86%
9.38% EXIM Bank Ltd. (MD 29/09/2021)	AAA	0.67%
Others		5.01%
Sovereign		19.04%
7.68% GOI (MD 15/12/2023)	SOV	9.56%
8.12% GOI (MD 10/12/2020)	SOV	4.81%
8.29% Rajasthan SPL SDL (MD 23/06/2024)	SOV	2.79%
7.80% GOI (MD 11/04/2021)	SOV	0.82%
8.89% Maharastra SDL (MD 05/10/2021)	SOV	0.56%
6.84% GOI (MD 19/12/2022)	SOV	0.47%
8.27% Rajasthan SPL SDL (MD 23/06/2023)	SOV	0.03%
Money Market, Deposits & Other		21.89%
Total		100.00%

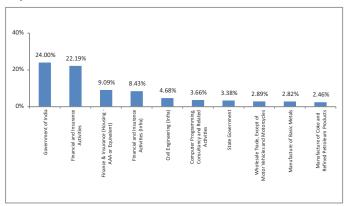
#### **Fund Details**

Description		
SFIN Number	ULIF05814/09/10MAXGAINF02116	
Launch Date	14-Sep-10	
Face Value	10	
Risk Profile	High	
Benchmark	-	
Fund Manager Name	Reshma Banda, D	urgadutt Dhar
Number of funds managed by fund manager:	Reshma Banda	Durgadutt Dhar
Equity	28	-
Debt	-	28
Hybrid	25	25
NAV as on 31-March-18	17.8425	
AUM (Rs. Cr)	125.77	
Equity	24.93%	
Debt	67.84%	
Net current asset	7.23%	

#### **Quantitative Indicators**

Modified Duration	2.41
Modified Duration	2.41

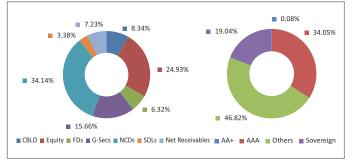
# **Top 10 Sectors**



Note: 'Financial & insurance activities' sector includes exposure to 'Fixed Deposits' & 'Certificate of Deposits'.

#### **Asset Class**

# **Rating Profile**



<sup>\*</sup>Others includes Equity, CBLO, Net receivable/payable and FD

Period	1 Month	6 Months	1 Year	2 Years	3 Years	Inception
Fund	-0.32%	3.55%	8.93%	10.20%	5.50%	7.97%
Benchmark	-	-	-	-	-	-

# Shield Plus Fund I

# **Fund Objective**

To provide capital appreciation, subject to minimum guaranteed unit price at Maturity. The fund strategy would be to achieve potential upside by investing adequately in debt securities, equities, mutual funds and highly rated debentures. The Unit Price at maturity (in 10 years time) is guaranteed to be a minimum of 170% of unit price as on the date of allocation of units under a policy.

#### **Portfolio Allocation**

	Stated (%)	Actual (%)
Debt securities *	50 - 100	73.87
Debentures	0 - 50	28.03
Mutual Funds, Equities and Money market instruments	0 - 50	4.48
Net Current Assets*		21.65
Total		100.00

<sup>\*</sup>Net current asset represents net of receivables and payables for investments held.
\*Including State Development Loan

#### **Portfolio**

Company/Issuer	Sector/Rating	Exposure (%)
Equity		3.52%
Housing Development Finance		
Corporation Limited	Financial and Insurance Activities	0.97%
ITC Limited	Manufacture of Tobacco Products	0.87%
Infosys Limited	Computer Programming, Consultancy and Related Activities	0.85%
Castrol India Limited	Manufacture of Coke and Refined Petroleum Products	0.50%
ldea Cellular Limited	Telecommunications (Infra)	0.33%
Corporate Bond		38.78%
NOVO X Trust - Locomotive Series R (MD 15/10/2019)	AAA	7.07%
8.55% IRFC (MD 03/02/2020)	AAA	6.66%
8.88% LIC Housing Finance Ltd (MD 13/10/2020)	AAA	5.92%
9.64% Power Grid Corporation Ltd. F ( MD 31/05/2020)	AAA	4.25%
8.45% HDFC Ltd NCD (MD 25/02/2025)	AAA	3.17%
8.95% HDFC Ltd (MD 19/10/2020)	AAA	3.04%
NOVO X Trust - Locomotive Series S (MD 15/04/2020)	AAA	2.85%
8.60% Tata Sons Ltd NCD (MD 22/01/2020)	AAA	2.06%
9.18% Tata Sons Ltd (MD 23/11/2020)	AAA	1.05%
9.95 % Food Corporation of India (MD 07/03/2022)	AAA	0.83%
Others		1.89%
Sovereign		13.34%
6.84% GOI (MD 19/12/2022)	SOV	6.75%
7.80% GOI (MD 11/04/2021)	SOV	4.03%
8.89% Maharastra SDL (MD 05/10/2021)	SOV	2.54%
8.12% GOI (MD 10/12/2020)	SOV	0.03%
Money Market, Deposits & Other		44.36%
Total		100.00%

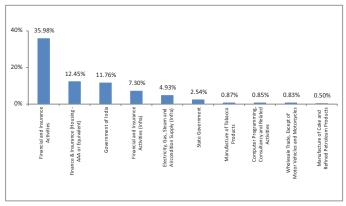
#### **Fund Details**

Description		
SFIN Number	ULIF05313/01/10SHIELDPL01116	
Launch Date	12-Jan-10	
Face Value	10	
Risk Profile	High	
Benchmark	-	
Fund Manager Name	Reshma Banda, Durgadutt Dhar	
Number of funds managed by fund manager:	Reshma Banda	Durgadutt Dhar
Equity	28	-
Debt	-	28
Hybrid	25	25
NAV as on 31-March-18	19.0583	
AUM (Rs. Cr)	128.67	
Equity	3.52%	
Debt	74.82%	
Net current asset	21.65%	

#### **Quantitative Indicators**

Modified Duration 2.2	26
-----------------------	----

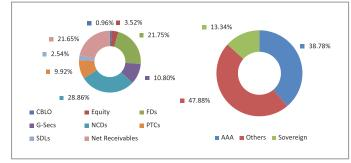
# **Top 10 Sectors**



Note: 'Financial & insurance activities' sector includes exposure to 'Fixed Deposits' & 'Certificate of Deposits'.

#### **Asset Class**

#### **Rating Profile**



<sup>\*</sup>Others includes Equity, CBLO, Net receivable/payable and FD

#### **Performance**

Period	1 Month	6 Months	1 Year	2 Years	3 Years	Inception
Fund	0.72%	2.45%	5.74%	8.28%	7.79%	8.16%
Benchmark	-	-	-	-	-	-

# Shield Plus Fund II

#### **Fund Objective**

To provide capital appreciation, subject to minimum guaranteed unit price at Maturity. The fund strategy would be to achieve potential upside by investing adequately in debt securities, equities, mutual funds and highly rated debentures. The Unit Price at maturity (in 10 years time) is guaranteed to be a minimum of 170% of unit price as on the date of allocation of units under a policy.

#### **Portfolio Allocation**

	Stated (%)	Actual (%)
Debt securities	50 - 100	67.50
Debentures	0 - 50	20.54
Mutual Funds, Equities and Money market instruments	0 - 50	3.47
Net Current Assets*		29.03
Total		100.00

<sup>&</sup>quot;Net current asset represents net of receivables and payables for investments held.

#### **Portfolio**

Company/Issuer	Sector/Rating	Exposure (%)
Equity		3.37%
Infosys Limited	Computer Programming, Consultancy and Related Activities	1.77%
ITC Limited	Manufacture of Tobacco Products	0.90%
Castrol India Limited	Manufacture of Coke and Refined Petroleum Products	0.37%
Idea Cellular Limited	Telecommunications (Infra)	0.25%
Housing Development Finance Corporation Limited	Financial and Insurance Activities	0.09%
Corporate Bond		31.91%
NOVO X Trust - Locomotive Series T (MD 15/10/2020)	AAA	9.94%
8.99% Tata Sons Ltd. (MD 07/06/2020)	AAA	5.47%
8.5935% IDFC Bank Ltd (Compounded Annually) (MD 21/10/2021)	AAA	5.23%
8.98% HDFC Ltd (MD 26/11/2020)	AAA	2.75%
8.68% LIC Housing Finance Ltd (MD 30/03/2020)	AAA	2.72%
8.88% LIC Housing Finance Ltd (MD 13/10/2020)	AAA	2.46%
8.50% IRFC Ltd (MD 22/06/2020)	AAA	1.91%
9.95 % Food Corporation of India (MD 07/03/2022)	AAA	1.43%
Sovereign		6.83%
6.84% GOI (MD 19/12/2022)	SOV	4.05%
8.89% Maharastra SDL (MD 05/10/2021)	SOV	2.78%
Money Market, Deposits & Other		57.90%
Total		100.00%

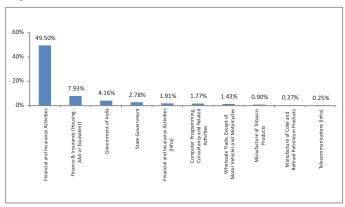
#### **Fund Details**

Description		
SFIN Number	ULIF05610/05/10SHIELDPL02116	
Launch Date	07-May-10	
Face Value	10	
Risk Profile	Medium	
Benchmark	-	
Fund Manager Name	Reshma Banda, Durgadutt Dhar	
Number of funds managed by fund manager:	Reshma Banda	Durgadutt Dhar
Equity	28	-
Debt	-	28
Hybrid	25	25
NAV as on 31-March-18	19.1950	
AUM (Rs. Cr)	37.56	
Equity	3.37%	
Debt	67.61%	
Net current asset	29.03%	

#### **Quantitative Indicators**

Modified Duration	2.46

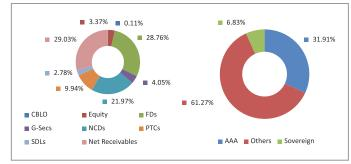
#### **Top 10 Sectors**



Note : 'Financial & insurance activities' sector includes exposure to 'Fixed Deposits' & 'Certificate of Deposits'.

# **Asset Class**

# Rating Profile



<sup>\*</sup>Others includes Equity, CBLO, Net receivable/payable and FD

Period	1 Month	6 Months	1 Year	2 Years	3 Years	Inception
Fund	0.65%	2.80%	6.27%	8.45%	7.81%	8.60%
Benchmark	-	-	-	-	-	-

March 2018

# **Shield Plus Fund III**

#### **Fund Objective**

To provide capital appreciation, subject to minimum guaranteed unit price at Maturity. The fund strategy would be to achieve potential upside by investing adequately in debt securities, equities, mutual funds and highly rated debentures. The Unit Price at maturity (in 10 years time) is guaranteed to be a minimum of 170% of unit price as on the date of allocation of units under a policy.

#### **Portfolio Allocation**

	Stated (%)	Actual (%)
Debt securities	50 - 100	85.38
Mutual Funds, Equities and Money market instruments	0 - 50	5.49
Net Current Assets*		9.14
Total		100.00

<sup>&</sup>quot;Net current asset represents net of receivables and payables for investments held.

#### **Portfolio**

Company/Issuer	Sector/Rating	Exposure (%)
Equity		3.59%
Infosys Limited	Computer Programming, Consultancy and Related Activities	1.04%
Housing Development Finance Corporation Limited	Financial and Insurance Activities	0.99%
ITC Limited	Manufacture of Tobacco Products	0.89%
Idea Cellular Limited	Telecommunications (Infra)	0.42%
Castrol India Limited	Manufacture of Coke and Refined Petroleum Products	0.26%
Corporate Bond		58.49%
7.27% NHAI Taxable Bonds 17-18 Trache-1 (MD 06/06/2022)	AAA	8.14%
9.95 % Food Corporation of India (MD 07/03/2022)	AAA	8.14%
8.5935% IDFC Bank Ltd (Compounded Annually) (MD 21/10/2021)	AAA	6.72%
9.40% HDFC Ltd. (MD 13/04/2021)	AAA	5.65%
9.57% IRFC Ltd (MD 31/05/2021)	AAA	5.57%
8.68% LIC Housing Finance Ltd (MD 30/03/2020)	AAA	4.66%
8.84% Power Grid Corporation Ltd. (MD 21/10/2020)	AAA	2.84%
8.72% IDFC Bank Ltd (MD 29/09/2020)	AAA	2.83%
7.20% HDFC Ltd NCD (MD 01/09/2020)	AAA	2.74%
8.44% RECL NCD (MD 04/12/2021)	AAA	2.42%
Others		8.77%
Sovereign		22.36%
8.89% Maharastra SDL (MD 05/10/2021)	SOV	10.09%
7.68% GOI (MD 15/12/2023)	SOV	8.01%
8.66% Maharastra SDL (MD 25/01/2022)	SOV	2.86%
6.84% GOI (MD 19/12/2022)	SOV	1.03%
7.80% GOI (MD 11/04/2021)	SOV	0.37%
Money Market, Deposits & Other		15.56%
Total		100.00%

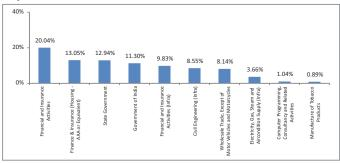
#### **Fund Details**

Description			
SFIN Number	ULIF05711/08/10SHIELDPL03116		
Launch Date	09-Aug-10		
Face Value	10		
Risk Profile	Medium		
Benchmark	-		
Fund Manager Name	Reshma Banda, D	urgadutt Dhar	
Number of funds managed by fund manager:	Reshma Banda	Durgadutt Dhar	
Equity	28	-	
Debt	-	28	
Hybrid	25	25	
NAV as on 31-March-18	18.4706		
AUM (Rs. Cr)	72.33		
Equity	3.59%		
Debt	87.27%		
Net current asset	9.14%		

#### **Quantitative Indicators**

Modified Duration	2.82
Wodified Duration	2.02

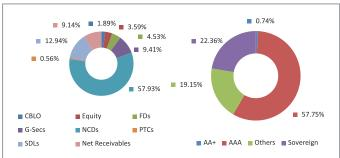
#### **Top 10 Sectors**



 $Note: \textit{'Financial \& insurance activities' sector includes exposure to '\textit{Fixed Deposits'} \& '\textit{Certificate of Deposits'}. \\$ 

# **Asset Class**

# **Rating Profile**



<sup>\*</sup>Others includes Equity, CBLO, Net receivable/payable and FD

Period	1 Month	6 Months	1 Year	2 Years	3 Years	Inception
Fund	0.98%	1.45%	4.73%	7.87%	7.48%	8.36%
Benchmark	-	-	-	-	-	-

# **Growth Plus Fund I**

#### **Fund Objective**

To protect the capital as well as achieve capital appreciation over the term of 10 years. The above objective does not intend to offer any explicit investment guarantee to the policyholder. The fund strategy would be to invest in highly-rated secured debentures, corporate bonds, exchange traded funds, equities and money market instruments.

# **Portfolio Allocation**

	Stated (%)	Actual (%)
Debentures, Corporate Bonds, Exchange Traded Funds and Equities*	80 - 100	81.26
Mutual Funds and Money Market Instruments	0 - 20	1.82
Net Current Assets*		16.93
Total		100.00

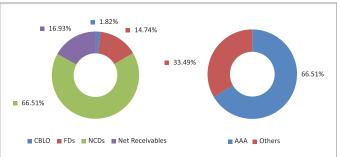
<sup>\*</sup>Net current asset represents net of receivables and payables for investments held.
\* Including Fixed Deposits

#### **Portfolio**

Company/Issuer	Rating	Exposure (%)
Corporate Bond		66.51%
8.50% IRFC Ltd (MD 22/06/2020)	AAA	9.29%
10.63 IOT NCD Series IV-STRIP-6 (MD 20/09/2028)	AAA	8.92%
8.95% Power Finance Corporation (MD 30/03/2020)	AAA	7.99%
8.97% Tata Sons Ltd. (MD 15/07/2020)	AAA	7.35%
8.44% RECL NCD (MD 04/12/2021)	AAA	6.67%
7.60% NHAI Taxable Bond Series - V - (MD 18/03/2022)	AAA	6.45%
9.39% LICHFL NCD (MD 23/08/2024)(Put Date 26/08/2015)	AAA	5.53%
8.95% HDFC Ltd (MD 19/10/2020)	AAA	5.35%
8.84% Power Grid Corporation Ltd. (MD 21/10/2020)	AAA	5.00%
9.64% Power Grid Corporation Ltd. G ( MD 31/05/2021)	AAA	3.43%
Others		0.53%
Money Market, Deposits & Other		33.49%
Total		100.00%

#### **Asset Class**





<sup>\*</sup>Others includes Equity, CBLO, Net receivable/payable and FD

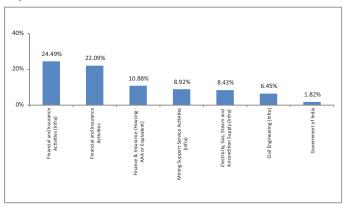
#### **Fund Details**

Description		
SFIN Number	ULIF05414/01/100	GROWPLUS01116
Launch Date	12-Jan-10	
Face Value	10	
Risk Profile	High	
Benchmark	-	
Fund Manager Name	Reshma Banda, D	urgadutt Dhar
Number of funds managed by fund manager:	Reshma Banda	Durgadutt Dhar
Equity	28	-
Debt	-	28
Hybrid	25	25
NAV as on 31-March-18	17.8436	
AUM (Rs. Cr)	7.70	
Equity	-	
Debt	83.07%	
Net current asset	16.93%	

# **Quantitative Indicators**

Modified Duration	2.66

# **Top 10 Sectors**



Note: 'Financial & insurance activities' sector includes exposure to 'Fixed Deposits' & 'Certificate of Deposits'.

#### **Performance**

Period	1 Month	6 Months	1 Year	2 Years	3 Years	Inception
Fund	1.22%	1.91%	5.51%	6.98%	7.13%	7.30%
Benchmark	-	-	-	-	-	-

March 2018

# **Growth Plus Fund II**

#### **Fund Objective**

To protect the capital as well as achieve capital appreciation over the term of 10 years. The above objective does not intend to offer any explicit investment guarantee to the policyholder. The fund strategy would be to invest in highly-rated secured debentures, corporate bonds, exchange traded funds, equities and money market instruments.

# **Portfolio Allocation**

	Stated (%)	Actual (%)
Debentures, Corporate Bonds, and Exchange Traded Funds and Equities	80 - 100	96.43
Mutual Funds and Money market instruments*	0 - 20	3.17
Net Current Assets*		0.40
Total		100.00

<sup>\*</sup>Net current asset represents net of receivables and payables for investments held. \*Including Fixed Deposits

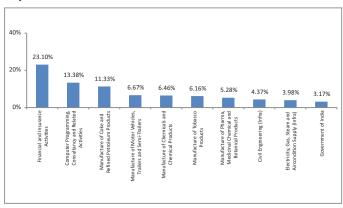
#### **Portfolio**

Company/Issuer	Sector/Rating	Exposure (%)
Equity		96.43%
Reliance Industries Limited	Manufacture of Coke and Refined Petroleum Products	8.63%
HDFC Bank Limited	Financial and Insurance Activities	8.40%
ITC Limited	Manufacture of Tobacco Products	6.16%
Infosys Limited	Computer Programming, Consultancy and Related Activities	5.93%
Housing Development Finance Corporation Limited	Financial and Insurance Activities	4.96%
Larsen & Toubro Limited	Civil Engineering (Infra)	4.37%
Hindustan Unilever Limited	Manufacture of Chemicals and Chemical Products	4.27%
ICICI Bank Limited	Financial and Insurance Activities	4.12%
Maruti Suzuki India Limited	Manufacture of Motor Vehicles, Trailers and Semi-Trailers	3.28%
Tata Consultancy Services Limited	Computer Programming, Consultancy and Related Activities	3.08%
Others		43.24%
Money Market, Deposits & Other	_	3.57%
Total		100.00%

#### **Fund Details**

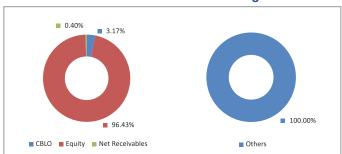
Description			
SFIN Number	ULIF05510/05/10GROWPLUS02116		
Launch Date	07-May-10		
Face Value	10		
Risk Profile	High		
Benchmark	-		
Fund Manager Name	Reshma Banda, Durgadutt Dhar		
Number of funds managed by fund manager:	Reshma Banda	Durgadutt Dhar	
Equity	28	-	
Debt	-	28	
Hybrid	25	25	
NAV as on 31-March-18	17.1196		
AUM (Rs. Cr)	3.78		
Equity	96.43%		
Debt	3.17%		
Net current asset	0.40%		

# **Top 10 Sectors**



Note: 'Financial & insurance activities' sector includes exposure to 'Fixed Deposits' & 'Certificate of Deposits'.

# Asset Class Rating Profile



<sup>\*</sup>Others includes Equity, CBLO, Net receivable/payable and FD

Period	1 Month	6 Months	1 Year	2 Years	3 Years	Inception
Fund	-3.71%	3.27%	8.93%	13.35%	5.48%	7.04%
Benchmark	-	-	-	-	-	-

# **Growth Plus Fund III**

#### **Fund Objective**

To protect the capital as well as achieve capital appreciation over the term of 10 years. The above objective does not intend to offer any explicit investment guarantee to the policyholder. The fund strategy would be to invest in highly-rated secured debentures, corporate bonds, equities and money market instruments.

#### **Portfolio Allocation**

	Stated (%)	Actual (%)
Debt and debt related securities, Debenture, FD and Equities	80 - 100	97.93
Mutual Funds and Money market instruments	0 - 20	1.96
Net Current Assets*		0.11
Total		100.00

<sup>\*</sup>Net current asset represents net of receivables and payables for investments held.
\*Debt related securities will include debentures, corporate bonds, fixed deposits etc.

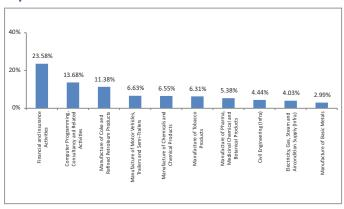
#### **Portfolio**

Company/Issuer	Sector/Rating	Exposure (%)
Equity		97.93%
Reliance Industries Limited	Manufacture of Coke and Refined Petroleum Products	8.67%
HDFC Bank Limited	Financial and Insurance Activities	8.56%
ITC Limited	Manufacture of Tobacco Products	6.31%
Infosys Limited	Computer Programming, Consultancy and Related Activities	6.07%
Housing Development Finance Corporation Limited	Financial and Insurance Activities	5.06%
Larsen & Toubro Limited	Civil Engineering (Infra)	4.44%
Hindustan Unilever Limited	Manufacture of Chemicals and Chemical Products	4.31%
ICICI Bank Limited	Financial and Insurance Activities	4.24%
Maruti Suzuki India Limited	Manufacture of Motor Vehicles, Trailers and Semi-Trailers	3.40%
Tata Consultancy Services Limited	Computer Programming, Consultancy and Related Activities	3.21%
Others		43.65%
Money Market, Deposits & Other		2.07%
Total		100.00%

# **Fund Details**

Description			
SFIN Number	ULIF05926/10/10GROWPLUS03116		
Launch Date	01-Nov-10		
Face Value	10		
Risk Profile	High		
Benchmark	-		
Fund Manager Name	Reshma Banda, Durgadutt Dhar		
Number of funds managed by fund manager:	Reshma Banda	Durgadutt Dhar	
Equity	28	-	
Debt	-	28	
Hybrid	25	25	
NAV as on 31-March-18	27.3082		
AUM (Rs. Cr)	4.09		
Equity	97.93%		
Debt	1.96%		
Net current asset	0.11%		

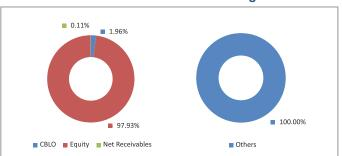
## **Top 10 Sectors**



Note: 'Financial & insurance activities' sector includes exposure to 'Fixed Deposits' & 'Certificate of Deposits'.

# **Asset Class**

# **Rating Profile**



<sup>\*</sup>Others includes Equity, CBLO, Net receivable/payable and FD

#### **Performance**

Period	1 Month	6 Months	1 Year	2 Years	3 Years	Inception
Fund	-3.71%	3.25%	8.68%	13.43%	4.89%	14.51%
Benchmark	-3.61%	3.32%	10.25%	14.32%	6.00%	7.01%

# **Assured Return Fund**

# **Fund Objective**

The investment objective of this fund is to provide capital appreciation by investing in a suitable mix of debt and equities.

#### **Portfolio Allocation**

	Stated (%)	Actual (%)
Equity & Equity Related Instruments	0 - 50	-
Debt & Debt Related Instruments	0 - 100	89.51
Mutual Funds and Money market instruments	0 - 40	0.26
Net Current Assets*		10.22
Total		100.00

<sup>&</sup>quot;Net current asset represents net of receivables and payables for investments held.

#### **Portfolio**

Company/Issuer	Sector/Rating	Exposure (%)
Corporate Bond		38.26%
9.35% RECL NCD (MD 15/06/2022)	AAA	7.40%
NOVO X Trust - Locomotive Series S (MD 15/04/2020)	AAA	5.37%
NOVO X Trust - Locomotive Series Q (MD 15/04/2019)	AAA	4.63%
8.5935% IDFC Bank Ltd (Compounded Annually) (MD 21/10/2021)	AAA	3.63%
7.20% PGC NCD (MD 21/12/2021)	AAA	3.62%
9.67% Tata Sons Ltd (MD 13/09/2022)	AAA	3.37%
9.29% PFC (MD 21/08/2022) Put/Call 21/08/2020	AAA	2.91%
9.64% Power Grid Corporation Ltd. G ( MD 31/05/2021)	AAA	2.32%
9.90% HDFC Ltd (MD 11/11/2021)	AAA	1.69%
9.40% HDFC Ltd. (MD 13/04/2021)	AAA	1.10%
Others		2.21%
Sovereign		42.43%
8.72% Maharashtra SDL (MD 11/01/2022)	SOV	18.16%
8.89% Maharastra SDL (MD 05/10/2021)	SOV	9.15%
8.94% Gujarat SDL (MD 07/03/2022)	SOV	4.58%
8.24% GOI - 15-Feb-2027	SOV	4.42%
7.17% GOI (MD 08/01/2028)	SOV	4.36%
6.84% GOI (MD 19/12/2022)	SOV	1.72%
9.12% Gujarat SDL (23/05/2022)	SOV	0.04%
Money Market, Deposits & Other		19.31%
Total		100.00%

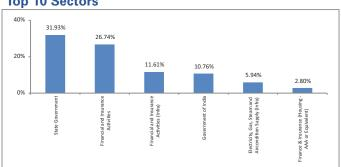
#### **Fund Details**

Description			
SFIN Number	ULIF06127/01/11ASSRDRETRN116		
Launch Date	28-Jan-11		
Face Value	10		
Risk Profile	Medium		
Benchmark	-		
Fund Manager Name	Reshma Banda, Durgadutt Dhar		
Number of funds managed by fund manager:	Reshma Banda	Durgadutt Dhar	
Equity	28	-	
Debt	-	28	
Hybrid	25	25	
NAV as on 31-March-18	17.0623		
AUM (Rs. Cr)	56.94		
Equity	-		
Debt	89.78%		
Net current asset	10.22%		

## **Quantitative Indicators**

Modified Duration	3.26

# **Top 10 Sectors**



Note: 'Financial & insurance activities' sector includes exposure to 'Fixed Deposits' & 'Certificate of Deposits'.

# Asset Class Rating Profile 10.22% 0.26% 8.82% 42.43% 38.26% 10.50% 10.50% 28.27% 10.00% 19.31% CBLO FDS G-Secs NCDs PTCs SDLs Net Receivables AAA Others Sovereign

\*Others includes Equity, CBLO, Net receivable/payable and FD

#### **Performance**

Period	1 Month	6 Months	1 Year	2 Years	3 Years	Inception
Fund	1.28%	1.40%	5.13%	7.07%	7.17%	7.73%
Benchmark	-	-	-	-	-	-

# **Guaranteed Bond Fund**

#### **Fund Objective**

The investment objective of this fund is to provide capital appreciation by investing in a suitable mix of debt and debt related securities.

#### **Portfolio Allocation**

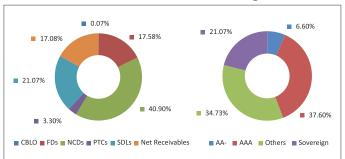
	Stated (%)	Actual (%)
Debt and debt related securities	0 - 100	82.85
Mutual Funds and Money market instruments	0 - 40	0.07
Net Current Assets*		17.08
Total		100.00

<sup>&</sup>quot;Net current asset represents net of receivables and payables for investments held.

#### **Portfolio**

Company/Issuer	Rating	Exposure (%)
Corporate Bond		44.20%
9.85% Talwalkars Better Value Fitness Ltd (MD 06/11/2021)(P/C 06/11/18)	AA-	6.60%
9.90% HDFC Ltd (MD 11/11/2021)	AAA	5.97%
9.36% Power Finance Corporation Ltd. Series A (MD 01/08/2021)	AAA	4.39%
8.5935% IDFC Bank Ltd (Compounded Annually) (MD 21/10/2021)	AAA	3.79%
9.57% IRFC Ltd (MD 31/05/2021)	AAA	3.60%
NOVO X Trust - Locomotive Series U (MD 15/04/2021)	AAA	3.30%
9.64% Power Grid Corporation Ltd. G ( MD 31/05/2021)	AAA	2.82%
9.25% EXIM NCD (MD 12/07/2022)	AAA	2.29%
9.25% Power Grid Corporation Ltd. (MD 26/12/2021)	AAA	2.28%
9.27% IRFC Ltd. Series 76 (MD 10/05/2021)	AAA	2.20%
Others		6.97%
Sovereign		21.07%
8.94% Gujarat SDL (MD 07/03/2022)	SOV	9.54%
8.89% Maharastra SDL (MD 05/10/2021)	SOV	6.54%
8.27% Rajasthan SPL SDL (MD 23/06/2022)	SOV	2.33%
8.72% Maharashtra SDL (MD 11/01/2022)	SOV	2.21%
8.66% Maharastra SDL (MD 25/01/2022)	SOV	0.45%
Money Market, Deposits & Other		34.73%
Total		100.00%

# Asset Class Rating Profile



<sup>\*</sup>Others includes Equity, CBLO, Net receivable/payable and FD

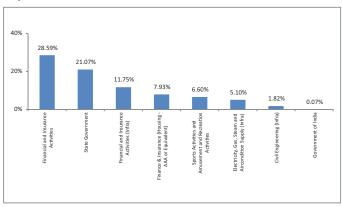
#### **Fund Details**

Description	
SFIN Number	ULIF06322/09/11GTEBONDFND116
Launch Date	05-Dec-11
Face Value	10
Risk Profile	Medium
Benchmark	
Fund Manager Name	Durgadutt Dhar
Number of funds managed by fund manager:	
Equity	
Debt	28
Hybrid	25
NAV as on 31-March-18	16.8478
AUM (Rs. Cr)	229.61
Equity	-
Debt	82.92%
Net current asset	17.08%

## **Quantitative Indicators**

Modified Duration	2.93
-------------------	------

## **Top 10 Sectors**



Note : 'Financial & insurance activities' sector includes exposure to 'Fixed Deposits' & 'Certificate of Deposits'.

Period	1 Month	6 Months	1 Year	2 Years	3 Years	Inception
Fund	1.14%	2.24%	6.41%	7.92%	7.87%	8.60%
Benchmark	-	-	-	-	-	-

Returns less than or equal to 1 year are absolute. Returns greater than 1 year are compounded annualised growth rate (CAGR), Past performance is not indicative of future performance

March 2018

# **Shield Plus Fund- IV**

#### **Fund Objective**

To provide capital appreciation, subject to minimum guaranteed unit price at Maturity. The fund strategy would be to achieve potential upside by investing adequately in debt securities, equities, mutual funds and highly rated debentures. The Unit Price at maturity (in 10 years time) is guaranteed to be a minimum of 170% of unit price as on the date of allocation of units under a policy.

#### **Portfolio Allocation**

	Stated (%)	Actual (%)
Debt and Debt related securities	0 - 100	90.40
Equity & Equity related securities	0 - 50	4.68
Mutual Funds(a), Money market instruments	0 - 100	1.24
Net Current Assets*		3.68
Total		100.00

<sup>\*</sup>Net current asset represents net of receivables and payables for investments held.
\*\*incl. FDs

Company/Issuer	Sector/Rating	Exposure (%)
	3	4.68%
Equity Infosys Limited	Computer Programming, Consultancy	4.00 %
iniosys Limited	and Related Activities	1.96%
Housing Development Finance Corporation Limited	Financial and Insurance Activities	1.19%
ITC Limited	Manufacture of Tobacco Products	0.91%
Castrol India Limited	Manufacture of Coke and Refined Petroleum Products	0.34%
Idea Cellular Limited	Telecommunications (Infra)	0.28%
Corporate Bond		57.30%
9.64% Power Grid Corporation Ltd. G ( MD 31/05/2021)	AAA	9.55%
9.57% IRFC Ltd (MD 31/05/2021)		8.76%
9.95 % Food Corporation of India (MD 07/03/2022)	AAA	7.75%
9.38% EXIM Bank Ltd. (MD 29/09/2021)	AAA	7.62%
9.61% Power Finance Corporation Ltd. Series 75 C (MD 29/06/2021)	AAA	5.46%
9.18% Tata Sons Ltd (MD 23/11/2020)	AAA	5.36%
8.72% IDFC Bank Ltd (MD 29/09/2020)	AAA	4.24%
9.40% HDFC Ltd. (MD 13/04/2021)	AAA	3.25%
8.97% Tata Sons Ltd. (MD 15/07/2020)	AAA	3.19%
8.50% IRFC Ltd (MD 22/06/2020)	AAA	1.06%
Others		1.06%
Sovereign		33.11%
8.66% Maharastra SDL (MD 25/01/2022)	SOV	21.35%
8.89% Maharastra SDL (MD 05/10/2021)	SOV	7.54%
7.80% GOI (MD 11/04/2021)	SOV	4.21%
Money Market, Deposits & Other		4.92%
Total		100.00%

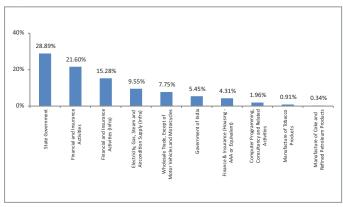
#### **Fund Details**

Description				
SFIN Number	ULIF06220/04/11SHIELDPL04116			
Launch Date	18-Apr-11	18-Apr-11		
Face Value	10			
Risk Profile	Medium			
Benchmark	-			
Fund Manager Name	Reshma Banda, Durgadutt Dhar			
Number of funds managed by fund manager:	Reshma Banda	Durgadutt Dhar		
Equity	28	-		
Debt	-	28		
Hybrid	25	25		
NAV as on 31-March-18	17.5062			
AUM (Rs. Cr)	9.67			
Equity	4.68%			
Debt	91.64%			
Net current asset	3.68%			

#### **Quantitative Indicators**

Modified Duration	2.68

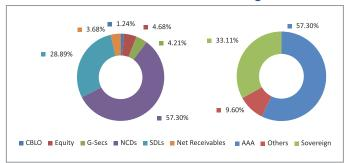
## **Top 10 Sectors**



Note: 'Financial & insurance activities' sector includes exposure to 'Fixed Deposits' & 'Certificate of Deposits'.

#### **Asset Class**

#### **Rating Profile**



<sup>\*</sup>Others includes Equity, CBLO, Net receivable/payable and FD

#### **Performance**

i oriorinanoo						
Period	1 Month	6 Months	1 Year	2 Years	3 Years	Inception
Fund	0.93%	1.66%	5.15%	7.79%	7.19%	8.38%
Benchmark	-	-	-	-	-	-

# **Pension Builder Fund**

## **Fund Objective**

The investment objective of this fund is to provide capital appreciation by investing in a suitable mix of debt and equities.

#### **Portfolio Allocation**

	Stated (%)	Actual (%)
Equity	0 - 50	6.95
Debt, Fixed deposits & Debt Related Instrument	25 - 100	83.40
Mutual Funds and Money market instrument	0 - 40	5.35
Net Current Assets*		4.30
Total		100.00

<sup>&</sup>quot;Net current asset represents net of receivables and payables for investments held.

#### **Portfolio**

Company/Issuer	Rating	Exposure (%)
Equity		6.95%
Zee Entertainment Enterprises Limited	Programming and Broadcasting Activities	1.38%
Britannia Industries Limited	Manufacture of Food Products	0.95%
Larsen & Toubro Limited	Civil Engineering (Infra)	0.88%
Motherson Sumi Systems Limited	Manufacture of Motor Vehicles, Trailers and Semi-Trailers	0.60%
Godrej Consumer Products Limited	Manufacture of Chemicals and Chemical Products	0.52%
Mahindra & Mahindra Limited	Manufacture of Machinery and Equipment N.E.C.	0.50%
HCL Technologies Limited	Computer Programming, Consultancy and Related Activities	0.46%
Power Grid Corporation Of India Limited	Electricity, Gas, Steam and Aircondition Supply (Infra)	0.46%
GlaxoSmithKline Consumer Healthcare Limited	Manufacture of Food Products	0.42%
ITC Limited	Manufacture of Tobacco Products	0.31%
Others		0.45%
Corporate Bond		28.38%
8.10% Shriram Transport Finance Company Ltd NCD (MD 29/05/2020)	AA+	8.12%
8.75% Indiabulls Housing Finance LTD NCD (MD 26/09/2021)	AAA	7.60%
8.75 HDFC Ltd NCD (MD 13/01/2020)	AAA	6.02%
9.10% Dewan Housing Finance Corporation Limited (MD 09/09/2019)	AAA	3.43%
9.10% Dewan Housing Finance Corporation Limited (MD 16/08/2019)	AAA	3.23%
Sovereign		52.73%
7.17% GOI (MD 08/01/2028)	SOV	9.46%
7.68% GOI (MD 15/12/2023)	SOV	9.09%
6.84% GOI (MD 19/12/2022)	SOV	8.52%
8.90% Maharashtra SDL (MD 21/11/2022)	SOV	5.02%
8.28% GOI (MD 21/09/2027)	SOV	4.68%
7.35% GOI ( MD 22/06/2024)	SOV	4.46%
8.89% Maharastra SDL (MD 05/10/2021)	SOV	4.05%
8.85% Maharashtra SDL (MD 18/07/2022)	SOV	2.50%
8.72% Maharashtra SDL (MD 11/01/2022)	SOV	2.48%
8.08% GOI (MD 02/08/2022)	SOV	2.47%
Money Market, Deposits & Other		11.94%
Total		100.00%

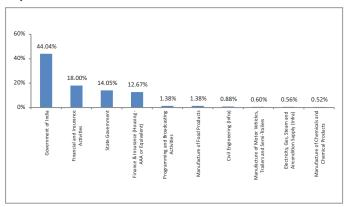
#### **Fund Details**

Description			
SFIN Number	ULIF06908/02/13PENSIONBUI116		
Launch Date	01-Dec-14		
Face Value	10		
Risk Profile	Medium		
Benchmark	-		
Fund Manager Name	Reshma Banda, Durgadutt Dhar		
Number of funds managed by fund manager:	Reshma Banda	Durgadutt Dhar	
Equity	28	-	
Debt	-	28	
Hybrid	25	25	
NAV as on 31-March-18	12.3466		
AUM (Rs. Cr)	208.39		
Equity	6.95%		
Debt	88.75%		
Net current asset	4.30%		

#### **Quantitative Indicators**

Modified Duration	3.43

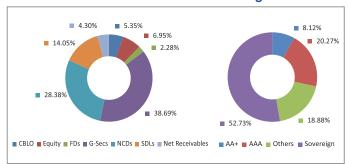
#### **Top 10 Sectors**



Note: 'Financial & insurance activities' sector includes exposure to 'Fixed Deposits' & 'Certificate of Deposits'.

#### **Asset Class**

#### **Rating Profile**



\*Others includes Equity, CBLO, Net receivable/payable and FD

# **Performance**

Period	1 Month	6 Months	1 Year	2 Years	3 Years	Inception
Fund	1.17%	0.65%	3.67%	6.48%	6.62%	6.53%
Benchmark	-	-	-	-	-	-

# **Balanced Equity Fund**

# **Fund Objective**

The investment objective of this fund is to provide capital appreciation by investing in a suitable mix of debt and equities.

#### **Portfolio Allocation**

	Stated (%)	Actual (%)
Equity	10 - 70	18.82
Debt and debt related securities incl. Fixed deposits	0 - 80	75.36
Mutual Funds and Money market instruments	0 - 50	5.94
Net Current Assets*		-0.11
Total		100.00

<sup>&</sup>quot;Net current asset represents net of receivables and payables for investments held."

#### **Portfolio**

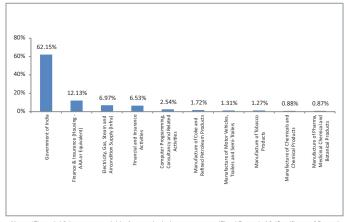
Company/Issuer	Sector/Rating	Exposure (%)
Equity		18.82%
HDFC Bank Limited	Financial and Insurance Activities	1.92%
Reliance Industries Limited	Manufacture of Coke and Refined Petroleum Products	1.52%
ITC Limited	Manufacture of Tobacco Products	1.27%
Housing Development Finance Corporation Limited	Financial and Insurance Activities	1.27%
Infosys Limited	Computer Programming, Consultancy and Related Activities	1.23%
ICICI Bank Limited	Financial and Insurance Activities	0.89%
Larsen & Toubro Limited	Civil Engineering (Infra)	0.86%
Tata Consultancy Services Limited	Computer Programming, Consultancy and Related Activities	0.63%
Maruti Suzuki India Limited	Manufacture of Motor Vehicles, Trailers and Semi-Trailers	0.60%
Hindustan Unilever Limited	Manufacture of Chemicals and Chemical Products	0.59%
Others		8.04%
Corporate Bond		18.40%
9.10% Dewan Housing Finance Corporation Limited (MD 09/09/2019)	AAA	8.29%
8.35% Petronet LNG NCD (14/06/2018)	AA+	6.26%
8.60% LIC Housing Finance Ltd NCD (MD 28/12/2020)	AAA	3.85%
Sovereign		56.21%
6.84% GOI (MD 19/12/2022)	SOV	23.00%
7.35% GOI ( MD 22/06/2024)	SOV	15.55%
7.17% GOI (MD 08/01/2028)	SOV	11.32%
7.68% GOI (MD 15/12/2023)	SOV	6.34%
Money Market, Deposits & Other		6.57%
Total		100.00%

#### **Fund Details**

Description		
SFIN Number	ULIF07413/05/15BALEQTYFND116	
Launch Date	08-Mar-16	
Face Value	10	
Risk Profile	High	
Benchmark	-	
Fund Manager Name	Reshma Banda, D	Ourgadutt Dhar
Number of funds managed by fund manager:	Reshma Banda	Durgadutt Dhar
Equity	28	-
Debt	-	28
Hybrid	25	25
NAV as on 31-March-18	11.6841	
AUM (Rs. Cr)	16.00	
Equity	18.82%	
Debt	81.29%	
Net current asset	-0.11%	

#### **Quantitative Indicators**

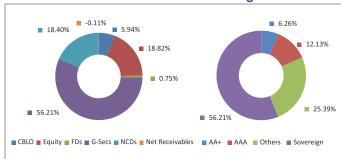
## **Top 10 Sectors**



 $Note: \textit{'Financial \& insurance activities' sector includes exposure to '\textit{Fixed Deposits'} \& '\textit{Certificate of Deposits'}. \\$ 

#### **Asset Class**

#### **Rating Profile**



<sup>\*</sup>Others includes Equity, CBLO, Net receivable/payable and FD

#### Performance

Period	1 Month	6 Months	1 Year	2 Years	3 Years	Inception
Fund	0.27%	0.35%	3.57%	7.69%	-	7.84%
Benchmark	_	_	-	-	-	-

# **Builder Bond Fund**

# **Fund Objective**

The investment objective of this fund is to provide accumulation of income through investment in high quality fixed income securities

#### **Portfolio Allocation**

	Stated (%)	Actual (%)
Debt and debt related securities incl. Fixed deposits	40 - 100	83.11
Money market instruments, Cash, Mutual funds	0 - 60	8.94
Net Current Assets*		7.95
Total		100.00

<sup>&</sup>quot;Net current asset represents net of receivables and payables for investments held.

#### **Portfolio**

Company/Issuer	Rating	Exposure (%)
Corporate Bond		22.28%
8.35% Petronet LNG NCD (14/06/2018)	AA+	7.34%
9.10% Dewan Housing Finance Corporation Limited (MD 16/08/2019)	AAA	7.31%
7.7948% Kotak Mahindra Prime Ltd NCD (MD 16/07/2020)	AAA	7.10%
9.10% Dewan Housing Finance Corporation Limited (MD 09/09/2019)	AAA	0.53%
Sovereign		58.43%
7.17% GOI (MD 08/01/2028)	sov	26.43%
7.35% GOI ( MD 22/06/2024)	sov	16.92%
6.84% GOI (MD 19/12/2022)	sov	12.83%
7.80% GOI (MD 11/04/2021)	sov	2.26%
Money Market, Deposits & Other		19.29%
Total		100.00%

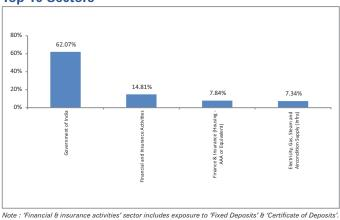
#### **Fund Details**

Description	
SFIN Number	ULIF07313/05/15BLDRBNDFND116
Launch Date	08-Mar-16
Face Value	10
Risk Profile	Medium
Benchmark	-
Fund Manager Name	Durgadutt Dhar
Number of funds managed by fund manager:	
Equity	-
Debt	28
Hybrid	25
NAV as on 31-March-18	11.2791
AUM (Rs. Cr)	38.23
Equity	-
Debt	92.05%
Net current asset	7.95%

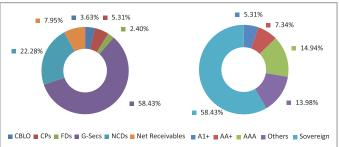
#### **Quantitative Indicators**

Modified Duration	3.78

## **Top 10 Sectors**



#### **Asset Class Rating Profile**



<sup>\*</sup>Others includes Equity, CBLO, Net receivable/payable and FD

#### **Performance**

Period	1 Month	6 Months	1 Year	2 Years	3 Years	Inception
Fund	1.49%	0.60%	3.29%	5.61%	-	6.01%
Benchmark	-	-	-	-	-	-

# **Discontinued Pension Policy Fund**

## **Fund Objective**

To provide minimum guaranteed rate of return on discontinued policies as prescribed by IRDAI

## **Portfolio Allocation**

	Stated (%)	Actual (%)
Money Market instrument	0 - 100	36.94
Gsec	60 - 100	56.21
Net Current Assets*		6.85
Total		100.00

<sup>\*</sup>Net current asset represents net of receivables and payables for investments held.

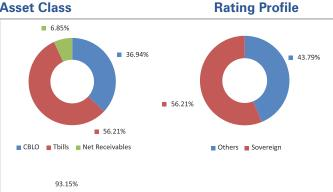
#### **Portfolio**

Company/Issuer	Rating	Exposure (%)
Money Market, Deposits & Other		100.00%
Total		100.00%

#### **Fund Details**

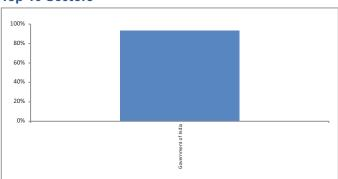
Description			
SFIN Number	ULIF07126/03/13DISCONPENS116		
Launch Date	09-Sep-15		
Face Value	10		
Risk Profile	Low		
Benchmark	-		
Fund Manager Name	Durgadutt Dhar		
Number of funds managed by fund manager:			
Equity	-		
Debt	28		
Hybrid	25		
NAV as on 31-March-18	11.2854		
AUM (Rs. Cr)	46.33		
Equity	-		
Debt	93.15%		
Net current asset	6.85%		

#### **Asset Class**



#### \*Others includes Equity, CBLO, Net receivable/payable and FD

# **Top 10 Sectors**



Note: 'Financial & insurance activities' sector includes exposure to 'Fixed Deposits' & 'Certificate of Deposits'.

#### **Performance**

Period	1 Month	6 Months	1 Year	2 Years	3 Years	Inception
Fund	0.46%	2.78%	5.63%	5.79%	4.13%	4.84%
Benchmark	-	-	-	-	-	-

# **Discontinued Life Policy Fund**

## **Fund Objective**

To provide minimum guaranteed rate of return on discontinued policies as prescribed by IRDAI

## **Portfolio Allocation**

	Stated (%)	Actual (%)
Money Market instrument	0 - 100	23.61
Gsec	60 - 100	80.65
Net Current Assets*		-4.26
Total		100.00

<sup>\*</sup>Net current asset represents net of receivables and payables for investments held.

#### **Portfolio**

Company/Issuer	Rating	Exposure (%)	
Money Market, Deposits & Other		100.00%	
Total		100.00%	

#### **Fund Details**

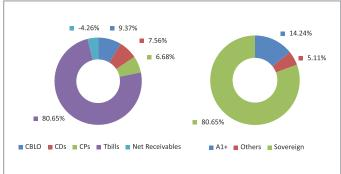
Description			
SFIN Number	ULIF07026/03/13DISCONLIFE116		
Launch Date	28-Jan-15		
Face Value	10		
Risk Profile	Low		
Benchmark	-		
Fund Manager Name	Durgadutt Dhar		
Number of funds managed by fund manager:			
Equity	-		
Debt	28		
Hybrid	25		
NAV as on 31-March-18	11.9580		
AUM (Rs. Cr)	454.43		
Equity	-		
Debt	104.26%		
Net current asset	-4.26%		

#### **Quantitative Indicators**

Modified Duration	0.49

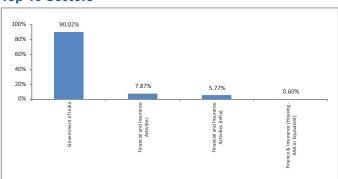
#### **Asset Class**

# Rating Profile



<sup>\*</sup>Others includes Equity, CBLO, Net receivable/payable and FD

## **Top 10 Sectors**



Note: 'Financial & insurance activities' sector includes exposure to 'Fixed Deposits' & 'Certificate of Deposits'.

#### **Performance**

Period	1 Month	6 Months	1 Year	2 Years	3 Years	Inception
Fund	0.48%	2.80%	5.70%	6.07%	5.93%	5.80%
Benchmark	-	-	-	-	-	-